

# 4200/5000 XGA Installation Projectors

VPL-FX30 / VPL-FX35



Y

BrightEra

Long Lasting Optics

www.pro.sony.eu/projectors

# Installation flexibility and trouble-free maintenance with a stylish unobtrusive design

The VPL-FX30 and VPL-FX35 offer amazing installation flexibility and trouble-free maintenance, together with a stylish yet inconspicuous design that blends into any decor. These projectors are equipped with an excellent lens shift function and a standard 1.6x zoom lens, making image adjustment easy. They are also compatible with the optional lenses designed for Sony's VPL-F40 Series, extending the range of installation choices.

The maintenance cycles of the lamp and cleaning filters are synchronised and exceptionally long, which cuts maintenance time and cost. In addition, the VPL-FX30 and VPL-FX35 are designed to deliver a low total cost of ownership and includes eco-friendly features, thanks to its long-lasting lamp and low power consumption.

Packing the most advanced projector technologies into an unobtrusive design, the VPL-FX30 and VPL-FX35 are an excellent choice, delivering a dramatic brightness of 4200 lumens (VPL-FX30) or 5000 lumens (VPL-FX35) and high-quality images with XGA resolution.

#### Features

#### **High Picture Quality**

High Picture Quality and Bright Images By combining a new-generation optical system that uses Sony's BrightEra™ Long Lasting Optics technology\* and a 3LCD projection system, the VPL-FX30 and VPL-FX35 offer high picture quality in XGA (1024 x 768) resolution and a high brightness of 4200 lumens (VPL-FX30) or 5000 lumens (VPL-FX35).

\* BrightEra with Long Lasting Optics is the brand name for a new generation of optical system, which is a more advanced version of Sony's original BrightEra technology. In addition to the adoption of ICD panels that have pixels with large aperture ratios and inorganic alignment layers, BrightEra with Long Lasting Optics technology also uses an inorganic layer for polarisation plates to greatly enhance reliability.

# 

#### **Unobtrusive Design**

The VPL-FX30 and VPL-FX35 showcase a newly designed low profile chassis, so the projector appears to blend into the ceiling on which it is mounted. The connector panel is located on the front of the unit so

its cables cannot be seen by the audience, to further ensure the projector fits elegantly into the installation environment.

ANOS	

#### **High Resolution Lens**

The VPL-FX30 and VPL-FX35 incorporate a high-resolution lens known as the All Range Crisp Focus (ARC-F) lens. Its large diameter and fine pitch ensure crisp pictures.



#### 12-bit 3D Gamma Correction



o\_\_\_\_o o (

The VPL-FX30 and VPL-FX35 incorporate 12-bit 3D Gamma Correction circuitry to perform highly accurate gamma correction, achieving smoother gradations and richer grey-scale.

# 12-bit

#### I/P Conversion and Film Mode



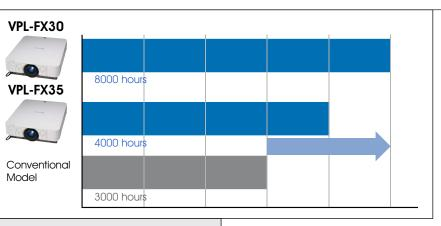
The video signal processing technology that Sony has incorporated in the VPL-FX30 offers I/P conversion and 2-3 pull-down to generate high-quality images with outstanding clarity.

#### Features

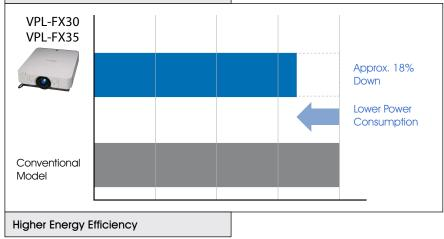
#### Excellent Total Cost of Ownership and ECO-friendly Features Long-lasting Lamp

By incorporating a newly developed high-performance lamp and advanced lamp-control technology, the projectors offer the recommended lamp replacement time of approximately 5,000 hours.\*

\* In Standard mode.



#### Longer Lamp Exchange Time



## Low Power Consumption

Both projectors offer remarkably low power consumption, allowing users to make significant savings on electricity expenses.

#### ECO MODE

Eco Mode optimises combinations of the following functions.

- Lamp mode "High / Standard"
- Saving the consumption of lamp wattage.
- Power Saving mode
   "Lamp Cutoff / Projector
   Standby"
- When set to "On", the projector goes into power saving mode if there is no operation for 10 minutes without any signal input.

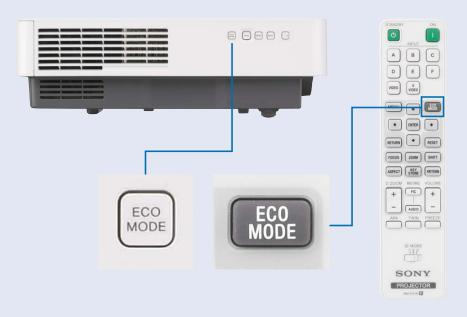
Lamp Cutoff ; The lamp goes off. The lamp lights again when a signal is input or any key is pressed.

Projector Standby ; "Standard / Low" In "Standard", power consumption is 12W and is reduced to 0.3W in "Low"\*.

\*Network function cannot be operated

#### ECO MODE Key

With a single push of the ECO MODE key on either the projector or the supplied Remote Commander<sup>™</sup> unit, the user can select an energy-saving setting in the ECO Mode menu.



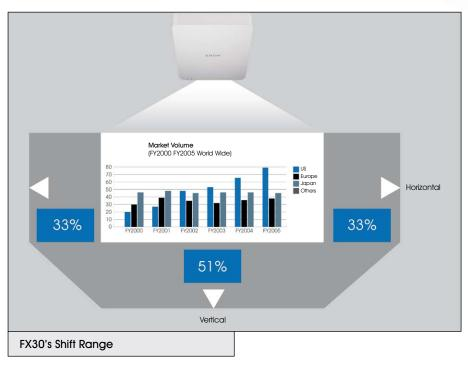
6

# VPL-FX30 / VPL-FX35

#### Installation Advantages

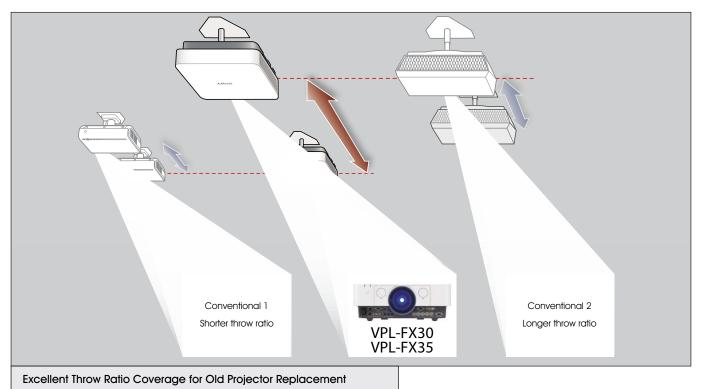
#### Lens Shift Functions

The VPL-FX30 and VPL-FX35 are both equipped with horizontal and vertical lens shift functions for greater installation flexibility. Using this function, the position of the projected image can be moved vertically by up to 51% and horizontally from -33% through to +33%. Images can be easily adjusted to the desired settings during installation.



#### Excellent Throw Ratio Coverage for Old Projector Replacement

The standard 1.6x zoom lens enables installation flexibility when replacing an existing projector with the VPL-FX30 or VPL-FX35 – there's no need to change ceiling mount positions. For applications where more than a standard lens is needed, both models are compatible with the optional VPLL-Z1024PK and VPLL-Z1032PK accessory lenses designed for Sony's current VPL-FX40 Series.



#### Centered Lens Design

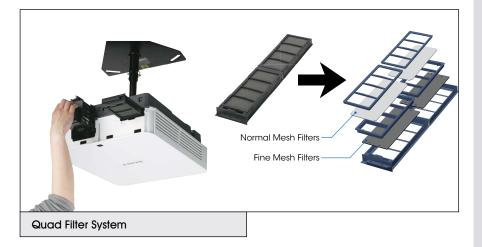
The centered lens provides symmetry for a balanced installation and makes set up very simple.



#### **Trouble-free Maintenance**

#### Easy Lamp and Filter Maintenance

When the air filter must be cleaned, a timely message is clearly displayed on screen. The lamp and the filter are accessible from the same side, so their replacement can be performed without uninstalling the projector. With typical usage, replacement filters have an approximate 15000-hour cleaning cycle. This is achieved by a Quad Filter System enabling both the lamp and the filters to be replaced at the same time, even in tough environments, saving maintenance time and cost. Note: Filters are supplied with replacement lamps for ultimate performance.



#### PrimeSupport

All Sony Professional's business projectors sold into the EU, Norway and Switzerland come supplied with a 3 year PrimeSupport pack. This offers unique services and benefits over and above standard warranty:-

#### 3 Years Cover

Freephone telephone helpdesk support **(00800 7898 7898)** in 5 languages. Collection, repair and return anywhere in EU, Norway and Switzerland

In addition, optional PrimeSupport Plus packs can be purchased which can further enhance the 3 year support to give extra peace of mind:-

- A 2 year extension to give long-term assurance of expert support and technical assistance
- Provision of a loan unit throughout the 3 year of PrimeSupport cover to minimise disruption to business
- Free replacement lamp throughout the 3 year PrimeSupport cover to reduce unexpected running costs

#### **Presentation Functions**

# Freeze Function

Freezes the projected image

Digital Zoom Function Enlarges a section of the image

Picture/Audio Muting Mutes the image/audio

#### **Other Features**

#### **Closed** Captioning

Official teletext broadcasting, developed by the NCI, USA

#### Security Pack

CRESTRO

Security lock (password and mechanical), security bar, panel key lock and security label

#### Network and Control

Controls and monitors projector status

Compatible with various control systems



Test Pattern Key For easy screen adjustment

ID Mode For individual control of multiple projectors

Audio Monitor Function Allows audio to be selected based on input selection

Smart APA Auto pixel alignment

Direct Power On/Off Direct power control using the circuit breaker on the switch board

#### Ziris Manage (optional)

Monitoring and reporting software for all Sony projectors and displays within a network











Projection Lens	VPLL-Z1024PK	VPLL-Z1032PK
Zoom Ratio	Manual (Approx. 1.4 x)	Manual (Approx. 1.6 x)
Focus	Manual	Manual
Screen Size*	40" to 600"	40" to 600"
Maximum External Dimensions	W 97 x H 87 x D 180 mm (W 3 13/16 x H 3 7/16 x D 7 3/32 in)	W 97 x H 87 x D 180 mm (W 3 13/16 x H 3 7/16 x D 7 3/32 in)
Mass	1.1 kg / 2 lb 7 oz	1.1 kg / 2 lb 7 oz
Lens Adapter	Supplied	Supplied

\* Viewable area, measured diagonally.





VPLL-Z1024PK Projector Lens supplied with PK-F30LA1 Projector Lens Adapter Throw Ratio 2.38-3.26



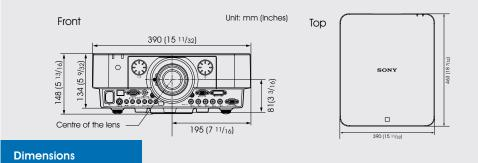


Preset Signal Chart

eset Signal Chart			
omputer Signal			
Resolution	fH [kHz] /	Inpu	ut Connector
Resolution	fV [Hz]	RGB	DVI-D
640 x 350	31.5/70	•	
040 × 000	37.9/85	•	
640 x 400	31.5/70	•	
	37.9/85	•	
	31.5/60	•	•
	35.0/67	•	
640 x 480	37.9/73	•	
_	37.5/75 43.3/85	•	
	35.2/56	•	
-	37.9/60	•	•
800 x 600	48.1/72	•	
000 x 000	46.9/75	•	
-	53.7/85	•	
832 x 624	49.7/75	•	
	48.4/60	•	•
	56.5/70	•	
1024 x 768	60.0/75	•	
F	68.7/85	•	
	64.0/70	•	
1152 × 864	67.5/75	•	
	77.5/85	•	
1152 x 900	61.8/66	•	
1280 x 960	60.0/60	•	•
	75.0/75	•	
L	64.0/60	•	•
1280 x 1024	80.0/75	•	
1400 - 1050	91.1/85	•	
1400 x 1050 1600 x 1200	65.3/60 75.0/60	•	•
1280 x 768	47.8/60	•	•
1280 x 720	45.0/60	•	•
1920 x 1080	67.5/60	•	•
1360 x 768	47.7/60	•	•
1440 x 900	55.9/60	•	•
1680 x 1050	65.3/60	•	•
1280 x 800	49.7/60	•	•
1920 x 1200	74.0/60	•* <sup>1</sup>	•*1
igital TV Signal			
Signal			ut Connector
480i	60	RGB <sup>™</sup> /YPBPR	DVI-D
576i	50	•	•
480p	60	•	•
576p	50	•	•
1080i	60	•	•
1080i	50	•	•
720p	60	•	•* <sup>3</sup>
720p	50	•	•
1080p	60		•* <sup>3</sup>
1080p	50		•
nalogue TV Signal			
Signal	fV	[Hz]	Input Connector
480i		50	VIDEO/S VIDEO
			-

\*1: Available for VESA Reduced Blanking signals. \*2: With INPUT A only. \*3: Determine as a computer signal.

When a signal other than the signals listed in table is input, the picture may not be displayed property.
 An input signal meant for screen resolution different from that of the panel will not be displayed in its original resolution. Text and lines may be uneven.



## Installation Diagram

Projection Disto	ance				
Projec	tion Image Size		Projection Distanc		
Diagonal	Width x Height	Standard Lens	VPLL-Z1024PK	VPLL-Z1032PK	Projection distance (L)
80-inch (2.03 m)	1.63 x 1.22 (64 x 48)	2.31 – 3.69 (91 – 145)	3.85 - 5.28 (152 - 207)	5.24 - 8.01 (207 - 315)	
100-inch (2.54 m)	2.03 x 1.52 (80 x 60)	2.89 - 4.62 (114 - 182)	4.84 - 6.62 (191 - 260)	6.59 – 10.05 (260 – 395)	
120-inch (3.05 m)	2.44 x 1.83 (96 x 72)	3.48 - 5.56 (137 - 218)	5.83 - 7.97 (230 - 313)	7.94 – 12.09 (313 – 476)	
150-inch (3.81 m)	3.05 x 2.29 (120 x 90)	4.36 – 6.96 (172 – 274)	7.31 – 9.98 (288 – 393)	9.95 – 15.14 (392 – 596)	Projected Image
200-inch (5.08 m)	4.06 x 3.05 (160 x 120)	5.83 - 9.29 (230 - 366)	9.77 – 13.34 (385 – 525)	13.32 - 20.24 (525 - 797)	

### **Specifications**

		VPL-FX30	VPL-FX35		
Display System					
Display Elements	Effective Display Size	3 LCD system 0.79" (20.1 mm) x 3, BriahtEra, Aspect ratio: 4:3			
Display Liernenia	Effective Pixels	2,359,296 (1024			
Projection Lens	Zoom	2,337,240 (1024 Manual (Ap			
	Focus	Manual (Ap	· · · · ·		
	Lens Shift				
		Manual, Vertical: Upward 51% to Downward 0% Horizontal: Right 33% to Left 33%			
Light Source		High-pressure mercury lamp 230 W type High-pressure mercury lamp 275 W type			
		4000 H (Lamp mode: High)3000 H (Lamp mode: High)5000 H (Lamp mode: Standard)4000 H (Lamp mode: Standard)			
Filter Cleaning Cycle		Max.15000 H*1 Same time as the lamp replacement is recommended			
Screen Size		40° to 600° (1.02 m to 15.24 m)*2			
Luminous Flux (Brightr	ness)	4200 lm (Lamp mode: High) 3000 lm (Lamp mode: Standard)	5000 Im (Lamp mode: High) 4000 Im (Lamp mode: Standard)		
Colour Luminous Flux	x (Colour Brightness)	4200 lm (Lamp mode: High) 3000 lm (Lamp mode: Standard)	5000 lm (Lamp mode: High) 4000 lm (Lamp mode: Standard)		
Contrast Ratio*3		200	0:1		
Displayable Scanning	Horizontal	14 kHz to			
Frequency	Vertical	47 Hz to	o 93 Hz		
	Computer Signal Input	Maximum display resolution: 1920 x 1200 dots*4 (resiz			
	Video Signal Input	NTSC, PAL, SECAM, 480/60i, 576/50i, 480/60p, 576/50p, 72			
Colour System NTSC3.58, PAL, SECAM, NTS		NTSC3.58, PAL, SECAM, NTS	C4.43, PAL-M, PAL-N, PAL60		
V. Keystone Correctio			0		
OSD Language		20-languages (English, Dutch, French, Italian, German, Spanish, Portuguese, Turkish, Polish, Russian, Swedish, Norwegian, Japanese, Simplified Chinese, Traditional Chinese, Korean, Thai, Vietnamese, Arabic, Persian)			
Computer and Video Signal Input/Output	INPUT A	RGB / Y Pa Pr input connector: 5BNC (female) Audio input connector: Stereo mini jack			
	INPUT B	RGB input connector: Mini D-sub 15-pin (female) Audio input connector: Stereo mini jack (shared with INPUT C)			
INPUT C S VIDEO IN VIDEO IN		DVI-D input connector: DVI-D 24-pin (Single link), supported HDCP Audio input connector: Stereo mini jack (shared with INPUT B)			
		S video input connector: Mini DIN-4 pin Audio input connector: Pin jack (x2) (shared with VIDEO IN)			
		Video input connector: Pin jack Audio input connector: Pin jack (x2) (shared with \$ VIDEO IN)			
OUTPUT		Monitor output connector* <sup>6</sup> : Mini D-sub 15-pin (female) Audio output connector* <sup>7</sup> : Stereo mini jack (variable out)			
Other Signal Input/Ou	Signal input/Output RS-232C connector: D-sub 9-pin (female) LAN connector: RJ45, 108A5-17/008A5-TX Control S input connector: Stereo mini jack, Plug in power DC5V		10BASE-T/100BASE-TX		
Operating Temperatu	ure (Operating Humidity)	0°C to 40°C / 32°F to 104°F (35% to 85% (no condensation))			
Storage Temperature		-20°C to +60°C / -4°F to +140°F (10% to 90%)			
Power Requirement			8 A to 1.6 A, 50/60 Hz		
Power Consumption AC 100 V to 120 V		330 W	380 W		
	AC 220 V to 240 V	310 W	360 W		
Standby Mode Power	r AC 100 V to 120 V	11 W (Standby mode: Standard	) / 0.15 W (Standby mode: Low)		
	AC 220 V to 240 V	12 W (Standby Mode: Standard) / 0.3 W (Standby mode: Low)			
Heat Dissipation	AC 100 V to 120 V	1126 BTU	1297 BTU		
	AC 220 V to 240 V	1058 BTU 1228 BTU			
Standard Outside Dimensions		W 390 x H 148 x D 477 mm (W 15 11/32 x H 5 13/16 x D 18 25/32 in) W 390 x H 134 x D 463 mm (W 15 11/32 x H 5 9/32 x D 18 7/32 in) (without protrusion)			
Mass		7.9 kg / 17 lb 7 oz	8.0 kg / 17 lb 10 oz		
Supplied Accessories		RM-PJ19 Remote Commander (1), Size AA (R6) batteries (2), AC power cord (1), Cat	ble ties (2), Quick Reference Manual (1), Security Label (1), Operating Instructions (1		

\*1 The figures are expected maintenance time and not guaranteed. They will depend on the environment or how the projector is used.

\*2 Viewable area, measured diagonally. \*3 The value is average. \*4 Available for VESA Reduced Blanking signal.

\*5 Depend on resolution. This projector tilt angle is up to +/- 15 degrees.
\*6 From INPUT A and INPUT B.
\*7 Works as audio switcher function. From current channel only.

At Sony Professional we believe images have immeasurable power

Images nurture life connect cultures grow economies deliver justice inspire education energise entertainment advance science liberate imagination capture history even promote peace

We use the power of images to increase business value

We turn images into assets

This is Visual Wealth

@ 2010 Sony Corporation. All rights reserved. Reproduction in whole or in part without permission is prohibited. Features and specifications are subject to change without notice. All non-metric weights and measurements are appro imate. Sony and Ziris Lite are trademarks of Sony Corporation. All other trademarks are the property of their respective owners.

Distributed by

#### About Sony Professional

About sony professional is the leading supplier of AV/IT solutions to businesses across a wide variety of sectors including, Media and Broadcast, Video Security and Retail, Transport & Large Venue markets. It delivers products, systems and applications to enable the creation, manipulation and distribution of digital audio-visual content that add value to businesses and their customers. With over 25 years' experience in delivering innovative market-leading products, Sony Professional is ideally placed to deliver exceptional quality and value to bits customers. Sony's Professional Services and the product and value to businesses and their customers. With over 25 years' experience in delivering innovative market-leading products, Sony Professional is ideally placed to deliver exceptional quality and value to bits customers. Sony's Professional Services and the product and the solution of the so division, its systems integration arm, offers its customers access to the expertise and local knowledge of skilled professionals across Europe. Collaborating with a network of established technology partners, Sony Professional delivers end to end solutions that address the customer's needs, integrating software and systems to achieve each organisations' individual business goals. For more information please visit www.pro.sony.eu

