
HP ProDesk 400 G5 Desktop Mini Business PC



- 1. USB 3.1 Gen 1 port
- 2. USB 3.1 Gen 1 charging port (charge support up to 5V/1.5A)
- 3. Headphone Jack

- 4. Universal Audio Jack with CTIA headset support
- 5. Hard drive activity light
- 6. Dual-state power button

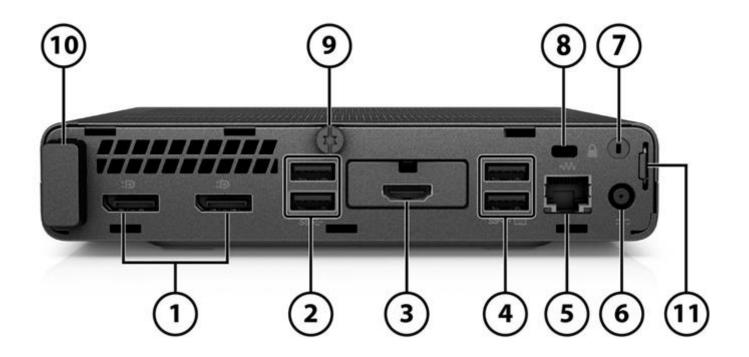
Not Shown

(2) M.2 (1 as M.2 2230 socket for WLAN/BT and 1 as M.2 2280/2230 socket for storage)

(1) 2.5" internal storage drive bay

1. Upgradeable to USB 3.1 Gen 2 port if system configured with additional rear video port

HP ProDesk 400 G5 Desktop Mini Business PC

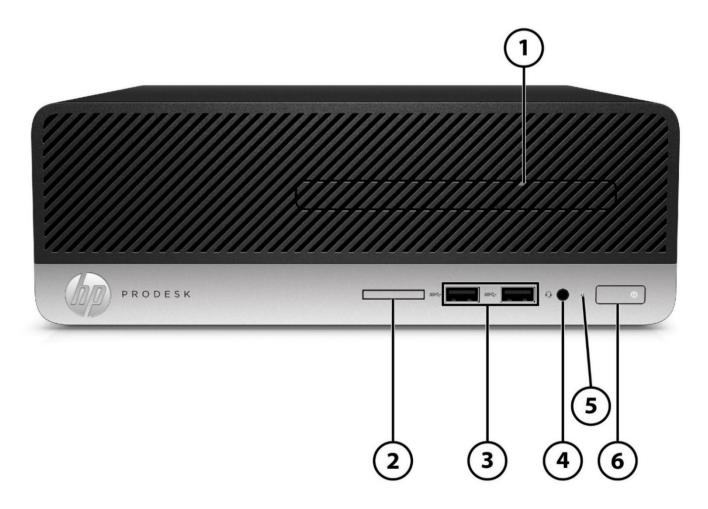


- (2) Dual-Mode DisplayPort™ 1.2 (DP++)²
- 2. (2) USB 3.1 Gen 1 ports ³
- 3. Configurable I/O Port (Choice of Serial, DisplayPort™ 1.2, HDMI™ 2.0, VGA, USB Type-C™ with DisplayPort™ Output, USB Type-C™ with DisplayPort™ Output and powered up to 100W via USB Type-C™ Power Delivery)²
- 4. (2) USB 2.0 ports (Supporting wake from S4/S5 with keyboard/mouse connected and enabled in BIOS)

- 5. RJ45 network connector
- 6. Power connector
- 7. External WLAN antenna opening¹
- 8. Standard lock slot (10 mm)
- 9. Cover release thumbscrew
- 10. Internal WLAN antenna cover
- 11. Padlock loop

- 1. Must be configured at time of purchase
- 2. When configurable I/O port has been configured, one DisplayPort™ may be blocked in select configurations
- 3. Upgradeable to USB 3.1 Gen 2 ports if system configured with additional rear video port

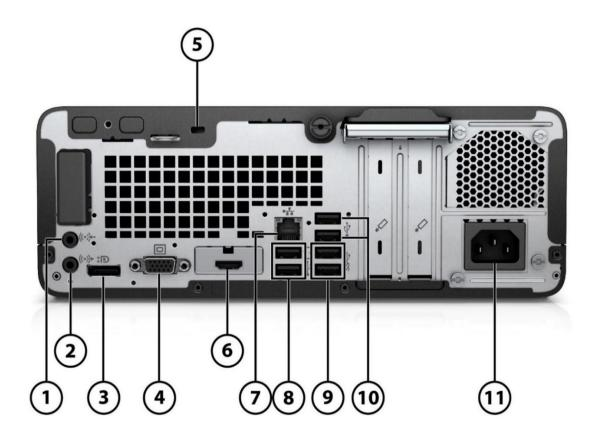
HP ProDesk 400 G6 Small Form Factor Business PC



- 1. Slim optical drive (optional)
- 2. SD card 3.0 reader (optional)
- 3. (2) USB 3.1 Gen 1 port
 - **Not Shown**
 - (1) PCI Express x16
 - (1) PCI Express x1
 - (2) M.2 (1 as M.2 2230 socket for WLAN/BT and 1 as M.2 2280/2230 socket for storage)

- 4. Universal Audio Jack with CTIA headset support
- 5. Hard drive activity light
- 6. Dual-state power button

HP ProDesk 400 G6 Small Form Factor Business PC



- 1. Audio-in connector
- 2. Audio-out connector
- 3. (1) Dual-Mode DisplayPort™ 1.2 (DP++)¹
- 4. (1) VGA Port1
- 5. Standard lock slot
- 6. (1) Configurable I/O Port (Choice of DisplayPort™ 1.2, HDMI™ 11. Power cord connector 2.0, VGA, USB Type-C™ with DisplayPort™ Output, and Serial Port)2
- 7. RJ-45 (network) jack
- (2) USB2.0 ports (Supporting wake from S4/S5 with keyboard/mouse connected and enabled in BIOS)
- 9. (2) USB 3.1 Gen 1 port
- 10. (2) USB2.0 ports

Not Shown

Port

Optional PS/2 (2ports) & serial port card3 (connected with PCA via flyer cable)

Optional parallel port3

Optional 4 serial port PCIe card³

Bay

(1) 9.5mm internal optical drive bay

(1) 3.5" internal storage drive bay or (2) 2.5"4 internal storage drive bays

2.If Core i5-9400F or Core I5-9500F are selected, configurable option choice will only allow serial port.


3. Each of the legacy options will occupy one rear slot.

4. SFF can be configured with either (1) 3.5" or (2) 2.5" internal storage drive (2.5-inch drive needs adapter that can only be purchased when configuring the PC from factory with a 2.5" drive)



^{1.}Port will be blocked if i5-9400F or i5-9500F is configured

HP ProDesk 400 G6 Microtower Business PC1




- 1. Slim optical drive (optional)
- 2. Dual-state power button
- 3. Hard drive activity light

- 4. Universal Audio Jack with CTIA headset support
- 5. (2) USB 3.1 Gen 1 port²
- 6. SD card 3.0 reader (optional)

Not Shown

- (1) PCI Express x16
- (2) PCI Express x13
- (2) M.2 (1 as M.2 2230 socket for WLAN/BT and 1 as M.2 2280/2230 socket for storage)
- 1. Availability may vary by country
- 2. The four USB 3.1 Gen 1 ports on MT will all be moved to front side on HP ProDesk 480 G6 Microtower
- 3. It will be PCI Express x1 and PCI x1 on HP ProDesk 480 G6 Microtower

HP ProDesk 400 G6 Microtower Business PC



- 1. Audio-out connector
- 2. (1) Dual-Mode DisplayPort™ 1.2 (DP++)¹
- (1) VGA Port¹
- (1) Configurable I/O Port (Choice of DisplayPort™ 1.2, HDMI™ 2.0, VGA, USB Type-C™ with DisplayPort™ Output, and Serial Port)²
- 5. (2) USB2.0 ports (Supporting wake from S4/S5 with keyboard/mouse connected and enabled in BIOS)

- (2) USB 3.1 Gen 1 port³
- 7. Audio-in connector
- 8. Standard lock slot
- 9. RJ-45 (network) jack
- 10. Serial Port² (Optional)
- 11. (2) USB2.0 ports
- 12. Power cord connector

Not Shown

Port

Optional PS/2 (2 ports) & serial port card (connected with PCA via flyer cable) 4,5

Optional parallel port5

Optional 4 Serial Port PCIe Card5

Bay

- (1) 9.5mm internal optical drive bay
- (1) 3.5" internal storage drive bay
- (1) 3.5" internal storage drive bay or (1) 2.5" internal storage drive bay
- 1. Port will be blocked if i5-9400F or i5-9500F is configured
- 2. If Core i5-9400F or Core I5-9500F are selected, configurable option choice will only allow serial port.
- 3. The rear USB3.1 Gen1 ports will be moved to the front side on HP ProDesk 480 G6 Microtower
- 4 Only one of "(1) Serial port" or "PS/2 and serial port card" may be configured at the same time
- 5. Each of the legacy options will occupy one rear slot.

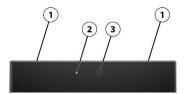
HP ProOne 400 G5 23.8" All-in-One Business PC (Touch & Non-Touch)1



Camera (optional) 1.

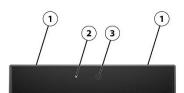
Speakers (optional)

HD webcam (optional)



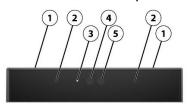
- **Dual microphones** 1.
- 2. Webcam light
- 3. HD webcam

FHD webcam (optional)



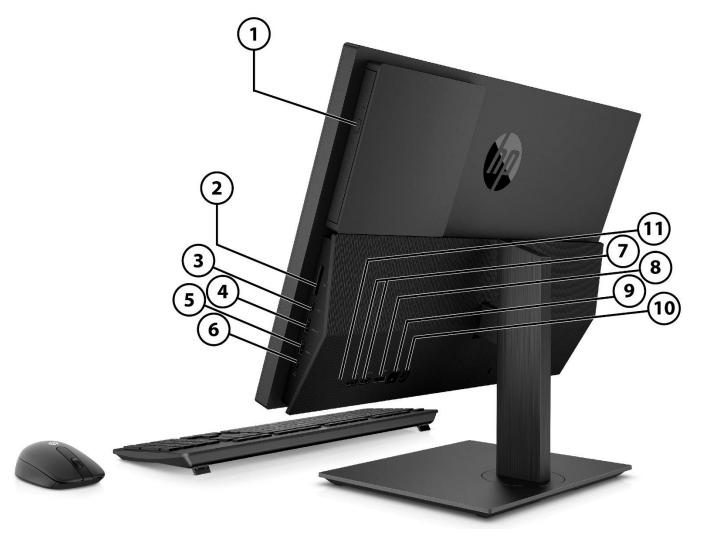
- **Dual microphones**
- 2. Webcam light
- FHD webcam

FHD webcam with Infrared (IR) sensors (optional)



- **Dual microphones** 1.
- 2. IR light
- Webcam light
- 4. IR webcam
- 5. FHD webcam

HP ProOne 400 G5 23.8" All-in-One Business PC (Touch & Non-Touch)1




Rear and side components

- 1. Optical disc drive (optional)
- 2. SD media card reader
- 3. USB 2.0 or3.1 Gen 2 Type-C[™] port² (charge support up to 5V/3A)
- 4. USB 3.1 Gen 1 or Gen 2 charging port² (charge support up to 5V/1.5A)
- 5. USB 3.1 Gen 1 or Gen 2 port ²
- 6. Universal Audio Jack with CTIA headset support

- 7. (2) USB 3.1 Gen 1 port (Supporting wake from S4/S5 with keyboard/mouse connected and enabled in BIOS)
- 8. Dual-Mode DisplayPort™ 1.2 (DP++)
- 9. RJ45 network connector
- 10. Power connector
- 11. Configurable I/O Port (Choice of DisplayPort™ 1.2, HDMI™ 2.0 or Serial)

- 1. Availability may vary by country
- 2. Upgradeable to USB 3.1 Gen 2 port if configured with additional video port and/or Intel® vPro™

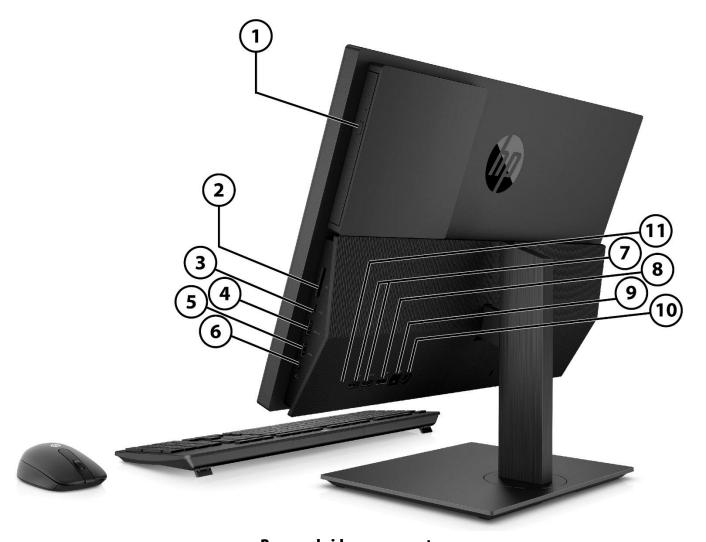
HP ProOne 400 G5 20.0" All-in-One Business PC (Non-Touch)¹



- 1. Webcam light
- 2. HD webcam (optional)
- 3. Webcam privacy shutter

- 4. Microphone (optional)
- 5. Speakers (optional)

HP ProOne 400 G5 20.0" All-in-One Business PC (Non-Touch)¹



Rear and side components

- Optical disc drive (optional) 1.
- 2. SD media card reader
- 3. USB 2.0 or 3.1 Gen 2 Type-C[™] port² (charge support up to 8.
- 4. USB 3.1 Gen 1 or Gen 2 charging port² (charge support up 10. Power connector to 5V/1.5A)
- USB 3.1 Gen 1 or Gen 2 port 2 5.
- 6. Universal Audio Jack with CTIA headset support

- (2) USB 3.1 Gen 1 port (Supporting wake from S4/S5 with keyboard/mouse connected and enabled in BIOS)
 - Dual-Mode DisplayPort™ 1.2 (DP++)
- RJ45 network connector
- 11. Configurable I/O Port (Choice of DisplayPort™1.2) HDMI™ 2.0 or Serial)

- 1. Availability may vary by country
- 2. Upgradeable to USB 3.1 Gen 2 port if configured with additional video port and/or Intel® vPro™

Standard Features and Configurable Components (availability may vary by country)

AT A GLANCE

- Choice of four form factors: Microtower, Small Form Factor, Desktop Mini, and All-in-One
- HP developed and engineered UEFI V2.6 BIOS supporting security, manageability and software image stability
- Latest Intel® 300 Series chipsets supporting latest Intel® 9th Generation Core™ processors¹, featuring integrated Intel®
 UHD Graphics
- Processor support up to 65W for MT/SFF/AiO and up to 35W for Desktop Mini
- Intel® Optane™ memory available as optional feature
- Choice of Windows 10 Professional, Windows 10 Home, and FreeDOS
- Integrated 10/100/1000 Ethernet Controller, with optional 802.11ac Wi-Fi and/or Bluetooth® 5.0
- Up to 64GB of DDR4 Synchronous Dynamic Random Access Memory (SDRAM)
- Support for up to three video outputs via two standard video connectors and an optional third video port connector which
 provides the following choices: DisplayPort™ 1.2, HDMI™ 2.0, VGA, or USB Type-C™ with DisplayPort™ Output on
 MT/SFF/DM
- Reduce clutter on DM with single cable connection for power and video through USB-C™ enabled displays with the optional USB-C™ with Power Delivery support configurable I/O card; reduce desktop footprint with the DM mounted behind a USB-C™ enabled display or enable a "All-in-One" experience by docking into HP Mini-in-One 24 Display
- Optional Serial port available on all form factors
- Optimized chassis design for 400 G5 SFF enabling dual 2.5" internal storage drives
- New stylish micro-edge display bezel on 23.8" display variant All-in-One
- Optional Intel® vPro™ Technology on All-in-Ones (vPro™ is optional and requires factory configuration, available with Core i5 Core i7 and Core i9 processors only)⁴
- Trusted Platform Module (TPM) 2.0²
- HP BIOSphere Gen5
- HP Client Security Manager Gen5
- HP Sure Click
- HP Manageability Integration Kit Gen3
- HP Image Assistant Gen4
- HP Support Assistant
- High efficiency energy saving power supply
- ENERGY STAR® certified. EPEAT ® 2019 registered where applicable. EPEAT ® registration varies by country. See http://www.epeat.net for registration status by country.⁵
- Optimized for Skype® for Business for All-in-One
- PC chassis and all internal components and modules are manufactured with low halogen content³ (Desktop Mini and All-in-One only)
- Dust filter available for MT/SFF/DM
- Protected by HP Services, including limited warranties up to 3-3-3 (terms and conditions vary by country; certain restrictions and exclusions apply); Care Packs available with up to 5 years Next Business Day Onsite Hardware Support
- Compliance with CE (Class B) / FCC (Class B) / UL (UL609501) / CSA (CSA C22.2 No.60950-1-07 / ICES-003 / CCC / VCCI (Class B) / KCC (Class B)
- 1. Multi core is designed to improve performance of certain software products. Not all customers or software applications will necessarily benefit from use of this technology. Performance and clock frequency will vary depending on application workload and your hardware and software configurations. Intel's numbering, branding and/or naming is not a measurement of higher performance
- 2. In some scenarios, machines pre-configured with Windows OS might ship with TPM turned off
- 3. External power supplies, power cords, cables and peripherals are not low halogen. Service parts obtained after purchase may not be low halogen.

 4. Some functionality of vPro technology, such as Intel Active management technology and Intel Virtualization technology, requires additional 3rd party software in order to run. Availability of future "virtual appliances" applications for Intel vPro technology is dependant on 3rd party software providers. Compatibility of this generation of Intel vPro technology-based hardware with with future "virtual appliances" is yet to be determined.

 5. Based on US EPEAT® registration according to IEEE 1680.1-2018 EPEAT®. Status varies by country. Visit www.epeat.net for more information.

NOTE: See important legal disclosures for all listed specs in their respective features sections.



Standard Features and Configurable Components (availability may vary by country)

PRODUCT NAME

HP ProDesk 400 G5 DM Business PC HP ProDesk 400 G6 SFF Business PC HP ProDesk 400 G6 MT Business PC

HP ProOne 400 G5 20.0-inch All-in-One Business PC;

HP ProOne 400 G5 23.8-inch All-in-One Business PC

OPERATING SYSTEM

Preinstalled Windows® 10 Pro 64 – HP recommends Windows 10 Pro¹

Windows® 10 Pro 64 (National Academic License)^{1,2}

Windows® 10 Home 641

Windows® 10 Home Single Language 641

FreeDOS

Web Support Windows® 10 Enterprise 64 (Web Support)¹

1. Not all features are available in all editions or versions of Windows. Systems may require upgraded and/or separately purchased hardware, drivers, software or BIOS update to take full advantage of Windows functionality. Windows 10 is automatically updated, which is always enabled. ISP fees may apply and additional requirements may apply over time for updates. See http://www.windows.com/.

2. Some devices for academic use will automatically be updated to Windows 10 Pro Education with the Windows 10 Anniversary Update. Features vary; see https://aka.ms/ProEducation for Windows 10 Pro Education feature information.

NOTE: Your product does not support Windows 8 or Windows 7. In accordance with Microsoft's support policy, HP does not support the Windows® 8 or Windows 7 operating system on products configured with Intel® and AMD 7th generation and forward processors or provide any Windows® 8 or Windows 7 drivers on http://www.support.hp.com

CHIPSET

	<u>DM</u>	<u>SFF</u>	<u>MT</u>	<u>AiO</u>
Intel® Q370				X
Intel® B360	Х	Х	X	



Standard Features and Configurable Components (availability may vary by country)

PROCESSORS

Intel® 9 th Generation Core™ Processors	<u>DM</u>	<u>SFF</u>	<u>MT</u>	<u>AiO</u>
Intel® Core™ i9-9900 Processor¹, 65W 3.1 GHz base frequency Up to 5.0 GHz max. turbo frequency with Intel® Turbo Boost Technology³ 16 MB cache, 8 cores, 16 threads Intel® UHD Graphics 630 Supports DDR4 memory up to 2666 MT/s data rate		x	X	X
Intel® Core™ i9-9900T Processor¹ 35W 2.1 GHz base frequency Up to 4.4 GHz max. turbo frequency with Intel® Turbo Boost Technology³ 16 MB cache, 8 cores, 16 threads Intel® UHD Graphics 630 Supports DDR4 memory up to 2666 MT/s data rate	х			x
Intel® Core™ i7-9700 Processor¹ 65W 3.0 GHz base frequency Up to 4.7 GHz max. turbo frequency with Intel® Turbo Boost Technology³ 12 MB cache, 8 cores, 8 threads Intel® UHD Graphics 630 Supports DDR4 memory up to 2666 MT/s data rate		х	x	x
Intel® Core™ i7-9700T Processor¹ 35W 2.0 GHz base frequency Up to 4.3 GHz max. turbo frequency with Intel® Turbo Boost Technology³ 12 MB cache, 8 cores, 8 threads Intel® UHD Graphics 630 Supports DDR4 memory up to 2666 MT/s data rate	х			x
Intel® Core™ i5-9600 Processor¹ 65W 3.1 GHz base frequency Up to 4.6 GHz max. turbo frequency with Intel® Turbo Boost Technology³ 9 MB cache, 6 cores, 6 threads Intel® UHD Graphics 630 Supports DDR4 memory up to 2666 MT/s data rate		х	X	X



	DM	SFF	MT	AiO
Intel® Core™ i5-9600T Processor¹ 35W 2.3 GHz base frequency Up to 3.9 GHz max. turbo frequency with Intel® Turbo Boost Technology³ 9 MB cache, 6 cores, 6 threads Intel® UHD Graphics 630 Supports DDR4 memory up to 2666 MT/s data rate	x			х
Intel® Core™ i5-9500 Processor¹ 65W 3.0 GHz base frequency Up to 4.4 GHz max. turbo frequency with Intel® Turbo Boost Technology³ 9 MB cache, 6 cores, 6 threads Intel® UHD Graphics 630 Supports DDR4 memory up to 2666 MT/s data rate		X	x	х
Intel® Core™ i5-9500T Processor¹ 35W 2.2 GHz base frequency Up to 3.7 GHz max. turbo frequency with Intel® Turbo Boost Technology³ 9 MB cache, 6 cores, 6 threads Intel® UHD Graphics 630 Supports DDR4 memory up to 2666 MT/s data rate	х			х
Intel® Core™ i5-9500F Processor ^{1, 4} 65W 3.0 GHz base frequency Up to 4.4 GHz max. turbo frequency with Intel® Turbo Boost Technology³ 9 MB cache, 6 cores, 6 threads Supports DDR4 memory up to 2666 MT/s data rate		х	x	
Intel® Core™ i5 9400 processor¹ 65W 2.9 GHz base Frequency Up to 4.1 GHz max. turbo frequency with Intel® Turbo Boost Technology³ 9 MB cache, 6 cores, 6 threads Intel® UHD Graphics 630 Supports DDR4 memory up to 2666 MT/s data rate		x	x	x
Intel® Core™ i5 9400T processor¹ 35W 1.8 GHz base Frequency Up to 3.4 GHz max. turbo frequency with Intel® Turbo Boost Technology³ 9 MB cache, 6 cores, 6 threads Intel® UHD Graphics 630 Supports DDR4 memory up to 2666 MT/s data rate	x			х



Intel® Core™ i5-9400F Processor ^{1, 4} 65W 2.9 GHz base frequency Up to 4.1 GHz max. turbo frequency with Intel® Turbo Boost Technology³ 9 MB cache, 6 cores, 6 threads Supports DDR4 memory up to 2666 MT/s data rate		X	х	
Intel® Core™ i3-9300 Processor¹ 62W 3.7 GHz base frequency Up to 4.3 GHz max. turbo frequency with Intel® Turbo Boost Technology³ 8 MB cache, 4 cores, 4 threads Intel® UHD Graphics 630 Supports DDR4 memory up to 2400 MT/s data rate	x			x
Intel® Core™ i3-9300T Processor¹ 35W 3.2 GHz base frequency Up to 3.8 GHz max. turbo frequency with Intel® Turbo Boost Technology³ 8 MB cache, 4 cores, 4 threads Intel® UHD Graphics 630 Supports DDR4 memory up to 2400 MT/s data rate	X			x
Intel® Core™ i3-9100 Processor¹ 65W 3.6 GHz base frequency Up to 4.2 GHz max. turbo frequency with Intel® Turbo Boost Technology³ 6 MB cache, 4 cores, 4 threads Intel® UHD Graphics 630 Supports DDR4 memory up to 2400 MT/s data rate		x	x	x
Intel® Core™ i3-9100T Processor¹ 35W 3.1 GHz base frequency Up to 3.7 GHz max. turbo frequency with Intel® Turbo Boost Technology³ 6 MB cache, 4 cores, 4 threads Intel® UHD Graphics 630 Supports DDR4 memory up to 2400 MT/s data rate	х			х

Intel® 8 th Generation Core™ Processors	<u>DM</u>	<u>SFF</u>	<u>MT</u>	<u>AiO</u>
Intel® Core™ i7-8700 Processor¹ 65W				
3.2 GHz base frequency		x	¥	x
Up to 4.6 GHz max. turbo frequency with Intel® Turbo Boost		^		^
Technology ³				
12 MB cache, 6 cores, 12 threads				



	11	7	11	1
Intel® UHD Graphics 630 Supports DDR4 memory up to 2666 MT/s data rate				
Intel® Core™ i7-8700T Processor¹ 35W 2.4 GHz base frequency Up to 4.0 GHz max. turbo frequency with Intel® Turbo Boost Technology³ 12 MB cache, 6 cores, 12 threads Intel® UHD Graphics 630 Supports DDR4 memory up to 2666 MT/s data rate	х			х
Intel® Core™ i5-8500 Processor¹ 65W 3.0 GHz base frequency Up to 4.1 GHz max. turbo frequency with Intel® Turbo Boost Technology³ 9 MB cache, 6 cores, 6 threads Intel® UHD Graphics 630 Supports DDR4 memory up to 2666 MT/s data rate		X	х	X
Intel® Core™ i5-8500T Processor¹ 35W 2.1 GHz base frequency Up to 3.5 GHz max. turbo frequency with Intel® Turbo Boost Technology³ 9 MB cache, 6 cores, 6 threads Intel® UHD Graphics 630 Supports DDR4 memory up to 2666 MT/s data rate	x			x
Intel® Core™ i5 8400 processor¹ 65W 2.8 GHz base Frequency Up to 4 GHz max. turbo frequency with Intel® Turbo Boost Technology³ 9 MB cache, 6 cores, 6 threads Intel® UHD Graphics 630 Supports DDR4 memory up to 2666 MT/s data rate		X	X	X
Intel® Core™ i5 8400T processor¹ 35W 1.7 GHz base Frequency Up to 3.3 GHz max. turbo frequency with Intel® Turbo Boost Technology³ Intel® UHD Graphics 630 Supports DDR4 memory up to 2666 MT/s data rate	X			X
Intel® Core™ i3-8100 Processor¹ 65W 3.6 GHz base frequency 6 MB cache, 4 cores, 4 threads Intel® UHD Graphics 630 Supports DDR4 memory up to 2400 MT/s data rate		X	х	X



Intel® Core™ i3-8100T Processor¹ 35W 3.1 GHz base frequency 6 MB cache, 4 cores, 4 threads Intel® UHD Graphics 630 Supports DDR4 memory up to 2400 MT/s data rate	Х		х

Intel® Pentium® Processors	<u>DM</u>	<u>SFF</u>	<u>MT</u>	<u>AiO</u>
Intel® Pentium® Gold G5620 Processor¹ 54W 4.0 GHz base frequency 4 MB cache, 2 cores, 4 threads Intel® UHD Graphics 630 Supports DDR4 memory up to 2400 MT/s data rate		X	X	х
Intel® Pentium® Gold G5600 Processor¹ 54W 3.9 GHz base frequency 4 MB cache, 2 cores, 4 threads Intel® UHD Graphics 630 Supports DDR4 memory up to 2400 MT/s data rate		x	х	X
Intel® Pentium® Gold G5600T Processor¹ 35W 3.3 GHz base frequency 4 MB cache, 2 cores, 4 threads Intel® UHD Graphics 630 Supports DDR4 memory up to 2400 MT/s data rate	x			х
Intel® Pentium® Gold G5420 Processor¹ 54W 3.8 GHz base frequency 4 MB cache, 2 cores, 4 threads Intel® UHD Graphics 610 Supports DDR4 memory up to 2400 MT/s data rate		x	x	х
Intel® Pentium® Gold G5420T Processor¹ 35W 3.2 GHz base frequency 4 MB cache, 2 cores, 4 threads Intel® UHD Graphics 610 Supports DDR4 memory up to 2400 MT/s data rate	X			х

Intel® Celeron™ Processors	<u>DM</u>	<u>SFF</u>	<u>MT</u>	<u>AiO</u>
Intel® Celeron® G4930 Processor¹ 54W 3.2 GHz base frequency 2 MB cache, 2 cores, 2 threads		х	x	х



Intel® UHD Graphics 610 Supports DDR4 memory up to 2400 MT/s data rate			
Intel® Celeron® G4930T Processor¹ 35W 3.0 GHz base frequency 2 MB cache, 2 cores, 2 threads Intel® UHD Graphics 610 Supports DDR4 memory up to 2400 MT/s data rate	х		х

^{1:} Multi-core is designed to improve performance of certain software products. Not all customers or software applications will necessarily benefit from use of this technology. Performance and clock frequency will vary depending on application workload and your hardware and software configurations. Intel's numbering, branding and/or naming is not a measurement of higher performance.

^{2.} Intel® Optane™ memory system acceleration does not replace or increase the DRAM in your system.

^{3.} Intel® Turbo Boost technology requires a PC with a processor with Intel Turbo Boost capability. Intel Turbo Boost performance varies depending on hardware, software and overall system configuration. See www.intel.com/technology/turboboost for more information.

^{4.} Machine must be configured with discrete graphic card when i5-9400F or i5-9500F is selected. On board video ports will be blocked. 3rd configurable IO options on MT/SFF will be serial port only

Standard Features and Configurable Components (availability may vary by country)

GRAPHICS

Integrated Graphics	<u>DM</u>	<u>SFF</u>	<u>MT</u>	<u>AiO</u>
Intel® UHD Graphics 630 (integrated on 9th gen Core i9/i7/i5/i3 processors and Pentium® Gold G5620, G5600, G5600T and 8th gen Core i7/i3)	Х	Х	X	X
Intel® UHD Graphics 610 (integrated on Pentium® Gold G5420, G5420T, Celeron® G4930, G4930T)	х	Х	х	х
Optional Discrete Graphics Solutions	<u>DM</u>	<u>SFF</u>	<u>MT</u>	<u>AiO</u>
AMD® Radeon™ R7 430 2GB 2DP		X	Х	
AMD® Radeon™ R7 430 2GB DP+VGA		X	Х	
AMD® Radeon™ 520 1GB VGA +DP			X	
AMD® Radeon™ RX 550X 4GB DP+HDMI		X	Х	
NVIDIA® GeForce® GT 730 2GB DP+DVI		X	X	
AMD® Radeon™ 535 with 2GB GDDR5*				Х

^{*}AMD® Radeon™ 535 with 2GB GDDR5 must be configured at purchase

Adapters and Cables	<u>DM</u>	<u>SFF</u>	<u>MT</u>	<u>AiO</u>
HP DisplayPort™ Cable	Х	X	X	X
HP DisplayPort™ to DVI-D Adapter	Х	X	X	X
HP DisplayPort™ to HDMI True 4K Adapter	Х	X	X	X
HP DisplayPort™ to VGA Adapter	Х	X	X	X
HP USB to Serial Port Adapter	X	X	X	X
HP Type-C to DisplayPort™ Adapter	X	Х	Х	

STORAGE

3.5 inch SATA Hard Disk Drives (HDD)	<u>DM</u>	<u>SFF</u>	<u>MT</u>	<u> AiO</u>
500GB 7200RPM 3.5in SATA HDD		X	X	
1TB 7200RPM 3.5in SATA HDD		X	X	
2TB 7200RPM 3.5in SATA HDD		X	X	
2.5 inch SATA Hard Disk Drives (HDD)	<u>DM</u>	<u>SFF</u>	<u>MT</u>	<u>AiO</u>
500GB 7200RPM 2.5in SATA HDD	X	X	X	X
1TB 7200RPM 2.5in SATA HDD	X	X	X	Х
2TB 5400RPM 2.5in SATA HDD	X			Х
500GB 7200RPM 2.5in Self Encrypted OPAL2 SATA HDD*	X	X	X	X
500GB 7200RPM 2.5in Self Encrypted Federal Information Processing Standard SATA HDD*	х	Х	х	х

NOTE*: Storage Drivelock does not work with Self Encrypting or Optane based storage.

2.5 inc	ch Solid State Drives (SSD)	<u>DM</u>	<u>SFF</u>	<u>MT</u>	<u>AiO</u>
25	56GB 2.5in SATA Three Layer Cell SSD	Х	Х	X	X



Standard Features and Configurable Components (availability may vary by country)

512GB 2.5in SATA Three Layer Cell SSD	X	Х	X	X
256GB 2.5in SATA Self Encrypted OPAL2 Three Layer Cell SSD*	X	Х	X	X
512GB 2.5in SATA Self Encrypted OPAL2 Three Layer Cell SSD*	X	Х	X	X
256GB 2.5in SATA Self Encrypted Federal Information Processing Standard SSD*	Х	X	х	х
512GB 2.5in SATA Self Encrypted Federal Information Processing Standard SSD*	х	х	х	х

NOTE*: Storage Drivelock does not work with Self Encrypting or Optane based storage.

M.2 PCIe NMVe Solid State Drives (SSD)	<u>DM</u>	<u>SFF</u>	<u>MT</u>	<u>AiO</u>
256GB M.2 2280 PCIe NVMe SSD	X	Х	Х	X
512GB M.2 2280 PCIe NVMe SSD	X	Х	Х	X
128GB M.2 2280 PCIe NVMe Three Layer Cell SSD	X	X	Х	X
256GB M.2 2280 PCIe NVMe Three Layer Cell SSD	X	X	Х	X
512GB M.2 2280 PCIe NVMe Three Layer Cell SSD	X	Х	Х	X
1TB M.2 2280 PCIe NVMe Three Layer Cell SSD	X	Х	Х	X
256GB M.2 2280 PCIe NVMe Self Encrypted OPAL2 Three Layer Cell SSD*	X	Х	Х	X
512GB M.2 2280 PCIe NVMe Self Encrypted OPAL2 Three Layer Cell SSD*	X	X	Х	X
256GB Intel® Optane™ Memory H10 with Solid State Storage*	X	X	Х	X

NOTE*: Storage Drivelock does not work with Self Encrypting or Optane based storage.

Optical Disc Drives	<u>DM</u>	<u>SFF</u>	<u>MT</u>	<u>AiO</u>	
HP 9.5mm Slim DVD-ROM Drive ¹		Х	X	X	
HP 9.5mm Slim DVD Writer Drive ²		Х	X	X	
HP 9.5mm Slim Blu-Ray Writer Drive ³		Х	Х	X	1

^{1.} HD-DVD disks cannot be played on this drive. No support for DVD-RAM. Actual speeds may vary. Don't copy copyright-protected materials. Double Layer discs can store more data than single layer discs. Discs burned with this drive may not be compatible with many existing single-layer DVD drives and players.

^{3.} With Blu-Ray, certain disc, digital connection, compatibility and/or performance issues may arise, and do not constitute defects in the product. Flawless playback on all systems is not guaranteed. In order for some Blu-ray titles to play, they may require a DVI or HDMI digital connection and your display may require HDCP support. HD-DVD movies cannot be played on this Desktop PC.

Media Card Reader	<u>DM</u>	<u>SFF</u>	<u>MT</u>	<u>AiO</u>
SD 3.0 with 4-in-1 Interface (Supports SD, SDXC, SDHC, UHS-I)		Х	Х	X

NOTE: For hard drives and solid state drives, GB = 1 billion bytes. TB = 1 trillion bytes. Actual formatted capacity is less. Up to 36 GB (for Windows 10) of system disk is reserved for the system recovery software.

MEMORY

	<u>DM</u>	<u>SFF</u>	<u>MT</u>	<u>AiO</u>
DDR4-2666 (Transfer rates up to 2666 MT/s), 64 GB, 2 SODIMM	X			X
DDR4-2666 (Transfer rates up to 2666 MT/s), 64 GB, 2 DIMM		X	X	



^{2.} Don't copy copyright-protected materials.

Standard Features and Configurable Components (availability may vary by country)

mory Configuration				
4 GB (4 GB x 1)	X	Х	X	Х
8 GB (4 GB x 2)	X	Х	X	Х
8 GB (8 GB x 1)	X	Х	X	Х
16 GB (8 GB x 2)	X	Х	X	Х
16 GB (16 GB x 1)	X	X	X	Х
32 GB (16 GB x 2)	X	Х	Х	Х
32 GB (32 GB x 1)	X	Х	X	Х
64 GB (32 GB x 2)	Х	Х	Х	Х

NOTE: For systems configured with more than 3 GB of memory and a 32-bit operating system, all memory may not be available due to system resource requirements. Addressing memory above 4 GB requires a 64-bit operating system.

Memory modules support data transfer rates up to 2666 MT/s; actual data rate is determined by the system's configured processor. See processor specifications for supported memory data rate.

NOTE: All memory slots are customer accessible / upgradeable.

NETWORKING/COMMUNICATIONS

Ethernet (RJ-45)	<u>DM</u>	<u>SFF</u>	<u>MT</u>	<u>AiO</u>
Intel® I219-LM Gigabit Network Connection (standard)				X
Realtek RTL8111HSH-CG Gigabit Network Connection (standard)	X	X	Х	
Intel® I210-T1 PCIe x1 Gigabit Network Interface Card (optional)		X	Х	
Wireless ¹				
Intel® 9560 802.11ac 2x2 with Bluetooth® M.2 Combo Card vPro™				X
Intel® 9560 802.11ac 2x2 with Bluetooth® M.2 Combo Card non-vPro™	Х	X	Х	X
Realtek RTL8822BE 802.11ac 2x2 with Bluetooth® M.2 Combo Card	X	X	X	X
Realtek RTL8821CE 802.11ac 1x1 with Bluetooth® M.2 Combo Card	X	Х	Х	X
Realtek RTL8723DE 802.11b/g/n 1x1 with Bluetooth® M.2 Combo Card	Х			Х

^{1.} Wireless access point and Internet service required and not included. Availability of public wireless access points limited.

KEYBOARDS AND POINTING DEVICES

Keyboards	<u>DM</u>	<u>SFF</u>	<u>MT</u>	<u>AiO</u>
HP PS/2 Business Slim Standalone Wired Keyboard		X	X	
HP USB Business Slim Standalone Wired Keyboard	X	X	X	X
HP USB Business Slim Wired SmartCard CCID Keyboard	X	X	X	X
HP USB & PS/2 Washable Standalone Wired Keyboard	X	X	X	X
HP Premium Standalone Wireless Keyboard		X	X	
HP Collaboration Wireless Keyboard	X	X	X	X
HP USB Collaboration Wired Keyboard	X	X	X	X
HP USB Conferencing Wired Keyboard	X	X	X	X
HP USB Wired Keyboard	X	Х	Х	Х
HP USB Value Keyboard	X	X	X	X



Standard Features and Configurable Components (availability may vary by country)

Keyboard & Mouse Combo	<u>DM</u>	<u>SFF</u>	<u>MT</u>	<u>AiO</u>
HP Premium Wireless Keyboard and Mouse	X	X	X	X
HP Premium USB Wired Keyboard and Mouse	X	X	X	X
HP Business Slim Wireless Keyboard and Mouse	X	X	X	Х
HP USB Keyboard and Mouse Healthcare Edition	X	X	X	Х
HP USB Value Keyboard and Mouse	X			X
HP USB PS/2 Washable Keyboard and Mouse Wired	Х	X	X	Х
Mouse	<u>DM</u>	<u>SFF</u>	<u>MT</u>	<u>AiO</u>
HP USB Universal Wired Mouse	Х	X	Х	Х
HP PS/2 Mouse		X	X	
HP USB Optical Mouse	X	X	X	X
HP USB Hardened Mouse	Х	Х	Х	Х
HP USB 1000dpi Laser Mouse	Х	Х	X	Х
HP USB & PS/2 Washable Wired Mouse Standalone	X	Х	Х	Х
HP USB Premium Wired Mouse	X	X	X	X
HP USB Fingerprint Reader Wired Mouse	Х	X	X	Х

NOTE: Availability may vary by country

SECURITY

	<u>DM</u>	<u>SFF</u>	<u>MT</u>	<u>AiO</u>
TPM 2.0 (FW: 7.85) endpoint security controller (Infineon SLB9670) shipped with Windows 10. Common Criteria EAL4+ Certified. FIPS 140-2 Level 2 Certified.	x	х	X	x
Intrusion Sensor (Optional)				Х
Intrusion Sensor for DM (integrated in the mainboard, can be enabled/disabled through BIOS)	Х			
Support for chassis cable lock devices	X (10 mm or smaller)	х	X	X
Support for chassis padlocks devices	X	X	X	
Support for table lock				X
SATA port disablement (via BIOS)	X	X	Х	X
Serial, USB enable/disable (via BIOS)	X	X	X	X
Intel® Identify Protection Technology (IPT)1				X
Removable media write/boot control	X	X	X	X
Power-on password (via BIOS)	X	X	X	X
Setup password (via BIOS)	X	X	Х	X

^{1.} Models configured with Intel® Core™ processors have the ability to utilize advanced security protection for online transactions. IPT, used in conjunction with participating web sites, provides double identity authentication by adding a hardware component in addition to the usual user name and password. IPT is initialized through an HP Client Security module





Standard Features and Configurable Components (availability may vary by country)

PORTS

rnal Slots and Ports	<u>DM</u>	<u>SFF</u>	<u>MT</u>	<u>AiO</u>
M.2 PCIe	(1) M.2 PCle	(1) M.2 PCle	(1) M.2 PCle	(1) M.2 PCle
	x1 2230 (for	x1 2230 (for	x1 2230 (for	x1 2230 (for
	WLAN)	WLAN)	WLAN)	WLAN)
	(1) M.2 PCle	(1) M.2 PCIe	(1) M.2 PCle	(1) M.2 PCle
		x4 2280/2230		
	Combo (for	Combo (for	Combo (for	Combo (for
	storage)	storage)	storage)	storage)
PCI Express v3.0 x1		1	2 ¹	
PCI Express v3.0 x4				
PCI Express v3.0 x16 (wired as x4)				
PCI Express v3.0 x16		1	1	
SATA port		3	3	
DM SATA storage connector	1			
AiO SATA storage connector				1

NOTE: For Desktop Mini with M.2 Storage config, there will be no SATA drive bracket. If you plan to use or upgrade the storage with any 2.5" SATA drive, please select a DM SATA Drive Bracket (available as both factory configured and after market option).

Bays		<u>DM</u>	<u>SFF</u>	<u>MT</u>	<u>AiO</u>
	5.25" Half Height				
	9mm Slim Optical Disc Drive (ODD)		1	1	1 ²
	SD Card Reader		1	1	1
	2.5" Internal Storage Drive	1	23	14	1
	3.5" Internal Storage Drive		1	24	

User Accessible Ports	<u>DM</u>	<u>SFF</u>	<u>MT</u>	<u>AiO</u>
USB 2.0	2 (rear)	4 (rear)	4 (rear)	
USB Type-C™ 2.0 (Charge support up to 15W)				1 (side) ⁸
USB 3.1 Gen 1	2 (front) ⁶ 2 (rear) ⁷	2 (front) 2 (rear)	2 (front) ⁵ 2 (rear) ⁵	2 (side) ⁸ 2 (rear)
USB Type-C™ 3.1 Gen 2 (Charge support up to 15W)	1 (rear) (optional) ⁹	1 (rear) (optional)	1 (rear) (optional)	
USB Type-C 3.1 Gen 2 with USB Type-C™ Power Delivery support (Charge support up to 15W) (Power intake up to 100W via USB Type-C™ Power Delivery)	1 (rear) (optional)			

Standard Features and Configurable Components (availability may vary by country)

Video	2 DisplayPort™ 1.2 (rear) ⁹ 1 Optional configurable video port (rear) (Choice of DisplayPort™ 1.2, HDMI™ 2.0, VGA, or USB Type-C™ with DisplayPort™ output, or USB Type-C™ with DisplayPort™ output and powered up to 100W via USB Type-C™ power delivery) ⁹	1 Optional configurable video port (rear) (Choice of	1 DisplayPort™ 1.2 (rear) 10 1 VGA (rear) 10 1 Optional configurable video port (rear) (Choice of DisplayPort™ 1.2, HDMI™ 2.0, VGA, or USB Type-C™ with DisplayPort™ output) 11	1 DisplayPort™ 1.2 (rear) 1 Optional configurable video port³ (rear) (Choice of DisplayPort™ 1.2 or HDMI™ 2.0)
Audio	1 Headphone (front) 1 Universal Audio Jack with CTIA headset support (front)	Front: 1 Universal Audio Jack with CTIA headset support Rear: 1 Audio-out 1 Audio-in	Front: 1 Universal Audio Jack with CTIA headset support Rear: 1 Audio-out 1 Audio-in	1 Universal Audio Jack with CTIA headset support (side)
Network Interface	RJ45	RJ45	RJ45	RJ45
Serial (RS-232)	1 (rear) (optional)	2 (rear) (optional)	2 (rear) (optional)	1 (rear) (optional)

- 1. It will be PCI Express x1 and PCI x1 on HP ProDesk 480 G6 Microtower
- 2. Must be configured at time of purchase
- 3. SFF can be configured with either (1) 3.5" or (2) 2.5" internal storage drive (2.5-inch drive needs adapter that can only be purchased when configuring the PC from factory with a 2.5" drive.)
- 4. Configuration will be (1) 3.5" internal storage drive bay or (1) 2.5" internal storage drive bay and (1) 3.5" internal storage drive bay
- 5. The four USB 3.1 Gen 1 ports will be moved to front side on HP ProDesk 480 G6 Microtower
- 6. One port upgradeable to USB 3.1 Gen 2 port if configured with additional video port
- 7. Upgradeable to USB 3.1 Gen 2 port if configured with additional video port
- 8. Upgradeable to USB 3.1 Gen 2 port if configured with additional video port and/or Intel® vPro™
- 9. When configurable I/O port has been configured, one DisplayPort may be blocked in select configurations
- 10. Port will be blocked if i5-9400F or i5-9500F is configured
- 11. Configurable options will be serial port only if i5-9400F or i5-9500F is selected.

SOFTWARE COMPONENTS AND APPLICATIONS WITH WINDOWS

Preinstalled Software

HP BIOSphere Gen5¹⁷
HP DriveLock & Automatic DriveLock²⁰
BIOS Update via Network
Master Boot Record Security
Power On Authentication
Absolute Persistence Module¹⁹
Pre-boot Authentication

Software

HP Hotkey Support
HP JumpStart
HP Privacy Settings
HP Setup Integrated OOBE
HP Support Assistant²¹
HP Noise Cancellation Software
Buy Office (sold separately)



Standard Features and Configurable Components (availability may vary by country)

Manageability Features

HP Driver Packs²² HP System Software Manager (SSM) HP BIOS Config Utility (BCU) HP Clod Recovery³⁸

HP Client Catalog

HP Manageability Integration Kit Gen3²³ HP Image Assistant Gen4

Client Security Software

HP Client Security Manager Gen5²⁵ HP Power On Authentication HP Sure Sense Windows Defender²⁷

Security Management

HP Secure Erase¹⁸
USB enable/disable (via BIOS)
Power-on password (via BIOS)
Setup password (via BIOS)
Support for chassis padlocks and cable lock devices
Integrated hood sensor³⁶
HP Sure Click³⁷

- 17. HP BIOSphere Gen5 is available on select HP Pro and Elite PCs. See product specifications for details. Features may vary depending on the platform and configurations.
- 18. For the methods outlined in the National Institute of Standards and Technology Special Publication 800-88 "Clear" sanitation method. HP Secure Erase does not support platforms with Intel® Optane™
- 19. Absolute agent is shipped turned off, and will be activated when customers activate a purchased subscription. Subscriptions can be purchased for terms ranging multiple years. Service is limited, check with Absolute for availability outside the U.S. The Absolute Recovery Guarantee is a limited warranty. Certain conditions apply. For full details visit:

http://www.absolute.com/company/legal/agreements/computrace-agreement. Data Delete is an optional service provided by Absolute Software. If utilized, the Recovery Guarantee is null and void. In order to use the Data Delete service, customers must first sign a Pre-Authorization Agreement and either obtain a PIN or purchase one or more RSA SecurID tokens from Absolute Software.

- 21. HP Support Assistant requires Windows and Internet access.
- 20. Storage Drivelock does not work with Self Encrypting or Optane based storage.
- 22. HP Driver Packs not preinstalled, however available for download at http://www.hp.com/go/clientmanagement.
- 23. HP Manageability Integration Kit can be downloaded from http://www8.hp.com/us/en/ads/clientmanagement/overview.html 24. Ivanti Management Suite subscription required.
- 25. HP Client Security Manager Gen 5 requires Windows and is available on the select HP Pro and Elite PCs. See product specifications for details.
- 26. HP Password Manager requires Internet Explorer or Chrome or FireFox. Some websites and applications may not be supported. User may need to enable or allow the add-on / extension in the internet browser.
- 27. Windows Defender Opt In, Windows 10, and internet connection required for updates.
- 36. 36. Not available on MT nor SFF.
- 37. HP Sure Click is available on select HP platforms and supports Microsoft Internet Explorer, Google Chrome™, and Chromium™. Supported attachments include Microsoft Office (Word, Excel, PowerPoint) and PDF files in read only mode, when Microsoft Office or Adobe Acrobat are installed.
- 38. HP Cloud Recovery is available for HP Elite and Pro desktops and laptops PCs with Intel® or AMD processors and requires an open, wired network connection (DM/AiO). Note: You must back up important files, data, photos, videos, etc. before use to avoid loss of data. Detail please refer to: https://support.hp.com/us-en/document/c05115630.



Standard Features and Configurable Components (availability may vary by country)

ENVIRONMENTAL & INDUSTRY

ENERGY STAR® certified models available

EPEAT® 2019 registered where applicable. EPEAT® registration varies by country. See http://www.epeat.net for registration status by country¹.

Low halogen (chassis, all internal components and modules)²

TAA compliant models available

- 1. Based on US EPEAT® registration according to IEEE 1680.1-2018 EPEAT®. Status varies by country. Visit http://www.epeat.net for more information.
- 2. External power supplies, power cords, cables and peripherals are not Low Halogen. Service parts obtained after purchase may not be Low Halogen.

UNIT ENVIRONMENT AND OPERATING CONDITIONS

General Unit Operating Guidelines

- Keep the computer away from excessive moisture, direct moisture and the extremes of heat and cold, to ensure that unit
 is operated within the specified operating range.
- Leave a 10.2 cm (4 in) clearance on all vented sides of the computer to permit the required airflow.
- Never restrict airflow into the computer by blocking any vents or air intakes.
- Do not stack computers on top of each other or place computers so near each other that they are subject to each other's re-circulated or preheated air.
- Occasionally clean the air vents on the front, back, and any other vented side of the computer. Lint, dust and other foreign
 matter can block the vents and limit the airflow.
- If the computer is to be operated within a separate enclosure, intake and exhaust ventilation must be provided on the enclosure, and the same operating guidelines listed above will still apply.

Temperature Range Operating: 5° to 35° C¹

Non-operating: -40° to 66° C

Relative Humidity Operating: 5% to 90% (non-condensing at ambient)

Non-operating: 5% to 90% (non-condensing at ambient)

Maximum Altitude Operating: 5000m

(unpressurized) Non-operating: 50000ft (15240 m)

1. Operating temperature is de-rated 1.0 deg C per 300 m (1000 ft) to 3000 m (10,000 ft) above sea level, no direct sustained sunlight. Maximum rate of change is 10 deg C/Hr. The upper limit may be limited by the type and number of options installed.

HP ProDesk 400 Desktop Mini G5 series

Eco-Label Certifications & declarations	labeled with one or more of these • IT ECO declaration • US ENERGY STAR® • EPEAT® 2019 registered where a http://www.epeat.net for registra party option store for solar gener • TCO Certified	applicable. EPEAT® registration variention status in your country*. Search ator accessories at http://www.hp.co	s by country. See keyword generator on HP's 3rd om/go/options.			
System Configuration	The configuration used for the Energy Consumption and Declared Noise Emissions data for the Desktop model is based on a Typically Configured Desktop.					
Energy Consumption (in accordance with US	115VAC, 60Hz	230VAC, 50Hz	100VAC, 60Hz			



ENERGY STAR® test method)				
Normal Operation (Short idle)	3.59 W	3.71	W	3.57 W
Normal Operation (Long idle)	3.28 W	3.28	W	3.25 W
Sleep	0.68 W	0.69	W	0.68 W
Off	0.62 W	0.63	W	0.62 W
	NOTE: Energy efficiency data lister model family. HP computers mark U.S. Environmental Protection Agfamily does not offer ENERGY STAFOR a typically configured PC feature. Microsoft Windows® operating sy	ked with the ENERGY ency (EPA) ENERGY AR® compliant confi uring a hard disk driv stem.	Y STAR® Logo a STAR® specifica gurations, then ve, a high efficion	re compliant with the applicable ations for computers. If a model energy efficiency data listed is
Heat Dissipation*	115VAC, 60Hz	230VAC	, 50Hz	100VAC, 50Hz
Normal Operation (Short idle)	12 BTU/hr	13 BT	J/hr	12 BTU/hr
Normal Operation (Long idle)	11 BTU/hr	11 BT	J/hr	11 BTU/hr
Sleep	2 BTU/hr	2 BTU	I/hr	2 BTU/hr
Off	2 BTU/hr	2 BTU	•	2 BTU/hr
<u> </u>	NOTE: Heat dissipation is calculat attained for one hour.			
Declared Noise				
Emissions	Sound Power		Sound Pressure	
(in accordance with ISO 7779 and ISO 9296)	(L _{WAd} , bels)			(L _{pAm} , decibels)
Typically Configured — Idle	2.7		17	
Fixed Disk – Random writes	2.7			17
Longevity and Upgrading	This product can be upgraded, po features and/or components cont Spare parts are available through production.	ained in the produc	t may include:	
Batteries	This battery(s) in this product con	nply with EU Directiv	ve 2006/66/EC	
	Batteries used in the product do r	ot contain:		
	Mercury greater than 1ppm by weight			
	Cadmium greater than 20ppm by	weight		
	Battery size: CR2032 (coin cell) Battery type: Lithium			
Additional Information	This product is in compliance wire 2011/65/EC. This HP product is designed to compliance wire 2002/96/EC. This product is in compliance wire and Toxic Enforcement Act of 1980. Plastics parts weighing over 250. This product contains 0% post-compliance wire 250. This product is 95.1% recycle-all.	omply with the Was th California Propos 86). grams used in the p consumer recycled p	te Electrical and ition 65 (State of the control of	d Electronic Equipment (WEEE) of California; Safe Drinking Wate ked per ISO11469 and ISO1043.

Packaging Materials	External:	PAPER/Corrugated	322 g
(vary by country)	Internal:	PLASTIC/EPE (Expanded Polyethylene)	33 g
		PLASTIC/Polyethylene low density	5 g
Material Usage	the HP Geneinttp://www. Asbestos Certain Azo Certain Bro Cadmium Chlorinated Formaldeh Halogenate Lead carbo Lead and Li Mercuric Ox Nickel — finicarried by th Ozone Dep Polybromir Polybromir Polychlorir Polychlorir Polychlorir Polyvinyl C	does not contain any of the following substance ral Specification for the Environment at hp.com/hpinfo/globalcitizenship/environment/p Colorants minated Flame Retardants – may not be used as definition of the Hydrocarbons definition of the Paraffins syde and Diphenyl Methanes nates and sulfates and compounds kide Batteries ishes must not be used on the external surface definition of the external s	s in excess of regulatory limits (refer to df/gse.pdf): flame retardants in plastics esigned to be frequently handled or
Packaging Usage	HP follows the Eliminate to the Eliminate to the Design pace to the Maximize to the Use readily to Reduce size	nese guidelines to decrease the environmental in the use of heavy metals such as lead, chromium, respectively. The use of ozone-depleting substances (ODS) in packaging materials for ease of disassembly. The use of post-consumer recycled content mater recyclable packaging materials such as paper and weight of packages to improve transportatively.	npact of product packaging: mercury and cadmium in packaging ackaging materials. rials in packaging materials. nd corrugated materials. ion fuel efficiency.
End-of-life Management and Recycling	recycle your sales office. manner. The EU WEEE each productinstructions instructions customers with Global Citize http://www.	3.hp.com/us/en/hp-information/environment/ec	to provide treatment information for ation (product disassembly tp://www.hp.com/go/recyclers. These tent facilities as well as HP OEM

http://www.hp.com/hpinfo/globalcitizenship/environment/pdf/PC_GBU_Product_Design_ISO_14K_
Certificate.pdf
and
http://www.hp.com/hpinfo/globalcitizenship/environment/pdf/cert.pdf

HP ProDesk 400 G6 Sma						
Eco-Label Certifications		This product has received or is in the process of being certified to the following approvals and may be				
& declarations	labeled with one or more of these marks:					
	IT ECO declaration					
	• US ENERGY STAR®					
	• EPEAT® 2019 registered where ap	plicable. EPEAT® registration var	ies by country. See			
	http://www.epeat.net for registration	on status in your country*. Searc	h keyword generator on HP's 3rd			
	party option store for solar generat	or accessories at http://www.hp	.com/go/options.			
	TCO Certified					
	*Based on US EPEAT® registration accor	rding to IEEE 1680.1-2018 EPEAT®. S	Status varies by country. Visit			
	http://www.epeat.net for more inform	mation				
Contain Configuration	The confirmation and fourth a Francis		in a Francisco and described			
System Configuration	The configuration used for the Ener		oise Emissions data for the			
F	Desktop model is based on a Typica	illy Configured Desktop.	T			
Energy Consumption						
(in accordance with US	115VAC, 60Hz	230VAC, 50Hz	100VAC, 60Hz			
ENERGY STAR® test	, i	,	,			
method)						
Normal Operation	10.7 W	10.2 W	10.6 W			
(Short idle)						
Normal Operation	9.2 W	9.3 W	9.5 W			
(Long idle)						
Sleep	0.7 W	0.7 W	0.7 W			
эксер	U.7 VV	U.7 VV	U.7 VV			
Off	0.6 W NOTE: Energy efficiency data listed model family. HP computers marke U.S. Environmental Protection Agen	0.6 W is for an ENERGY STAR® complia d with the ENERGY STAR® Logo a	0.6 W nt product if offered within the re compliant with the applicable			
	0.6 W NOTE: Energy efficiency data listed model family. HP computers marke U.S. Environmental Protection Agen family does not offer ENERGY STAR for a typically configured PC featuri	0.6 W is for an ENERGY STAR® compliant d with the ENERGY STAR® Logo a ncy (EPA) ENERGY STAR® specifica compliant configurations, then ng a hard disk drive, a high efficie	0.6 W In the product if offered within the re compliant with the applicable ations for computers. If a model energy efficiency data listed is			
Off	0.6 W NOTE: Energy efficiency data listed model family. HP computers marke U.S. Environmental Protection Agen family does not offer ENERGY STAR for a typically configured PC featuri Microsoft Windows® operating systems.	0.6 W is for an ENERGY STAR® complian d with the ENERGY STAR® Logo a ncy (EPA) ENERGY STAR® specifica compliant configurations, then ng a hard disk drive, a high efficionem.	0.6 W Int product if offered within the re compliant with the applicable ations for computers. If a model energy efficiency data listed is ency power supply, and a			
Off Heat Dissipation*	0.6 W NOTE: Energy efficiency data listed model family. HP computers marke U.S. Environmental Protection Agen family does not offer ENERGY STAR for a typically configured PC featuri	0.6 W is for an ENERGY STAR® compliant d with the ENERGY STAR® Logo a ncy (EPA) ENERGY STAR® specifica compliant configurations, then ng a hard disk drive, a high efficie	0.6 W In the product if offered within the re compliant with the applicable ations for computers. If a model energy efficiency data listed is			
Off	0.6 W NOTE: Energy efficiency data listed model family. HP computers marke U.S. Environmental Protection Agen family does not offer ENERGY STAR for a typically configured PC featuri Microsoft Windows® operating systems.	0.6 W is for an ENERGY STAR® complian d with the ENERGY STAR® Logo a ncy (EPA) ENERGY STAR® specifica compliant configurations, then ng a hard disk drive, a high efficionem.	0.6 W Int product if offered within the re compliant with the applicable ations for computers. If a model energy efficiency data listed is ency power supply, and a			
Off Heat Dissipation* Normal Operation	0.6 W NOTE: Energy efficiency data listed model family. HP computers marke U.S. Environmental Protection Agen family does not offer ENERGY STAR for a typically configured PC featuri Microsoft Windows® operating systems 115VAC, 60Hz 36 BTU/hr	0.6 W is for an ENERGY STAR® compliant d with the ENERGY STAR® Logo a ncy (EPA) ENERGY STAR® specifica compliant configurations, then ng a hard disk drive, a high efficit em. 230VAC, 50Hz 34 BTU/hr	0.6 W Interproduct if offered within the re compliant with the applicable ations for computers. If a model energy efficiency data listed is ency power supply, and a 100VAC, 60Hz 36 BTU/hr			
Off Heat Dissipation* Normal Operation (Short idle)	0.6 W NOTE: Energy efficiency data listed model family. HP computers marke U.S. Environmental Protection Agen family does not offer ENERGY STAR for a typically configured PC featuri Microsoft Windows® operating systems 115VAC, 60Hz	0.6 W is for an ENERGY STAR® compliant d with the ENERGY STAR® Logo a ncy (EPA) ENERGY STAR® specifica compliant configurations, then ng a hard disk drive, a high efficie em. 230VAC, 50Hz	0.6 W Int product if offered within the re compliant with the applicable ations for computers. If a model energy efficiency data listed is ency power supply, and a			
Heat Dissipation* Normal Operation (Short idle) Normal Operation (Long idle)	0.6 W NOTE: Energy efficiency data listed model family. HP computers marke U.S. Environmental Protection Agen family does not offer ENERGY STAR for a typically configured PC featuri Microsoft Windows® operating systems 115VAC, 60Hz 36 BTU/hr	0.6 W is for an ENERGY STAR® compliant d with the ENERGY STAR® Logo a ncy (EPA) ENERGY STAR® specifica compliant configurations, then ng a hard disk drive, a high efficit em. 230VAC, 50Hz 34 BTU/hr	0.6 W Interproduct if offered within the re compliant with the applicable ations for computers. If a model energy efficiency data listed is ency power supply, and a 100VAC, 60Hz 36 BTU/hr			
Heat Dissipation* Normal Operation (Short idle) Normal Operation (Long idle) Sleep	0.6 W NOTE: Energy efficiency data listed model family. HP computers marke U.S. Environmental Protection Agen family does not offer ENERGY STAR for a typically configured PC featuri Microsoft Windows® operating system 115VAC, 60Hz 36 BTU/hr 31 BTU/hr	0.6 W is for an ENERGY STAR® compliant d with the ENERGY STAR® Logo a ncy (EPA) ENERGY STAR® specifica compliant configurations, then ng a hard disk drive, a high efficie em. 230VAC, 50Hz 34 BTU/hr 2 BTU/hr	0.6 W Interproduct if offered within the product if offered within the re compliant with the applicable stions for computers. If a model energy efficiency data listed is ency power supply, and a 100VAC, 60Hz 36 BTU/hr 2 BTU/hr			
Heat Dissipation* Normal Operation (Short idle) Normal Operation (Long idle)	0.6 W NOTE: Energy efficiency data listed model family. HP computers marke U.S. Environmental Protection Agen family does not offer ENERGY STAR for a typically configured PC featuri Microsoft Windows® operating system 115VAC, 60Hz 36 BTU/hr 31 BTU/hr 2 BTU/hr 2 BTU/hr	0.6 W is for an ENERGY STAR® compliant with the ENERGY STAR® Logo a compliant configurations, then a hard disk drive, a high efficient. 230VAC, 50Hz 34 BTU/hr 2 BTU/hr 2 BTU/hr	0.6 W Interproduct if offered within the product if offered within the re compliant with the applicable ations for computers. If a model energy efficiency data listed is ency power supply, and a 100VAC, 60Hz 36 BTU/hr 2 BTU/hr 2 BTU/hr			
Heat Dissipation* Normal Operation (Short idle) Normal Operation (Long idle) Sleep	0.6 W NOTE: Energy efficiency data listed model family. HP computers marke U.S. Environmental Protection Agen family does not offer ENERGY STAR for a typically configured PC featuri Microsoft Windows® operating system 115VAC, 60Hz 36 BTU/hr 31 BTU/hr 2 BTU/hr 2 BTU/hr NOTE: Heat dissipation is calculated	0.6 W is for an ENERGY STAR® compliant with the ENERGY STAR® Logo a compliant configurations, then a hard disk drive, a high efficient. 230VAC, 50Hz 34 BTU/hr 2 BTU/hr 2 BTU/hr	0.6 W Interproduct if offered within the product if offered within the re compliant with the applicable stions for computers. If a model energy efficiency data listed is ency power supply, and a 100VAC, 60Hz 36 BTU/hr 2 BTU/hr 2 BTU/hr			
Heat Dissipation* Normal Operation (Short idle) Normal Operation (Long idle) Sleep	0.6 W NOTE: Energy efficiency data listed model family. HP computers marke U.S. Environmental Protection Agen family does not offer ENERGY STAR for a typically configured PC featuri Microsoft Windows® operating system 115VAC, 60Hz 36 BTU/hr 31 BTU/hr 2 BTU/hr 2 BTU/hr	0.6 W is for an ENERGY STAR® compliant with the ENERGY STAR® Logo a compliant configurations, then a hard disk drive, a high efficient. 230VAC, 50Hz 34 BTU/hr 2 BTU/hr 2 BTU/hr	0.6 W Interproduct if offered within the product if offered within the re compliant with the applicable ations for computers. If a model energy efficiency data listed is ency power supply, and a 100VAC, 60Hz 36 BTU/hr 2 BTU/hr 2 BTU/hr			
Heat Dissipation* Normal Operation (Short idle) Normal Operation (Long idle) Sleep Off	0.6 W NOTE: Energy efficiency data listed model family. HP computers marke U.S. Environmental Protection Agen family does not offer ENERGY STAR for a typically configured PC featuri Microsoft Windows® operating system 115VAC, 60Hz 36 BTU/hr 31 BTU/hr 2 BTU/hr 2 BTU/hr NOTE: Heat dissipation is calculated	0.6 W is for an ENERGY STAR® compliant with the ENERGY STAR® Logo a compliant configurations, then a hard disk drive, a high efficient. 230VAC, 50Hz 34 BTU/hr 2 BTU/hr 2 BTU/hr	0.6 W Interproduct if offered within the product if offered within the re compliant with the applicable ations for computers. If a model energy efficiency data listed is ency power supply, and a 100VAC, 60Hz 36 BTU/hr 2 BTU/hr 2 BTU/hr			
Heat Dissipation* Normal Operation (Short idle) Normal Operation (Long idle) Sleep Off Declared Noise Emissions	0.6 W NOTE: Energy efficiency data listed model family. HP computers marke U.S. Environmental Protection Agen family does not offer ENERGY STAR for a typically configured PC featuri Microsoft Windows® operating system 115VAC, 60Hz 36 BTU/hr 31 BTU/hr 2 BTU/hr 2 BTU/hr NOTE: Heat dissipation is calculated attained for one hour.	0.6 W is for an ENERGY STAR® compliant with the ENERGY STAR® Logo a compliant configurations, then a hard disk drive, a high efficient. 230VAC, 50Hz 34 BTU/hr 2 BTU/hr 2 BTU/hr	0.6 W Interpolate if offered within the recompliant with the applicable ations for computers. If a model energy efficiency data listed is ency power supply, and a 100VAC, 60Hz 36 BTU/hr 2 BTU/hr 2 BTU/hr 2 BTU/hr 2 SSUMING the service level is			
Heat Dissipation* Normal Operation (Short idle) Normal Operation (Long idle) Sleep Off Declared Noise Emissions (in accordance with	0.6 W NOTE: Energy efficiency data listed model family. HP computers marke U.S. Environmental Protection Agen family does not offer ENERGY STAR for a typically configured PC featuri Microsoft Windows® operating system 115VAC, 60Hz 36 BTU/hr 31 BTU/hr 2 BTU/hr 2 BTU/hr NOTE: Heat dissipation is calculated attained for one hour.	0.6 W is for an ENERGY STAR® compliant with the ENERGY STAR® Logo a compliant configurations, then a hard disk drive, a high efficient. 230VAC, 50Hz 34 BTU/hr 2 BTU/hr 2 BTU/hr	0.6 W Interpretation of the service level is a service level is service level is a servi			
Heat Dissipation* Normal Operation (Short idle) Normal Operation (Long idle) Sleep Off Declared Noise Emissions (in accordance with ISO 7779 and ISO 9296)	0.6 W NOTE: Energy efficiency data listed model family. HP computers marke U.S. Environmental Protection Agen family does not offer ENERGY STAR for a typically configured PC featuri Microsoft Windows® operating system 115VAC, 60Hz 36 BTU/hr 31 BTU/hr 2 BTU/hr 2 BTU/hr NOTE: Heat dissipation is calculated attained for one hour. Sound Power (LwAd, bels)	0.6 W is for an ENERGY STAR® compliant with the ENERGY STAR® Logo a compliant configurations, then a hard disk drive, a high efficient. 230VAC, 50Hz 34 BTU/hr 2 BTU/hr 2 BTU/hr	0.6 W Interproduct if offered within the recompliant with the applicable ations for computers. If a model energy efficiency data listed is ency power supply, and a 100VAC, 60Hz 36 BTU/hr 2 BTU/hr 2 BTU/hr 2 BTU/hr 2 BTU/hr Sssuming the service level is Sound Pressure (LpAm, decibels)			
Heat Dissipation* Normal Operation (Short idle) Normal Operation (Long idle) Sleep Off Declared Noise Emissions (in accordance with ISO 7779 and ISO 9296) Typically Configured —	0.6 W NOTE: Energy efficiency data listed model family. HP computers marke U.S. Environmental Protection Agen family does not offer ENERGY STAR for a typically configured PC featuri Microsoft Windows® operating system 115VAC, 60Hz 36 BTU/hr 31 BTU/hr 2 BTU/hr 2 BTU/hr NOTE: Heat dissipation is calculated attained for one hour.	0.6 W is for an ENERGY STAR® compliant with the ENERGY STAR® Logo a compliant configurations, then a hard disk drive, a high efficient. 230VAC, 50Hz 34 BTU/hr 2 BTU/hr 2 BTU/hr	0.6 W Interpolate if offered within the recompliant with the applicable ations for computers. If a model energy efficiency data listed is ency power supply, and a 100VAC, 60Hz 36 BTU/hr 2 BTU/hr 2 BTU/hr 2 BTU/hr 2 SSUMING the service level is			
Heat Dissipation* Normal Operation (Short idle) Normal Operation (Long idle) Sleep Off Declared Noise Emissions (in accordance with ISO 7779 and ISO 9296) Typically Configured — Idle	0.6 W NOTE: Energy efficiency data listed model family. HP computers marke U.S. Environmental Protection Agen family does not offer ENERGY STAR for a typically configured PC featuri Microsoft Windows® operating system 115VAC, 60Hz 36 BTU/hr 31 BTU/hr 2 BTU/hr 2 BTU/hr 2 BTU/hr NOTE: Heat dissipation is calculated attained for one hour. Sound Power (LwAd, bels)	0.6 W is for an ENERGY STAR® compliant with the ENERGY STAR® Logo a compliant configurations, then a hard disk drive, a high efficient. 230VAC, 50Hz 34 BTU/hr 2 BTU/hr 2 BTU/hr	0.6 W Int product if offered within the re compliant with the applicable ations for computers. If a model energy efficiency data listed is ency power supply, and a 100VAC, 60Hz 36 BTU/hr 2 BTU/hr 2 BTU/hr 2 BTU/hr 2 BTU/hr 2 SSSUMING THE SERVICE LEVEL IS Sound Pressure (LpAm, decibels)			
Heat Dissipation* Normal Operation (Short idle) Normal Operation (Long idle) Sleep Off Declared Noise Emissions (in accordance with ISO 7779 and ISO 9296) Typically Configured – Idle Fixed Disk – Random	0.6 W NOTE: Energy efficiency data listed model family. HP computers marke U.S. Environmental Protection Agen family does not offer ENERGY STAR for a typically configured PC featuri Microsoft Windows® operating system 115VAC, 60Hz 36 BTU/hr 31 BTU/hr 2 BTU/hr 2 BTU/hr NOTE: Heat dissipation is calculated attained for one hour. Sound Power (LwAd, bels)	0.6 W is for an ENERGY STAR® compliant with the ENERGY STAR® Logo a compliant configurations, then a hard disk drive, a high efficient. 230VAC, 50Hz 34 BTU/hr 2 BTU/hr 2 BTU/hr	0.6 W Interproduct if offered within the recompliant with the applicable ations for computers. If a model energy efficiency data listed is ency power supply, and a 100VAC, 60Hz 36 BTU/hr 2 BTU/hr 2 BTU/hr 2 BTU/hr 2 BTU/hr Sssuming the service level is Sound Pressure (LpAm, decibels)			
Heat Dissipation* Normal Operation (Short idle) Normal Operation (Long idle) Sleep Off Declared Noise Emissions (in accordance with ISO 7779 and ISO 9296) Typically Configured — Idle	0.6 W NOTE: Energy efficiency data listed model family. HP computers marke U.S. Environmental Protection Agen family does not offer ENERGY STAR for a typically configured PC featuri Microsoft Windows® operating system 115VAC, 60Hz 36 BTU/hr 31 BTU/hr 2 BTU/hr 2 BTU/hr 2 BTU/hr NOTE: Heat dissipation is calculated attained for one hour. Sound Power (LwAd, bels)	0.6 W is for an ENERGY STAR® compliant d with the ENERGY STAR® Logo a new (EPA) ENERGY STAR® specificates of compliant configurations, then ng a hard disk drive, a high efficient. 230VAC, 50Hz 34 BTU/hr 31 BTU/hr 2 BTU/hr 2 BTU/hr d based on the measured watts, a	0.6 W Interproduct if offered within the recompliant with the applicable ations for computers. If a model energy efficiency data listed is ency power supply, and a 100VAC, 60Hz 36 BTU/hr 2 BTU/hr 2 BTU/hr 2 BTU/hr 2 BTU/hr 2 Sound Pressure (LpAm, decibels) 23			

	• 3 USB ports						
	• 1 PC card sl						
	• 1 ExpressCa	ard/54 slot					
	• 1 IEEE 1394	Port					
	• 2 SODIMM r	nemory slots					
	 Optional ex 	pansion base docking station					
	• 1 multi-bay	ll storage port					
	Interchange	• Interchangeable HDD					
	production.	re available throughout the warranty period and or f					
Batteries	This battery(s) in this product comply with EU Directive 2006/66/I	EC				
	Batteries use	ed in the product do not contain:					
		ter than 1ppm by weight					
		eater than 20ppm by weight					
	Battery size:	CR2032 (coin cell)					
	Battery type:	Lithium					
Additional Information	This produce	t is in compliance with the Restrictions of Hazardous	Substances (RoHS) directive -				
	2011/65/EC.						
	This HP pro	duct is designed to comply with the Waste Electrical	and Electronic Equipment (WEEE)				
	Directive – 20						
	This produce	t is in compliance with California Proposition 65 (Sta	te of California; Safe Drinking Water				
	and Toxic En	forcement Act of 1986).					
	 Plastics par 	ts weighing over 25 grams used in the product are m	arked per ISO11469 and ISO1043.				
		t contains 0% post-consumer recycled plastic (by wt					
	This produce	t is 95.1% recycle-able when properly disposed of at	end of life.				
Daaleasina Mataviala	Fortament	DADED/Communicated	270 -				
Packaging Materials (vary by country)	External:	PAPER/Corrugated	378 g				
(vary by country)	Internal:	PLASTIC/EPE (Expanded Polyethylene)	1170 g				
Material Hears	This are duet	PLASTIC/Polyethylene low density	17 g				
Material Usage	•	does not contain any of the following substances in e	excess or regulatory limits (refer to				
		al Specification for the Environment at np.com/hpinfo/globalcitizenship/environment/pdf/g	so pdf):				
	• Asbestos	ip.com/ripinio/globalcitizeriship/environinent/pui/g	se.pui).				
	Certain Azo	Colorante					
			as retardants in plactics				
		minated Flame Retardants – may not be used as flam	ie retardants in plastics				
	• Cadmium	Hydrocarbons					
	Chlorinated	<u> </u>					
	Formaldeh						
		d Diphenyl Methanes					
		nates and sulfates					
		ead compounds					
		ide Batteries					
		shes must not be used on the external surface design	ned to be frequently handled or				
	carried by the	_					
		eting Substances					
		ated Biphenyls (PBBs)					
		ated Biphenyl Ethers (PBBEs)					
		ated Biphenyl Oxides (PBBOs)					
		ated Biphenyl (PCB)					
		ated Terphenyls (PCT)					
	POINTING	ared reminenvis (PCT)					



Standard Features and Configurable Components (availability may vary by country)

	 Polyvinyl Chloride (PVC) – except for wires and cables, and certain retail packaging has been voluntarily removed from most applications. Radioactive Substances Tributyl Tin (TBT), Triphenyl Tin (TPT), Tributyl Tin Oxide (TBTO)
Packaging Usage	HP follows these guidelines to decrease the environmental impact of product packaging: • Eliminate the use of heavy metals such as lead, chromium, mercury and cadmium in packaging materials. • Eliminate the use of ozone-depleting substances (ODS) in packaging materials. • Design packaging materials for ease of disassembly.
End-of-life Management and Recycling	 Maximize the use of post-consumer recycled content materials in packaging materials. Use readily recyclable packaging materials such as paper and corrugated materials. Reduce size and weight of packages to improve transportation fuel efficiency. Plastic packaging materials are marked according to ISO 11469 and DIN 6120 standards. HP Inc. offers end-of-life HP product return and recycling programs in many geographic areas. To recycle your product, please go to: http://www.hp.com/go/reuse-recycle or contact your nearest HP
	sales office. Products returned to HP will be recycled, recovered or disposed of in a responsible manner. The EU WEEE directive (2002/95/EC) requires manufacturers to provide treatment information for each product type for use by treatment facilities. This information (product disassembly instructions) is posted on the Hewlett Packard web site at: http://www.hp.com/go/recyclers. These instructions may be used by recyclers and other WEEE treatment facilities as well as HP OEM customers who integrate and re-sell HP equipment.
	Global Citizenship Report http://www.hp.com/hpinfo/globalcitizenship/gcreport/index.html Eco-label certifications http://www8.hp.com/us/en/hp-information/environment/ecolabels.html ISO 14001 certificates: http://www.hp.com/hpinfo/globalcitizenship/environment/pdf/PC_GBU_Product_Design_ISO_14K_ Certificate.pdf and http://www.hp.com/hpinfo/globalcitizenship/environment/pdf/cert.pdf

HP ProDesk 400 G6 Microtower Business

Eco-Label Certifications	This product has received or is in	the process of being certified to the	following approvals and may be				
& declarations	labeled with one or more of these marks:						
	• IT ECO declaration						
	• US ENERGY STAR®						
		applicable. EPEAT® registration vari					
	http://www.epeat.net for registra	ation status in your country*. Searcl	n keyword generator on HP's 3rd				
	party option store for solar generTCO Certified	rator accessories at http://www.hp.	com/go/options.				
	*Based on US EPEAT® registration acc http://www.epeat.net for more inf	cording to IEEE 1680.1-2018 EPEAT®. S formation.	tatus varies by country. Visit				
System Configuration	The configuration used for the En Desktop model is based on a Typi	nergy Consumption and Declared No ically Configured Desktop.	ise Emissions data for the				
Energy Consumption (in accordance with US ENERGY STAR® test	115VAC, 60Hz	230VAC, 50Hz	100VAC, 60Hz				
method)							
Normal Operation							

	•	'					
Normal Operation (Long idle)	14.66 W		14.82	2 W	14.67 W		
Sleep		0.90 W	0.82	W	0.91 W		
Off		0.61 W	0.59		0.62 W		
	model family U.S. Environ family does for a typicall Microsoft Wi	y. HP computers mark mental Protection Ago not offer ENERGY STA y configured PC featu ndows® operating sys	eed with the ENERG ency (EPA) ENERGY R® compliant confi ring a hard disk dri stem.	Y STAR® Logo are of STAR® specification gurations, then en ve, a high efficienc	product if offered within the compliant with the applicable ons for computers. If a model ergy efficiency data listed is y power supply, and a		
Heat Dissipation*	115	SVAC, 60Hz	230VAC	, 50Hz	100VAC, 60Hz		
Normal Operation (Short idle)	53.	81 BTU/hr	53.85 B	TU/hr	53.77 BTU/hr		
Normal Operation (Long idle)		16 BTU/hr	50.70 B		50.18 BTU/hr		
Sleep		11 BTU/hr	2.81 B1		3.14 BTU/hr		
Off		09 BTU/hr	2.04 B1		2.13 BTU/hr		
	NOTE: Heat dissipation is calculated based on the measured watts, assuming the service level is attained for one hour.						
Declared Noise Emissions (in accordance with ISO 7779 and ISO 9296)	Sound Power (L _{WAd} , bels)			Sound Pressure (L _{pAm} , decibels)			
Typically Configured — Idle	3.4				25		
Fixed Disk – Random writes	3.6			26			
Longevity and Upgrading	This product can be upgraded, possibly extending its useful life by several years. Upgradeable features and/or components contained in the product may include: Spare parts are available throughout the warranty period and or for up to "5" years after the end of production.						
Batteries	This battery(s) in this product comply with EU Directive 2006/66/EC Batteries used in the product do not contain: Mercury greater than 1ppm by weight Cadmium greater than 20ppm by weight Battery size: CR2032 (coin cell) Battery type: Lithium						
Additional Information	 This product is in compliance with the Restrictions of Hazardous Substances (RoHS) directive - 2011/65/EC. This HP product is designed to comply with the Waste Electrical and Electronic Equipment (WEEE) Directive – 2002/96/EC. This product is in compliance with California Proposition 65 (State of California; Safe Drinking Water and Toxic Enforcement Act of 1986). Plastics parts weighing over 25 grams used in the product are marked per ISO11469 and ISO1043. This product contains 0% post-consumer recycled plastic (by wt.) This product is 95.1% recycle-able when properly disposed of at end of life. 						
Packaging Materials	External:	PAPER/paperboard	1		1272 g		
(vary by country)		PAPER/Paper					
(vary by country)		FAFEN/Faber			250 g		

Standard Features and Configurable Components (availability may vary by country) Material Usage This product does not contain any of the following substances in excess of regulatory limits (refer to the HP General Specification for the Environment at http://www.hp.com/hpinfo/globalcitizenship/environment/pdf/gse.pdf): Asbestos Certain Azo Colorants • Certain Brominated Flame Retardants – may not be used as flame retardants in plastics • Cadmium Chlorinated Hydrocarbons Chlorinated Paraffins Formaldehvde Halogenated Diphenyl Methanes Lead carbonates and sulfates Lead and Lead compounds Mercuric Oxide Batteries • Nickel – finishes must not be used on the external surface designed to be frequently handled or carried by the user. • Ozone Depleting Substances Polybrominated Biphenyls (PBBs) Polybrominated Biphenyl Ethers (PBBEs) Polybrominated Biphenyl Oxides (PBBOs) Polychlorinated Biphenyl (PCB) Polychlorinated Terphenyls (PCT) Polyvinyl Chloride (PVC) – except for wires and cables, and certain retail packaging has been voluntarily removed from most applications. Radioactive Substances • Tributyl Tin (TBT), Triphenyl Tin (TPT), Tributyl Tin Oxide (TBTO) **Packaging Usage** HP follows these quidelines to decrease the environmental impact of product packaging:

- Eliminate the use of heavy metals such as lead, chromium, mercury and cadmium in packaging materials.
- Eliminate the use of ozone-depleting substances (ODS) in packaging materials.
- Design packaging materials for ease of disassembly.
- Maximize the use of post-consumer recycled content materials in packaging materials.
- Use readily recyclable packaging materials such as paper and corrugated materials.
- Reduce size and weight of packages to improve transportation fuel efficiency.
- Plastic packaging materials are marked according to ISO 11469 and DIN 6120 standards.

End-of-life Management and Recycling

HP Inc. offers end-of-life HP product return and recycling programs in many geographic areas. To recycle your product, please go to: http://www.hp.com/go/reuse-recycle or contact your nearest HP sales office. Products returned to HP will be recycled, recovered or disposed of in a responsible manner.

The EU WEEE directive (2002/95/EC) requires manufacturers to provide treatment information for each product type for use by treatment facilities. This information (product disassembly instructions) is posted on the Hewlett Packard web site at: http://www.hp.com/go/recyclers. These instructions may be used by recyclers and other WEEE treatment facilities as well as HP OEM customers who integrate and re-sell HP equipment.

Global Citizenship Report

http://www.hp.com/hpinfo/globalcitizenship/gcreport/index.html

Eco-label certifications

http://www8.hp.com/us/en/hp-information/environment/ecolabels.html

ISO 14001 certificates:

http://www.hp.com/hpinfo/globalcitizenship/environment/pdf/PC_GBU_Product_Design_ISO_14K_Certificate.pdf

and

http://www.hp.com/hpinfo/globalcitizenship/environment/pdf/cert.pdf



Standard Features and Configurable Components (availability may vary by country)

HP ProOne 400 G5 23.8" All-in-One Business PC

& declarations la • • • h p • System Configuration T	This product has received or is in the abeled with one or more of these mediated with one of the series of	plicable. EPEAT® ron status in your or accessories at ding to IEEE 1680.1 mation. gy Consumption a ally Configured December 230VAC,	registration varies country*. Search k http://www.hp.co 1-2018 EPEAT®. State and Declared Noise esktop".	s by country. See keyword generator on HP's 3rd om/go/options. tus varies by country. Visit		
System Configuration Energy Consumption (in accordance with US ENERGY STAR® test method) Normal Operation (Short idle) Normal Operation (Long idle) Sleep Off	The configuration used for the Energ Desktop model is based on a "Typica" 115VAC, 60Hz	gy Consumption a ally Configured Do 230VAC,	esktop".			
Energy Consumption (in accordance with US ENERGY STAR® test method) Normal Operation (Short idle) Normal Operation (Long idle) Sleep Off	115VAC, 60Hz	230VAC,		100VAC, 60Hz		
(Short idle) Normal Operation (Long idle) Sleep Off	24.5 W					
(Long idle) Sleep Off	I	24.2 W		23.9 W		
Off	13.1	13.6 W		12.3 W		
Off	4.03 W	4.16 W		4.14 W		
	0.90 W			0.95 W		
fe	U.S. Environmental Protection Agency (EPA) ENERGY STAR® specifications for computers. If a model family does not offer ENERGY STAR® compliant configurations, then energy efficiency data listed is for a typically configured PC featuring a hard disk drive, a high efficiency power supply, and a Microsoft Windows® operating system. 115VAC, 60Hz 230VAC, 50Hz 100VAC, 60Hz					
Normal Operation (Short idle)	84 BTU/hr	83 BTI	J/hr	85 BTU/hr		
Normal Operation (Long idle)	44 BTU/hr	46 BTU/hr		42 BTU/hr		
Sleep	13 BTU/hr	14 BTU/hr		14 BTU/hr		
Off	3 BTU/hr	3 BTU/hr		3 BTU/hr		
N a	NOTE: Heat dissipation is calculated based on the measured watts, assuming the service level is attained for one hour.					
Declared Noise Emissions (in accordance with ISO 7779 and ISO 9296)	Sound Power (L _{WAd} , bels)	_	Sound Pressure (L _{pAm} , decibels)			
Typically Configured – Idle	2.8		16			
Fixed Disk – Random writes	3.6		23			
Longevity and Upgrading T fo	This product can be upgraded, possibly extending its useful life by several years. Upgradeable features and/or components contained in the product may include: Spare parts are available throughout the warranty period and or for up to "5" years after the end of production.					
	This battery(s) in this product comp	lv with EU Directiv	ve 2006/66/EC			



	Batteries used in the product do not contain: Mercury greater than 1ppm by weight Cadmium greater than 20ppm by weight Battery size: CR2032 (coin cell)					
Additional Information	Battery type: Lithium This product is in compliance with the Restrictions of Hazardous Substances (RoHS) directive - 2011/65/EC. This HP product is designed to comply with the Waste Electrical and Electronic Equipment (WEEE) Directive - 2002/96/EC. This product is in compliance with California Proposition 65 (State of California; Safe Drinking Water and Toxic Enforcement Act of 1986). Plastics parts weighing over 25 grams used in the product are marked per ISO11469 and ISO1043. This product contains 0% post-consumer recycled plastic (by wt.) This product is 95.1% recycle-able when properly disposed of at end of life.					
Packaging Materials	External:	PAPER/Corrugated	1480 g			
(vary by country)	Internal:	PLASTIC/EPE (Expanded Polyethylene)	560 g			
Material Usage		PLASTIC/Polyethylene low density	41 g			
	This product does not contain any of the following substances in excess of regulatory limits (refer to the HP General Specification for the Environment at http://www.hp.com/hpinfo/globalcitizenship/environment/pdf/gse.pdf): Asbestos Certain Azo Colorants Certain Brominated Flame Retardants – may not be used as flame retardants in plastics Cadmium Chlorinated Hydrocarbons Chlorinated Paraffins Formaldehyde Halogenated Diphenyl Methanes Lead carbonates and sulfates Lead and Lead compounds Mercuric Oxide Batteries Nickel – finishes must not be used on the external surface designed to be frequently handled or carried by the user. Ozone Depleting Substances Polybrominated Biphenyls (PBBs) Polybrominated Biphenyl Ethers (PBBEs) Polybrominated Biphenyl (PCB) Polychlorinated Terphenyls (PCT) Polyvinyl Chloride (PVC) – except for wires and cables, and certain retail packaging has been voluntarily removed from most applications. Radioactive Substances Tributyl Tin (TBT), Triphenyl Tin (TPT), Tributyl Tin Oxide (TBTO)					

Standard Features and Configurable Components (availability may vary by country)

Packaging Usage

HP follows these guidelines to decrease the environmental impact of product packaging:

- Eliminate the use of heavy metals such as lead, chromium, mercury and cadmium in packaging materials.
- Eliminate the use of ozone-depleting substances (ODS) in packaging materials.
- Design packaging materials for ease of disassembly.
- Maximize the use of post-consumer recycled content materials in packaging materials.
- Use readily recyclable packaging materials such as paper and corrugated materials.
- Reduce size and weight of packages to improve transportation fuel efficiency.
- Plastic packaging materials are marked according to ISO 11469 and DIN 6120 standards.

End-of-life Management and Recycling

HP Inc. offers end-of-life HP product return and recycling programs in many geographic areas. To recycle your product, please go to: http://www.hp.com/go/reuse-recycle or contact your nearest HP sales office. Products returned to HP will be recycled, recovered or disposed of in a responsible manner.

The EU WEEE directive (2002/95/EC) requires manufacturers to provide treatment information for each product type for use by treatment facilities. This information (product disassembly instructions) is posted on the Hewlett Packard web site at: http://www.hp.com/go/recyclers. These instructions may be used by recyclers and other WEEE treatment facilities as well as HP OEM customers who integrate and re-sell HP equipment.

Global Citizenship Report

http://www.hp.com/hpinfo/globalcitizenship/gcreport/index.html

Eco-label certifications

http://www8.hp.com/us/en/hp-information/environment/ecolabels.html

ISO 14001 certificates:

http://www.hp.com/hpinfo/globalcitizenship/environment/pdf/PC_GBU_Product_Design_ISO_14K_Certificate.pdf

and

http://www.hp.com/hpinfo/globalcitizenship/environment/pdf/cert.pdf

HP ProOne 400 G5 20.0-in All-in-One Business PC

Eco-Label Certifications & declarations

This product has received or is in the process of being certified to the following approvals and may be labeled with one or more of these marks:

- IT ECO declaration
- US ENERGY STAR®
- EPEAT® 2019 registered where applicable. EPEAT® registration varies by country. See http://www.epeat.net for registration status in your country*. Search keyword generator on HP's 3rd party option store for solar generator accessories at http://www.hp.com/go/options.
- TCO Certified

*Based on US EPEAT® registration according to IEEE 1680.1-2018 EPEAT®. Status varies by country. Visit http://www.epeat.net for more information.

System Configuration

The configuration used for the Energy Consumption and Declared Noise Emissions data for the Desktop model is based on a "Typically Configured Desktop".

Energy Consumption (in accordance with US ENERGY STAR® test method)	115VAC, 60Hz	230VAC, 50Hz	100VAC, 60Hz
Normal Operation (Short idle)	21.1 W	21.1 W	20.7 W



Standard Features and Configurable Components (availability may vary by country)

Normal Operation (Long		10.5 W	10.7	W	10.2 W
idle) Sleep		0.97 W	1.2 \	۸/	0.96 W
Off		0.77 W	0.7		0.78 W
	model family U.S. Environ family does for a typicall Microsoft Wi	y. HP computers mark mental Protection Ago not offer ENERGY STA y configured PC featu ndows® operating sys	ked with the ENERGY (ency (EPA) ENERGY (R® compliant config Iring a hard disk driv stem.	' STAR® Logo are STAR® specification gurations, then en e, a high efficience	product if offered within the compliant with the applicable ons for computers. If a model tergy efficiency data listed is by power supply, and a
Heat Dissipation*	115	VAC, 60Hz	230VAC,	50Hz	100VAC, 60Hz
Normal Operation (Short idle)	7	2 BTU/hr	72 BTL	J/hr	70 BTU/hr
Normal Operation (Long idle)	3	6 BTU/hr	36 BTL	J/hr	35 BTU/hr
Sleep		BTU/hr	4 BTU		3 BTU/hr
Off		BTU/hr	2 BTU		2 BTU/hr
	NOTE: Heat of attained for		ed based on the me	asured watts, ass	uming the service level is
Declared Noise Emissions (in accordance with ISO 7779 and ISO 9296)				ound Pressure (L _{pAm} , decibels)	
Typically Configured – Idle	2.7		15		
Fixed Disk – Random writes		3.5			23
Longevity and Upgrading	This product can be upgraded, possibly extending its useful life by several years. Upgradeable features and/or components contained in the product may include: Spare parts are available throughout the warranty period and or for up to "5" years after the end of production.				
Batteries	This battery(s) in this product comply with EU Directive 2006/66/EC Batteries used in the product do not contain: Mercury greater than 1ppm by weight Cadmium greater than 20ppm by weight Battery size: CR2032 (coin cell) Battery type: Lithium				
Additional Information	2011/65/EC. • This HP pro Directive – 2 • This product and Toxic En • Plastics pa • This product	oduct is designed to co 002/96/EC. ct is in compliance wit forcement Act of 198	omply with the Was th California Proposi 6). grams used in the pi onsumer recycled p	te Electrical and E ition 65 (State of o roduct are marked lastic (by wt.)	tances (RoHS) directive - lectronic Equipment (WEEE) California; Safe Drinking Wate d per ISO11469 and ISO1043. of life.
Packaging Materials	External:	PAPER/Corrugated	<u> </u>		1307 g
(vary by country)	Internal:		anded Polyethylene)		440 g
	PLASTIC/Polyethylene low density 41 g				

Standard Features and Configurable Components (availability may vary by country)

Material Usage	This product does not contain any of the following substances in excess of regulatory limits (refer to the HP General Specification for the Environment at
	http://www.hp.com/hpinfo/globalcitizenship/environment/pdf/gse.pdf):
	• Asbestos
	Certain Azo Colorants
	• Certain Brominated Flame Retardants – may not be used as flame retardants in plastics
	• Cadmium
	Chlorinated Hydrocarbons
	Chlorinated Paraffins
	• Formaldehyde
	Halogenated Diphenyl Methanes Lead saybonates and sulfates.
	Lead carbonates and sulfatesLead and Lead compounds
	Mercuric Oxide Batteries
	Nickel – finishes must not be used on the external surface designed to be frequently handled or
	carried by the user.
	Ozone Depleting Substances
	Polybrominated Biphenyls (PBBs)
	Polybrominated Biphenyl Ethers (PBBEs)
	Polybrominated Biphenyl Oxides (PBBOs)
	Polychlorinated Biphenyl (PCB)
	Polychlorinated Terphenyls (PCT)
	• Polyvinyl Chloride (PVC) — except for wires and cables, and certain retail packaging has been
	voluntarily removed from most applications.
	• Radioactive Substances
	• Tributyl Tin (TBT), Triphenyl Tin (TPT), Tributyl Tin Oxide (TBTO)
Packaging Usage	HP follows these guidelines to decrease the environmental impact of product packaging:
	• Eliminate the use of heavy metals such as lead, chromium, mercury and cadmium in packaging materials.
	• Eliminate the use of ozone-depleting substances (ODS) in packaging materials.
	Design packaging materials for ease of disassembly.
	Maximize the use of post-consumer recycled content materials in packaging materials.
	Use readily recyclable packaging materials such as paper and corrugated materials.
	Reduce size and weight of packages to improve transportation fuel efficiency.
	 Plastic packaging materials are marked according to ISO 11469 and DIN 6120 standards.
End-of-life Management and Recycling	HP Inc. offers end-of-life HP product return and recycling programs in many geographic areas. To recycle your product, please go to: http://www.hp.com/go/reuse-recycle or contact your nearest HP sales office. Products returned to HP will be recycled, recovered or disposed of in a responsible manner.
	The EU WEEE directive (2002/95/EC) requires manufacturers to provide treatment information for each product type for use by treatment facilities. This information (product disassembly instructions) is posted on the Hewlett Packard web site at: http://www.hp.com/go/recyclers. These instructions may be used by recyclers and other WEEE treatment facilities as well as HP OEM customers who integrate and re-sell HP equipment.
HP Inc. Corporate	For more information about HP's commitment to the environment:
Environmental	
Information	Global Citizenship Report
	http://www.hp.com/hpinfo/globalcitizenship/gcreport/index.html
	Eco-label certifications
	http://www8.hp.com/us/en/hp-information/environment/ecolabels.html
	ISO 14001 certificates:

Standard Features and Configurable Components (availability may vary by country)

http://www.hp.com/hpinfo/globalcitizenship/environment/pdf/PC_GBU_Product_Design_ISO_14K_ Certificate.pdf and http://www.hp.com/hpinfo/globalcitizenship/environment/pdf/cert.pdf



Standard Features and Configurable Components (availability may vary by country)

SERVICE AND SUPPORT

On-site Warranty¹: Three-year (3-3-3) or one-year (1-1-1) limited warranty delivers three years or one year of on-site, next business day² service for parts and labor and includes free support 24 x 7³. Three-year onsite and labor are not available in all countries. Service offers terms up to 5 years by choosing an optional HP Care Pack. To choose the right level of service for your HP product, visit HP Care Pack Central: http://www.hp.com/go/cpc.⁴

- 1. Terms and conditions may vary by country. Certain restrictions and exclusions apply. Other warranty variations may be offered in your region.
- 2. On-site service may be provided pursuant to a service contract between HP and an authorized HP third-party provider, and is not available in certain countries. Global service response times are based on commercially reasonable best effort and may vary by country.
- 3. Technical telephone support applies only to HP-configured and third-party HP qualified hardware and software. Toll-free calling and 24 x 7 support may not be available in some countries.
- 4. Service levels and response times for HP Care Packs may vary depending on your geographic location. Service starts on date of hardware purchase. Restrictions and limitations apply. For details, visit www.hp.com/go/cpc. HP services are governed by the applicable HP terms and conditions of service provided or indicated to Customer at the time of purchase. Customer may have additional statutory rights according to applicable local laws, and such rights are not in any way affected by the HP terms and conditions of service or the HP Limited Warranty provided with your HP Product.



Technical Specifications - Processors

PROCESSORS

Intel® 9th/8th Generation Core™ Processors

All HP ProDesk & ProOne 400 Business PC models featuring this technology include processors that are part of the Intel® Stable Image Platform Program (SIPP) designed to ensure the stability promise inherent in the value proposition of the HP ProDesk and ProOne 400 Business PC.

Intel® Advanced Management Technology (AMT) v12¹ – An advanced set of remote management features and functionality which provides network administrators the latest and most effective tools to remotely discover, heal, and protect networked client systems regardless of the system's health or power state. AMT 12 includes the following advanced management functions:

- Support for configuration of Intel® AMT 12.0 new capabilities
- No reset after provisioning
- Support changes to BIOS table 130
- Support for Microsoft Windows Server 2012 R2
- Support for New Microsoft SQL Server Versions including Standard and Enterprise editions
- Support for Intel[®] SSD Prop 2500 Series
- Support for Intel® Enterprise Digital Fence
- The Platform Discovery Utility can now discover these additional Intel® products:
- Intel® SSD Pro 2500 Series; Enterprise Digital Fence
- Intel® Identity Protection Technology with One Time Password; Public Key Infrastructure; Multi Factor Authentication
- Intel® Identity Protection Technology with Intel® WiGig
- New Profile Editor and Profile Editor Plugin Interface
- New Required Permissions for Solutions Framework

1. Intel® Active Management Technology requires an Intel® AMT-enabled chipset, network hardware and software, as well as connection with a power source and a corporate network connection. Setup requires configuration by the purchaser and may require scripting with the management console or further integration into existing security frameworks to enable certain functionality. It may also require modifications of implementation of new business processes.



Technical Specifications – Display Panel Specifications

DISPLAY PANEL SPECIFICATIONS¹

HP ProOne 400 G5 AIO PC

23.8" diagonal IPS widescreen WLED backlit anti-glare LCD (1920 x 1080)

Non-touch or optional touch

Projected Capacitive Touch supports up to 10 touch-points

Type IPS WLED Backlit LCD
Active area (mm) 527.04 x 296.46
Native Resolution (HxV) 1920 x 1080

Refresh Rate 60 Hz @ 1920 x 1080

Aspect ratio 16:9

Pixel pitch (HxV)(mm) 0.2745 x 0.2745

Contrast ratio (typical)1000:1Brightness (typical)250nitsViewing angle (typical) (HxV)178° x 178°

Backlight lamp life (to half brightness) 30,000 hours minimum

Color support Up to 16.7 million colors with the use of FRC technology

Color gamut (typical) Anti-glareNTSC 72%
Yes

Response Time 14ms (typical)
Default color temperature Warm (6500K)

20.0" diagonal TN widescreen WLED backlit anti-glare LCD (1600 x 900) Non-touch

Type TN WLED Backlit LCD
Active area (mm) 442.8 x 249.075
Native Resolution (HxV) 1600 x 900

Refresh Rate 60 Hz @ 1600 x 900

Aspect ratio 16:9

Pixel pitch (HxV)(mm) 0.276 x 0.276

Contrast ratio (typical) 1000:1

Brightness (typical) 250nits

Viewing angle (typical) (HxV) 170° x 160°

Backlight lamp life (to half brightness) 30,000 hours minimum

Color support Up to 16.7 million colors with the use of FRC technology

Color gamut (typical) NTSC 72%
Anti-glare Yes

Response Time 5ms (typical)

Default color temperature Warm (6500K)

1. All specifications represent the typical specifications provided by HP's component manufacturers; actual performance may vary either higher or lower.



Technical Specifications – All-in-One Stand Specifications

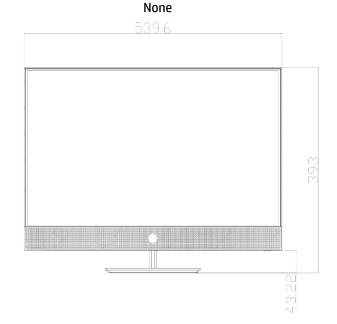
ALL-IN-ONE STAND SPECIFICATIONS

HP ProOne 400 G5 23.8-inch All-in-One

Cantilever Stand (Fixed Height Tilt Stand)

Tilt Angle Rotation (Swivel) -5° to +20° None

Pivot



Adjustable Height Stand

Height Adjustment (Landscape Mode)

Height Adjustment (Portrait Mode)

Tilt Angle

Rotation (Swivel)

Pivot

4.33 in / 110 mm


N/A

-5° to +20°


±45°

None









Z

Technical Specifications – All-in-One Stand Specifications

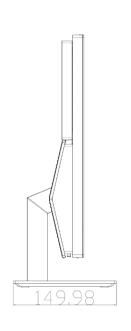
HP ProOne 400 G5 20.0-inch All-in-One


Cantilever Stand (Fixed Height Tilt Stand)

Tilt Angle Rotation (Swivel) Pivot -5° to +20° None

None

489.





Adjustable Height Stand

Height Adjustment (Landscape Mode)

Height Adjustment (Portrait Mode)

Tilt Angle

Rotation (Swivel)

Pivot

4.33 in / 110 mm

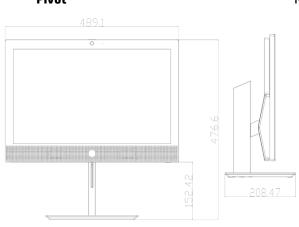
N/A

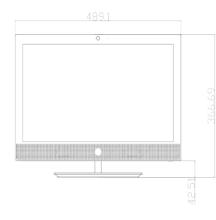
-5° to +20°

±45°

None







Technical Specifications – Graphics

GRAPHICS

Intel® UHD Graphics (integrated)

Graphics Controller Integrated

Multimode capable; supports HDCP, Display Port Audio (2 streams), HBR2 link rates and Multi-

DisplayPort™ Stream Technology for a maximum of 3 displays connected to any output controlled by Intel®

Graphics

Supports HDMI 2.0a features

HDMI Supports HDCP 2.2

Supports audio over HDMI

VGA VGA output

USB-C™ DP Alt Mode DisplayPort™ over the USB-C™ module

The actual amount of maximum graphics memory can be >4GB. System memory is allocated for

Memory graphics as needed using Intel's Dynamic Video Memory Technology (DVMT), to provide an

optimal balance between graphics and system memory use.

Maximum Color Depth up to 10 bits/color

HEVC 10b Enc/Dec HW

VP9 10b Dec HW

Graphics/Video API Support HDR

Rec. 2020 DX12

 Max. Resolution (VGA)
 2048 x 1536@60Hz

 Max. Resolution (HDMI)
 4096 x 2160@60Hz

 Max. Resolution (DP)
 4096 x 2160@60Hz

NVIDIA® GeForce® GT 730 2GB DP DVI PCIe x8 GFX

Engine Clock902 MHzMemory Clock1250 MHzMemory Size(width)2 GB (64-bit)Memory Type256Mx32 GDDR5

 Max. Resolution(DVI)
 2560 x 1600 x 30 bpp @ 60Hz (Dual Link)

 Max. Resolution(DP)
 4096 x 2160 x 24 bpp @ 60 Hz (DP1.2)

Multi Display Support Up to 2 displays

HDCP Compliance Yes

Rear I/O connectors(bracket) DL DVI-I + DP

Cooling(active/passive) Active fan-sink (Active cooling with dynamic speed)

Total power consumption(W) 35 W

PCB form-factor with bracket 2-pin fan connector for fan sink power/speed control



Technical Specifications – Graphics

AMD® Radeon™ RX 550X 4 GB FH 2DP+HDMI

Engine Clock 1183MHz **Memory Clock** 6 Gbps

Memory Size(width) 4 GB(128-bit)

Memory Type GDDR5

 Max. Resolution(HDMI)
 4096x2160 @ 60Hz

 Max. Resolution(DP)
 5120x2880 @ 60Hz

Multi Display Support 2 displays

HDCP Compliance Yes **Rear I/O connectors(bracket)** HDMI, DP

Cooling(active/passive) Active fan-sink (Active cooling with dynamic speed)

Total power consumption(W) <50W

PCB form-factor with bracket LP (low profile) PCB with FH/LP bracket

AMD® Radeon™ R7 430 2GB VGA+DP 64bit Graphics Card

Engine Clock780 MHzMemory Clock1100 MHzMemory Size(width)2 GB(64-bit)Memory Type256M x 32 GDDR5

Max. Resolution(HDMI) 2048x1536

Max. Resolution(DP) 4096x2160@60Hz

Multi Display Support2 displaysHDCP ComplianceYesRear I/O connectors(bracket)VGA+DP

Cooling(active/passive) Active fan-sink (Active cooling with dynamic speed)

Total power consumption(W) <50W

PCB form-factor with bracket LP PCB with FH/LP bracket

AMD® Radeon™ R7 430 2GB GDDR5 2DP 64 bit Graphics Card

Engine Clock780 MHzMemory Clock1100 MHzMemory Size(width)2 GB(64-bit)Memory Type256M x 32 GDDR5Max. Resolution(DP)4096x2160@60Hz

Multi Display Support 2 displays

HDCP Compliance yes **Rear I/O connectors(bracket)** DPx2

Cooling(active/passive) Active fan-sink (Active cooling with dynamic speed)

Total power consumption(W) <50W

PCB form-factor with bracket LP PCB with FH/LP bracket



Technical Specifications – Graphics

AMD Radeon™ 535 with 2 GB GDDR5

Memory 2 GB 64-bit wide frame buffer operating at 1125MHz.

Controller Clock Speed AMD Radeon™ 535 GPU operating at 1024 MHz

Architecture Hybrid Graphics

AMD GPU uses Intel® graphics controller for display control

Bus Connection PCIE 3.0 x8

Graphics / API support DIRECTX 12, Open GL 4.5, Open CL2.0, UVD

Display support Same as for the Intel® integrated graphics solution

 Max. Resolution (HDMI)
 4096 X 2160@60Hz

 Max. Resolution (DP)
 4096 X 2160@60Hz

AMD Radeon™ 520 1GB Graphics Card

Engine Clock780 MHzMemory Clock1100 MHzMemory Size(width)1 GB (32-bit)Memory Type256M x 32 GDDR5Max. Resolution(DP)2048x1536@60Hz

Multi Display Support2 displaysHDCP ComplianceYesRear I/O connectors(bracket)VGA+DP

Cooling(active/passive) Active fan-sink (Active cooling with dynamic speed)

Total power consumption(W) <50W

PCB form-factor with bracket LP PCB with FH/LP bracket

Technical Specifications – Storage

STORAGE

500 GB 7200RPM 3.5in SATA HDD

Capacity500 GBRotational Speed7,200 rpmInterfaceSATA 6.0 Gb/s

Buffer Size 32 MB

 Logical Blocks
 976,773,168

 Seek Time
 11 ms (Average)

 Height
 1 in/2.54 cm

Media diameter: 3.5 in/8.89 cm

Width Physical size: 4 in/10.2 cm
Operating Temperature 41° to 131° F (5° to 55° C)

NOTE: For hard drives and solid state drives, GB = 1 billion bytes. TB = 1 trillion bytes. Actual formatted capacity is less. Up to 36 GB (for Windows 10) of system disk is reserved for the system recovery software.

1 TB 7200RPM 3.5in SATA HDD

Capacity1 TBRotational Speed7,200 rpmInterfaceSATA 6 Gb/sBuffer Size64 MB

 Logical Blocks
 1,953,525,168

 Seek Time
 11 ms (Average)

 Height
 1 in/2.54 cm

Media diameter: 3.5 in/8.89 cm

Width (nominal) Physical size: 4 in/10.2 cm
Operating Temperature 41° to 131° F (5° to 55° C)

NOTE: For hard drives and solid state drives, GB = 1 billion bytes. TB = 1 trillion bytes. Actual formatted capacity is less. Up to 36 GB (for Windows 10) of system disk is reserved for the system recovery software.

2 TB 7200RPM 3.5in SATA HDD

Capacity 2 TB

Rotational Speed 7,200 rpm **Interface** SATA 6 Gb/s **Buffer Size** 64 MB

 Logical Blocks
 1,953,525,168

 Seek Time
 11 ms (Average)

 Height
 1.028 in/26.11 mm

 Width (nominal)
 4.0 in/101.6 mm

Operating Temperature 41° to 131° F (5° to 55° C)



Seek Time

Technical Specifications – Storage

500 GB 7200RPM 2.5in SATA HDD

Capacity500 GBRotational Speed7,200 rpmInterfaceSATA 6 Gb/sBuffer Size32 MBLogical Blocks976,773,168

Height0.267 in/6.8 mm (nominal)Width (nominal)2.75 in/70 mm (nominal)Operating Temperature41° to 131° F (5° to 55° C)

12 ms (Average)

NOTE: For hard drives and solid state drives, GB = 1 billion bytes. TB = 1 trillion bytes. Actual formatted capacity is less. Up to 36 GB (for Windows 10) of system disk is reserved for the system recovery software.

1 TB 7200RPM 2.5in SATA HDD

Capacity1 TBRotational Speed7,200 rpmInterfaceSATA 6 Gb/sBuffer Size32 MB

Logical Blocks 1,953,525,168 **Seek Time** 12 ms (Average)

Height0.374 in/9.5 mm (nominal)Width (nominal)2.75 in/70 mm (nominal)Operating Temperature41° to 131° F (5° to 55° C)

NOTE: For hard drives and solid state drives, GB = 1 billion bytes. TB = 1 trillion bytes. Actual formatted capacity is less. Up to 36 GB (for Windows 10) of system disk is reserved for the system recovery software.

2 TB 5400RPM 2.5in SATA HDD

Capacity 2 TB

Rotational Speed 5,400 rpm
Interface SATA 6 Gb/s
Buffer Size 128 MB

Logical Blocks 3,907,050,336 **Seek Time** 12 ms (Average)

Height0.374 in/9.5 mm (nominal)Width (nominal)2.75 in/70 mm (nominal)Operating Temperature41° to 131° F (5° to 55° C)



Technical Specifications – Storage

500 GB 7200RPM 2.5in Self Encrypted OPAL2 SATA HDD

Capacity 500 GB

Architecture Self-Encrypting (SED) Solid State Drive with SATA interface

InterfaceSATA 6 Gb/sBuffer Size32 MBLogical Blocks976,773,168Seek Time12 ms (Average)

 Height
 0.267 in/6.8 mm (nominal)

 Width
 2.75 in/70 mm (nominal)

 Operating Temperature
 41° to 131° F (5° to 55° C)

NOTE: For hard drives and solid state drives, GB = 1 billion bytes. TB = 1 trillion bytes. Actual formatted capacity is less. Up to 36 GB (for Windows 10) of system disk is reserved for the system recovery software.

500 GB 7200RPM 2.5in Self Encrypted Federal Information Processing Standard SATA HDD

Capacity 500 GB

Architecture Self-Encrypting (SED) Solid State Drive with SATA interface

InterfaceSATA 6 Gb/sBuffer Size32 MBLogical Blocks976,773,168Seek Time12 ms (Average)

 Height
 0.267 in/6.8 mm (nominal)

 Width
 2.75 in/70 mm (nominal)

 Operating Temperature
 41° to 131° F (5° to 55° C)

NOTE: For hard drives and solid state drives, GB = 1 billion bytes. TB = 1 trillion bytes. Actual formatted capacity is less. Up to 36 GB (for Windows 10) of system disk is reserved for the system recovery software.

256 GB 2.5in SATA Three Layer Cell SSD

Drive Weight <62g
Capacity 256 GB
Height 7mm
Length 100.45mm
Width 69.85mm

Interface SATA 3.0 (6Gb/s)

Maximum Sequential Read Up to 530MB/s

Maximum Sequential Write Up to 450MB/s

Logical Blocks 500,118,192

Operating Temperature 0° to 70°C (32° to 158°F) [ambient temp]

Features DIPM; TRIM



Technical Specifications – Storage

512 GB 2.5in SATA Three Layer Cell SSD

Drive Weight <50g
Capacity 512 GB
Height 7mm
Length 100.45mm
Width 69.85mm

InterfaceSATA 3.0 (6Gb/s)Maximum Sequential ReadUp to 530MB/sMaximum Sequential WriteUp to 500MB/sLogical Blocks1,000,215,216

Operating Temperature 0° to 70°C (32° to 158°F) [ambient temp]

Features DIPM; TRIM

NOTE: For hard drives and solid state drives, GB = 1 billion bytes. TB = 1 trillion bytes. Actual formatted capacity is less. Up to 36 GB (for Windows 10) of system disk is reserved for the system recovery software.

256 GB 2.5in SATA Self Encrypted OPAL2 Three Layer Cell SSD

Drive Weight<50g</td>Capacity256 GBHeight7mmLength100.45mmWidth69.85mm

InterfaceSATA 3.0 (6Gb/s)Maximum Sequential ReadUp to 530MB/sMaximum Sequential WriteUp to 500MB/sLogical Blocks500,118,192

Operating Temperature 0° to 70°C (32° to 158°F) [ambient temp] **Features** DIPM; TRIM; TCG-OPAL2.0 security

NOTE: For hard drives and solid state drives, GB = 1 billion bytes. TB = 1 trillion bytes. Actual formatted capacity is less. Up to 36 GB (for Windows 10) of system disk is reserved for the system recovery software.

512 GB 2.5in SATA Self Encrypted OPAL2 Three Layer Cell SSD

Drive Weight<50g</td>Capacity512 GBHeight7mmLength100.45mmWidth69.85mm

Interface SATA 3.0 (6Gb/s)

Maximum Sequential Read Up to 530MB/s

Maximum Sequential Write Up to 500MB/s

Logical Blocks 1,000,215,216

Operating Temperature 0° to 70°C (32° to 158°F) [ambient temp] **Features** DIPM; TRIM; TCG-OPAL2.0 security



Technical Specifications – Storage

NOTE: For hard drives and solid state drives, GB = 1 billion bytes. TB = 1 trillion bytes. Actual formatted capacity is less. Up to 36 GB (for Windows 10) of system disk is reserved for the system recovery software.

256 GB 2.5in SATA Self Encrypted Federal Information Processing Standard SSD

Drive Weight <40g
Capacity 256 GB
Height 7mm
Length 100.45mm
Width 69.85mm

InterfaceSATA 3.0 (6Gb/s)Maximum Sequential ReadUp to 530MB/sMaximum Sequential WriteUp to 500MB/sLogical Blocks500,118,192

Operating Temperature 0° to 70°C (32° to 158°F) [ambient temp]

Features DIPM; TRIM; FIPS 140-2 security

NOTE: For hard drives and solid state drives, GB = 1 billion bytes. TB = 1 trillion bytes. Actual formatted capacity is less. Up to 36 GB (for Windows 10) of system disk is reserved for the system recovery software.

512 GB 2.5in SATA Self Encrypted Federal Information Processing Standard SSD

Drive Weight<45g</th>Capacity512 GBHeight7mmLength100.45mmWidth69.85mm

InterfaceSATA 3.0 (6Gb/s)Maximum Sequential ReadUp to 530MB/sMaximum Sequential WriteUp to 500MB/sLogical Blocks1,000,215,216

Operating Temperature 0° to 70°C (32° to 158°F) [ambient temp]

Features DIPM; TRIM; FIPS 140-2 security

NOTE: For hard drives and solid state drives, GB = 1 billion bytes. TB = 1 trillion bytes. Actual formatted capacity is less. Up to 36 GB (for Windows 10) of system disk is reserved for the system recovery software.

256 GB M.2 2280 PCIe NVMe SSD

Drive Weight < 10q Capacity 256 GB Height 2.38mm Length 80mm Width 22mm Interface PCIE Gen3 **Maximum Sequential Read** Up to 1600MB/s **Maximum Sequential Write** Up to 780MB/s **Logical Blocks** 500.118.192

Technical Specifications – Storage

Operating Temperature 0° to 70°C (32° to 158°F) [ambient temp]

Features APST; ASPM L1.2; NVME spec 1.2

NOTE: For hard drives and solid state drives, GB = 1 billion bytes. TB = 1 trillion bytes. Actual formatted capacity is less. Up to 36 GB (for Windows 10) of system disk is reserved for the system recovery software.

512 GB M.2 2280 PCIe NVMe SSD

Drive Weight 512 GB Capacity Height 2.38mm Length 80mm Width 22mm Interface PCIE Gen3 Maximum Sequential Read Up to 1600MB/s **Maximum Sequential Write** Up to 860MB/s **Logical Blocks** 1,000,215,216

Operating Temperature 0° to 70°C (32° to 158°F) [ambient temp]

Features APST; ASPM L1.2; NVME spec 1.2

NOTE: For hard drives and solid state drives, GB = 1 billion bytes. TB = 1 trillion bytes. Actual formatted capacity is less. Up to 36 GB (for Windows 10) of system disk is reserved for the system recovery software.

128 GB M.2 2280 PCIe NVMe Three Layer Cell SSD

Drive Weight < 10a Capacity 128 GB Height 2.38mm Length 80mm Width 22mm Interface PCIE Gen3x4 **Maximum Sequential Read** Up to 2800MB/s **Maximum Sequential Write** Up to 600MB/s **Logical Blocks** 250,069,680

Operating Temperature 0° to 70°C (32° to 158°F) [ambient temp]

Features APST; ASPM L1.2; NVME spec 1.2

NOTE: For hard drives and solid state drives, GB = 1 billion bytes. TB = 1 trillion bytes. Actual formatted capacity is less. Up to 36 GB (for Windows 10) of system disk is reserved for the system recovery software.

256 GB M.2 2280 PCIe NVMe Three Layer Cell SSD

Drive Weight < 10g
Capacity 256GB
Height 2.38mm
Length 80mm
Width 22mm
Interface PCIE Gen3x4



Technical Specifications – Storage

Maximum Sequential ReadUp to 2700MB/sMaximum Sequential WriteUp to 1000MB/sLogical Blocks500,118,192

Operating Temperature 0° to 70°C (32° to 158°F) [ambient temp]

Features APST; ASPM L1.2; NVME spec 1.2

NOTE: For hard drives and solid state drives, GB = 1 billion bytes. TB = 1 trillion bytes. Actual formatted capacity is less. Up to 36 GB (for Windows 10) of system disk is reserved for the system recovery software.

512 GB M.2 2280 PCIe NVMe Three Layer Cell SSD

< 10g **Drive Weight** Capacity 512 GB Height 2.38mm Length 80mm Width 22mm Interface PCIE Gen3x4 **Maximum Sequential Read** Up to 2900MB/s **Maximum Sequential Write** Up to 1100MB/s **Logical Blocks** 1,000,215,216

Operating Temperature 0° to 70°C (32° to 158°F) [ambient temp]

Features APST; ASPM L1.2; NVME spec 1.2

NOTE: For hard drives and solid state drives, GB = 1 billion bytes. TB = 1 trillion bytes. Actual formatted capacity is less. Up to 36 GB (for Windows 10) of system disk is reserved for the system recovery software.

1 TB M.2 2280 PCIe NVMe Three Layer Cell SSD

Drive Weight < 10q Capacity 1 TB Height 2.38mm Length 80mm Width 22mm Interface PCIE Gen3x4 **Maximum Sequential Read** Up to 3480MB/s **Maximum Sequential Write** Up to 3037MB/s Logical Blocks 2.000.409.264

Operating Temperature 0° to 70°C (32° to 158°F) [ambient temp]

Features TRIM: ASPM L1.2

NOTE: For hard drives and solid state drives, GB = 1 billion bytes. TB = 1 trillion bytes. Actual formatted capacity is less. Up to 36 GB (for Windows 10) of system disk is reserved for the system recovery software.

256 GB M.2 2280 PCIe NVMe Self Encrypted OPAL2 Three Layer Cell SSD

Drive Weight< 10g</td>Capacity256 GBHeight2.38mm



Technical Specifications – Storage

Length80mmWidth22mmInterfacePCIE Gen3x4Maximum Sequential ReadUp to 2700MB/sMaximum Sequential WriteUp to 1000MB/sLogical Blocks500,118,192

Operating Temperature 0° to 70°C (32° to 158°F) [ambient temp]

Features APST; ASPM L1.2; NVME spec 1.2; TCG-OPAL2 security

NOTE: For hard drives and solid state drives, GB = 1 billion bytes. TB = 1 trillion bytes. Actual formatted capacity is less. Up to 36 GB (for Windows 10) of system disk is reserved for the system recovery software.

512 GB M.2 2280 PCIe NVMe Self Encrypted OPAL2 Three Layer Cell SSD

Drive Weight < 10a Capacity 512 GB Height 2.38mm Length 80mm Width 22mm Interface PCIE Gen3x4 **Maximum Sequential Read** Up to 2900MB/s **Maximum Sequential Write** Up to 1100MB/s **Logical Blocks** 1,000,215,216

Operating Temperature 0° to 70°C (32° to 158°F) [ambient temp]

Features APST; ASPM L1.2; NVME spec 1.2; TCG-OPAL2 security

NOTE: For hard drives and solid state drives, GB = 1 billion bytes. TB = 1 trillion bytes. Actual formatted capacity is less. Up to 36 GB (for Windows 10) of system disk is reserved for the system recovery software.

256GB Intel® Optane™ Memory H10 with Solid State Storage

Drive Weight < 10q Capacity 256 GB Height 2.38mm Length 80mm Width 22_{mm} PCIE Gen3 Interface **Maximum Sequential Read** Up to 1450MB/s **Maximum Sequential Write** Up to 500MB/s **Logical Blocks** 500,118,192

Operating Temperature 0° to 70°C (32° to 158°F) [ambient temp]

Features TRIM; ASPM L1.2



Technical Specifications – Storage

HP 9.5mm Slim DVD-ROM Drive

Height 9.5 mm height

Orientation Either horizontal or vertical

Interface type SATA/ATAPI

Dimensions (W x H x D) 5.04 x 0.37 x 5.0 in (128 x 9.5 x 127 mm) without bezel

Weight (max) Up to 0.31 lb (140g) without bezel

Read Speeds DVD+R/-R/+RW/

> -RW/+R DL /-R DL Up to 8X DVD-ROM Up to 8X CD-ROM, CD-R Up to 24X CD-RW Up to 24X

Access time

Power

(typical reads, including

settling)

Random: DVD-ROM: 170 ms (typical), CD-ROM: 170 ms (typical) Full stroke: DVD-ROM: 320 ms (typical), CD-ROM: 320 ms (typical)

Source Slimline SATA DC power receptacle

DC Power Requirement 5 VDC ± 5%-100 mV ripple p-p DC Current 5 VDC (< 1000 mA typical, 1600 mA maximum)

Temperature 41° to 122° F (5° to 50° C)

Environmental conditions Relative Humidity 10% to 80%

(operating - non-condensing) Maximum Wet Bulb Temperature 84° F (29° C)

HP 9.5mm Slim DVD Writer Drive

Height 9.5 mm height

Orientation Either horizontal or vertical

Interface type SATA/ATAPI

Disc recording capacity Up to 8.5 GB DL or 4.7 GB standard

Dimensions (W x H x D) 5.04 x 0.37 x 5.0 in (128 x 9.5 x 127 mm) without bezel

Weight (max) 0.31 lb (140 g) **Write Speeds** DVD-R DL - Up to 6X DVD+R - Up to 8X

DVD+RW - Up to 8X DVD+R DL - Up to 6X DVD-R - Up to 8X DVD-RW - Up to 6X CD-R - Up to 24X CD-RW - Up to 10X

Read Speeds DVD-RW, DVD+RW - Up to 8X

DVD-R DL, DVD+R DL - Up to 8X DVD+R, DVD-R - Up to 8X DVD-ROM DL, DVD-ROM - Up to 8X

CD-ROM, CD-R - Up to 24X

CD-RW - Up to 24X

Access time

(typical reads, including

settling)

Random DVD-ROM: 170 ms (typical), CD-ROM: 170 ms (typical) Full Stroke DVD-ROM: 320 ms (typical), CD-ROM: 320 ms (typical)

Stop Time 6 seconds (typical)

Source Slimline SATA DC power receptacle

Power DC Power Requirement 5 VDC ± 5%-100 mV ripple p-p



Technical Specifications – Storage

DC Current 5 VDC (< 1000 mA typical, 1600 mA maximum)

Temperature 41° to 122° F (5° to 50° C)

Environmental conditions Relative Humidity 10% to 80%

(operating - non-condensing) Maximum Wet Bulb Temperature 84° F (29° C)

HP 9.5mm Slim Blu-Ray Writer Drive

Height 9.5 mm height

Orientation Either horizontal or vertical

Interface type SATA/ATAPI

Disc recording capacityUp to 128 GB QL, 100 GB TL, 50 GB DL or 25 GB standard SL **Dimensions (W x H x D)**5.04 x 0.37 x 5.0 in (128 x 9.5 x 127 mm) without bezel

Weight (max) 0.29 lb (132 g)

Write Speeds BD-R SL/DL Up to 6X

BD-R TL/QL Up to 4X BD-RE Up to 2X DVD-R Up to 8X DVD-RW Up to 6X DVD+R Up to 8X DVD+RW Up to 8X DVD-RAM Up to 5X CD-R Up to 24X CD-RW Up to 10X

Read Speeds BD-ROM Up to 6X

BD-R Up to 6X
BD-RE SL/DL Up to 6X
BD-RE TL Up to 4X
DVD-ROM Up to 8X
DVD-R Up to 8X
DVD-RW Up to 8X
DVD+R Up to 8X
DVD+R Up to 8X
DVD+R Up to 8X
BDMV (AACS Compliant

Disc)

Up to 6x/2x (Read/Play) DVD-RAM Up to 5x DVD-Video (CSS Compliant Disc) Up to 8x/4x (Read/Play)

CD-R/RW/ROM Up to 24x

CD-DA (DAE) Up to 24X/10X (Read/Play)

Random BD-ROM: 205 ms (typical), DVD-ROM: 185 ms (typical),

Access time CD-ROM: 165 ms (typical)

(typical reads, including Full Stroke BD-ROM: 350 ms (typical), DVD-ROM: 345 ms (typical),

settling) CD-ROM: 340 ms (typical)

Source Slimline SATA DC power receptacle

DC Power Requirement 5 VDC ± 5%-100 mV ripple p-p DC Current 5 VDC -1200 mA typical, 2000 mA maximum

Temperature 41° to 122° F (5° to 50° C)

Environmental conditions Relative Humidity 10% to 80%

(operating - non-condensing) Maximum Wet Bulb Temperature 84° F (29° C)



Power

HP ProDesk 400 G5 DM / AIO - G6 MT / SFF

QuickSpecs





Technical Specifications – Storage

NETWORKING AND COMMUNICATIONS

Intel® I219-LM Gigabit Network Connection (standard)			
Connector	RJ-45		
System Interface	PCI (Intel® proprietary) + SMBus		
Data rates supported	10 Mbit/s operation (10BASE-T; IEEE 802.3i; IEEE 802.3 clauses 13-14)		
	100 Mbit/s operation (100BASE-TX; IEEE 802.3u; IEEE 802.3 clauses 21-30)		
	1000 Mbit/s operation (1000BASE-T; IEEE 802.3ab; IEEE 802.3 clauses 40)		
	Auto-Negotiation (Automatic Speed Selection)		
	Full Duplex Operation at all Speeds, Half Duplex operation at 10 and 100 Mbit/s		
IEEE Compliance	IEEE 802.1p QoS (Quality of Service) Support		
	IEEE 802.1q VLAN support		
	IEEE 802.3x Flow Control (IEEE 802.3 clauses 31-32; configurable)		
	IEEE 802.3az EEE (Energy Efficient Ethernet)		
Performance	TCP/IP/UDP Checksum Offload (configurable)		
	Protocol Offload (ARP & NS)		
	Large send offload and Giant send offload		
	Receiving Side Scaling		
	Jumbo Frame 9K		
Power consumption	Cable Disconnection: 25mW		
	100Mbps Full Run: 450mW		
	1000bp Full Run: 1000mW		
	WoL Enable(S3/S4/S5): 50mW		
	WoL Disable(S3/S4/S5): 25mW		
Power	ACPI compliant – multiple power modes		
Management	Situation-sensitive features reduce power consumption		
	Advanced link down power saving for reducing link down power consumption		
Management Interface	Auto MDI/MDIX Crossover cable detection		
IT Manageability	Wake-on-LAN from standby and hibernation (Magic Packet and Microsoft Wake-Up Frame);		
	Wake-on-LAN from off (Magic Packet only)		
	PXE 2.1 Remote Boot		
	Statistics Gathering (SNMP MIB II, Ethernet-like MIB, Ethernet MIB (802.3x, clause 30))		
	Comprehensive diagnostic and configuration software suite		
	Virtual Cable Doctor for Ethernet cable status		
Security & Manageability	Intel® vPro™ support with appropriate Intel® chipset components		

Realtek RTL8111HSH-CG Gigabit Network Connection (standard)			
Connector	RJ-45		
System Interface	PCIe + SMBus		
Data rates supported	10 Mbit/s operation (10BASE-T; IEEE 802.3i; IEEE 802.3 clauses 13-14)		
	100 Mbit/s operation (100BASE-TX; IEEE 802.3u; IEEE 802.3 clauses 21-30)		
	1000 Mbit/s operation (1000BASE-T; IEEE 802.3ab; IEEE 8023 clauses 40)		
	Auto-Negotiation (Automatic Speed Selection)		
	Full Duplex Operation at all Speeds, Half Duplex operation at 10 and 100 Mbit/s		
IEEE Compliance	IEEE 802.1p QoS (Quality of Service) Support		
	IEEE 802.1q VLAN support		
	IEEE 802.3x Flow Control (IEEE 802.3 clauses 31-32; configurable)		
	IEEE 802.3az EEE (Energy Efficient Ethernet)		



Performance	TCD/ID/UDD Classic Coffice L/ Cof	
Periorillance	TCP/IP/UDP Checksum Offload (configurable)	
	Protocol Offload (ARP & NS)	
	Large send offload and Giant send offload	
	Receiving Side Scaling	
	Jumbo Frame 9K	
Power consumption	Cable Disconnection: 25mW	
	100Mbps Full Run: 450mW	
	1000bp Full Run: 1000mW	
	WoL Enable(S3/S4/S5): 50mW	
	WoL Disable(S3/S4/S5): 25mW	
Power	ACPI compliant – multiple power modes	
Management	Situation-sensitive features reduce power consumption	
	Advanced link down power saving for reducing link down power consumption	
Management Interface	Auto MDI/MDIX Crossover cable detection	
IT Manageability	Wake-on-LAN from standby and hibernation (Magic Packet and Microsoft Wake-Up Frame);	
	Wake-on-LAN from off (Magic Packet only)	
	PXE 2.1 Remote Boot	
	Statistics Gathering (SNMP MIB II, Ethernet-like MIB, Ethernet MIB (802.3x, clause 30))	
	Comprehensive diagnostic and configuration software suite	
	Virtual Cable Doctor for Ethernet cable status	
Security & Manageability	Intel® vPro™ support with appropriate Intel® chipset components	

Intel® I210-T1 PCIe x1 Gigabi	t Network Interface Card		
Connector	RJ-45		
System Interface	PCI(Intel® proprietary) + SMBus		
Data rates supported	10 Mbit/s operation (10BASE-T; IEEE 802.3i; IEEE 802.3 clauses 13-14)		
	100 Mbit/s operation (100BASE-TX; IEEE 802.3u; IEEE 802.3 clauses 21-30)		
	1000 Mbit/s operation (1000BASE-T; IEEE 802.3ab; IEEE 8023 clauses 40)		
	Auto-Negotiation (Automatic Speed Selection)		
	Full Duplex Operation at all Speeds, Half Duplex operation at 10 and 100 Mbit/s		
IEEE Compliance	IEEE 802.1p QoS (Quality of Service) Support		
	IEEE 802.1q VLAN support		
	IEEE 802.3x Flow Control (IEEE 802.3 clauses 31-32; configurable)		
	IEEE 802.3az EEE (Energy Efficient Ethernet)		
Performance	TCP/IP/UDP Checksum Offload (configurable)		
	Protocol Offload (ARP & NS)		
	Large send offload and Giant send offload		
	Receiving Side Scaling		
	Jumbo Frame 9K		
Power consumption	Cable Disconnection: 25mW		
	100Mbps Full Run: 450mW		
	1000bp Full Run: 1000mW		
	WoL Enable(S3/S4/S5): 50mW		
	WoL Disable(S3/S4/S5): 25mW		
Power	ACPI compliant – multiple power modes		
Management	Situation-sensitive features reduce power consumption		
	Advanced link down power saving for reducing link down power consumption		
Management Interface	Auto MDI/MDIX Crossover cable detection		
IT Manageability	Wake-on-LAN from standby and hibernation (Magic Packet and Microsoft Wake-Up Frame);		
	Wake-on-LAN from off (Magic Packet only)		
	PXE 2.1 Remote Boot		
	Statistics Gathering (SNMP MIB II, Ethernet-like MIB, Ethernet MIB (802.3x, clause 30))		
	Comprehensive diagnostic and configuration software suite		
	Virtual Cable Doctor for Ethernet cable status		
Security & Manageability	Intel® vPro™ support with appropriate Intel® chipset components		



	Bluetooth® M.2 Combo Card vPro™		
Wireless LAN Standards	IEEE 802.11a		
	IEEE 802.11b		
	IEEE 802.11g		
	IEEE 802.11n		
	IEEE 802.11ac		
Interoperability	Wi-Fi certified		
Frequency Band	802.11b/g/n		
	• 2.402 – 2.482 GHz		
	802.11a/n		
	• 4.9 – 4.95 GHz (Japan)		
	• 5.15 – 5.25 GHz		
	• 5.25 – 5.35 GHz		
	• 5.47 – 5.725 GHz		
	• 5.825 – 5.850 GHz		
Data Rates	• 802.11b: 1, 2, 5.5, 11 Mbps		
	• 802.11g: 6, 9, 12, 18, 24, 36, 48, 54 Mbps		
	• 802.11a: 6, 9, 12, 18, 24, 36, 48, 54 Mbps		
	• 802.11n: MCS 0 ~ MCS 15, (20MHz, and 40MHz)		
	• 802.11ac: MCS0 ~ MCS9, (1SS, and 2SS) (20MHz, 40MHz, ,80MHz & 160MHz)		
Modulation	Direct Sequence Spread Spectrum		
	BPSK, QPSK, CCK, 16-QAM, 64-QAM, 256-QAM		
Security	• IEEE and WiFi compliant 64 / 128 bit WEP encryption for a/b/g mode only		
-	AES-CCMP: 128 bit in hardware		
	• 802.1x authentication		
	• WPA, WPA2: 802.1x. WPA-PSK, WPA2-PSK, TKIP, and AES.		
	WPA2 certification		
	• IEEE 802.11i		
	Cisco Certified Extensions, all versions through CCX4 and CCX Lite		
	• WAPI		
Network Architecture	Ad-hoc (Peer to Peer)		
Models	Infrastructure (Access Point Required)		
Roaming	IEEE 802.11 compliant roaming between access points		
Output Power ²	• 802.11b: +18.5dBm minimum		
output rowei	• 802.11g: +17.5dBm minimum		
	• 802.11a : +18.5dBm minimum		
	• 802.11n HT20(2.4GHz) : +15.5dBm minimum		
	• 802.11n HT40(2.4GHz): +14.5dBm minimum		
	• 802.11n HT20(5GHz) : +15.5dBm minimum		
	• 802.11n HT40(5GHz): +14.5dBm minimum		
	• 802.11ac VHT80(5GHz): +11.5dBm minimum		
	• 802.11ac VHT160(5GHz) : +11.5dBm minimum		
Power Consumption	• Transmit mode 2.0 W		
. ower consumption	• Receive mode 1.6 W		
	• Idle mode (PSP) 180 mW (WLAN Associated)		
	• Idle mode 50 mW (WLAN unassociated)		
	Connected Standby 10mW		
	Radio disabled 8 mW		
	- Naulo disabled o Illivi		
Power Management	ACPI and PCI Express compliant power management		
· · · · · · · · · · · · · · · ·	802.11 compliant power saving mode		



	000 441 444	60 T ID	
Receiver Sensitivity ³	802.11b, 1Mbps : -93.5dBm maximum		
	802.11b, 11Mbps : -84dBm maximum		
	802.11a/g, 6Mbps : -86dBm maximum 802.11a/g, 54Mbps : -72dBm maximum		
	802.11n, MCS07 : -67dBm maximum 802.11n, MCS15 : -64dBm maximum		
	802.11ac, MCS0 : -84dBm maximum 802.11ac, MCS9 : -59dBm maximum		
And an			
Antenna type		enna with spatial diversity, mounted in the display enclosure	
		al band 2.4/5 GHz antennas are provided to the card to support WLAN	
Farm Faster		ions and Bluetooth communications	
Form Factor	PCI-Express M.2 M		
Dimensions	Type 2230: 2.3 x 2	2.0 x 30.0 mm	
Weight	Type 2230: 2.8g		
Operating Voltage	3.3v +/- 9%	I	
Temperature	Operating	14° to 158° F (–10° to 70° C)	
	Non-operating	-40° to 176° F (-40° to 80° C)	
Humidity	Operating	10% to 90% (non-condensing)	
Alere J.	Non-operating	5% to 95% (non-condensing)	
Altitude	Operating	0 to 10,000 ft (3,048 m)	
	Non-operating	0 to 50,000 ft (15,240 m)	
LED Activity	LED Amber – Radio OFF; LED White – Radio ON		
	ntegrated Module with Bluetooth® 4.0/4.1/4.2/5.0 Wireless Technology		
Bluetooth® Specification	4.0/4.1/4.2/5.0 Compliant		
Frequency Band	2402 to 2480 MHz		
Number of Available Channels	Legacy: 0~79 (1 MHz/CH)		
	BLE: 0~39 (2 MHz/CH)		
Data Rates and Throughput	Legacy: 3 Mbps data rate; throughput up to 2.17 Mbps		
.	BLE: 1 Mbps data rate; throughput up to 0.2 Mbps		
	Legacy: Synchronous Connection Oriented links up to 3, 64 kbps, voice channels		
		ous Connection Less links 2178.1 kbps/177.1 kbps asymmetric (3-DH5) or	
	864 kbps symmetric (3-EV5)		
Transmit Power	The Bluetooth® component shall operate as a Class II Bluetooth® device with a maximum		
IT all Shift Fower	transmit power of +4 dBm for BR and EDR.		
D	·		
Power Consumption	Peak (Tx) 330 mW		
	Peak (Rx) 230 mW		
	Selective Suspend 17 mW		
Bluetooth® Software Supported	Microsoft Windows Bluetooth® Software		
Link Topology			
Power Management	Microsoft Windows ACPI, and USB Bus Support		
Certifications	FCC (47 CFR) Part 15C, Section 15.247 & 15.249		
	ETS 300 328, ETS 30		
	Low Voltage Directive IEC950		
	UL, CSA, and CE Mark		
Bluetooth Profiles Supported	BT4.1-ESR 5/6/7 Co	ompliance	
	LE Link Layer Ping		
	LE Dual Mode		
	LE Link Layer		
	LE Low Duty Cycle Directed Advertising		
	LE L2CAP Connectio	n Oriented Channels	
	LE L2CAP Connection Train Nudging & Inte	n Oriented Channels erlaced Scan	
	LE L2CAP Connectio	n Oriented Channels erlaced Scan Jiance	



	LE Privacy 1.2 –Link Layer Privacy LE Privacy 1.2 –Extended Scanner Filter Policies LE Data Packet Length Extension FAX Profile (FAX) Basic Imaging Profile (BIP)2	
	Headset Profile (HSP) Hands Free Profile (HFP) Advanced Audio Distribution Profile (A2DP)	
Security & Manageability	Intel® vPro™ support with appropriate Intel® chipset components	

	Bluetooth® M.2 Combo Card non-vPro™	
Wireless LAN Standards	IEEE 802.11a	
	IEEE 802.11b	
	IEEE 802.11g	
	IEEE 802.11n	
	IEEE 802.11ac	
Interoperability	Wi-Fi certified	
Frequency Band	802.11b/g/n	
	• 2.402 – 2.482 GHz	
	802.11a/n	
	• 4.9 – 4.95 GHz (Japan)	
	• 5.15 – 5.25 GHz	
	• 5.25 – 5.35 GHz	
	• 5.47 – 5.725 GHz	
	• 5.825 – 5.850 GHz	
Data Rates	• 802.11b: 1, 2, 5.5, 11 Mbps	
	• 802.11g: 6, 9, 12, 18, 24, 36, 48, 54 Mbps	
	• 802.11a: 6, 9, 12, 18, 24, 36, 48, 54 Mbps	
	• 802.11n: MCS 0 ~ MCS 15, (20MHz, and 40MHz)	
	• 802.11ac: MCS0 ~ MCS9, (1SS, and 2SS) (20MHz, 40MHz, , 80MHz & 160MHz)	
Modulation	Direct Sequence Spread Spectrum	
	BPSK, QPSK, CCK, 16-QAM, 64-QAM, 256-QAM	
Security	• IEEE and WiFi compliant 64 / 128 bit WEP encryption for a/b/g mode only	
	AES-CCMP: 128 bit in hardware	
	• 802.1x authentication	
	• WPA, WPA2: 802.1x. WPA-PSK, WPA2-PSK, TKIP, and AES.	
	WPA2 certification	
	• IEEE 802.11i	
	Cisco Certified Extensions, all versions through CCX4 and CCX Lite	
	• WAPI	
Network Architecture	Ad-hoc (Peer to Peer)	
Models	Infrastructure (Access Point Required)	
Roaming	IEEE 802.11 compliant roaming between access points	
Output Power ²	• 802.11b: +18.5dBm minimum	
	• 802.11g : +17.5dBm minimum	
	• 802.11a: +18.5dBm minimum	
	• 802.11n HT20(2.4GHz): +15.5dBm minimum	
	• 802.11n HT40(2.4GHz): +14.5dBm minimum	
	• 802.11n HT20(5GHz): +15.5dBm minimum	
	• 802.11n HT40(5GHz) : +14.5dBm minimum	
	• 802.11ac VHT80(5GHz) : +11.5dBm minimum	
	• 802.11ac VHT160(5GHz) : +11.5dBm minimum	
Power Consumption	Transmit mode2.0 W	



	• Receive mode 1.6 W		
	• Idle mode (PSP) 180 mW (WLAN Associated)		
	Idle mode 50 mW (WLAN unassociated)		
	Connected Stand		
	Radio disabled 8		
Power Management		ess compliant power management	
		power saving mode	
Receiver Sensitivity ³		-93.5dBm maximum	
		: -84dBm maximum	
	802.11a/g, 6Mbps	: -86dBm maximum	
		os : -72dBm maximum	
	802.11n, MCS07 :	-67dBm maximum	
	802.11n, MCS15:	-64dBm maximum	
	802.11ac, MCS0 : -	-84dBm maximum	
	802.11ac, MCS9 : -	802.11ac, MCS9 : -59dBm maximum	
Antenna type	High efficiency antenna with spatial diversity, mounted in the display enclosure Two		
	embedded dual band 2.4/5 GHz antennas are provided to the card to support WLAN MIMO		
	communications and Bluetooth communications		
Form Factor	PCI-Express M.2 MiniCard		
Dimensions	Type 2230: 2.3 x 22.0 x 30.0 mm		
Weight	Type 2230: 2.8g		
Operating Voltage	3.3v +/- 9%		
Temperature	Operating	14° to 158° F (–10° to 70° C)	
-	Non-operating	-40° to 176° F (-40° to 80° C)	
Humidity	Operating	10% to 90% (non-condensing)	
	Non-operating	5% to 95% (non-condensing)	
Altitude	Operating		
	Non-operating 0 to 50,000 ft (15,240 m)		
LED Activity	LED Amber – Radio OFF; LED White – Radio ON		

HP Integrated Module with Bluetooth	® 4.0/4.1/4.2/5.0 Wireless Technology
Bluetooth® Specification	4.0/4.1/4.2/5.0 Compliant
Frequency Band	2402 to 2480 MHz
Number of Available Channels	Legacy: 0~79 (1 MHz/CH) BLE: 0~39 (2 MHz/CH)
Data Rates and Throughput	Legacy: 3 Mbps data rate; throughput up to 2.17 Mbps
	BLE: 1 Mbps data rate; throughput up to 0.2 Mbps
	Legacy: Synchronous Connection Oriented links up to 3, 64 kbps, voice channels Legacy: Asynchronous Connection Less links 2178.1 kbps/177.1 kbps asymmetric (3-DH5) or 864 kbps symmetric (3-EV5)
Transmit Power	The Bluetooth® component shall operate as a Class II Bluetooth® device with a maximum transmit power of +4 dBm for BR and EDR.
Power Consumption	Peak (Tx) 330 mW Peak (Rx) 230 mW
	Selective Suspend 17 mW
Bluetooth® Software Supported Link Topology	Microsoft Windows Bluetooth® Software
Power Management	Microsoft Windows ACPI, and USB Bus Support
Certifications	FCC (47 CFR) Part 15C, Section 15.247 & 15.249
	ETS 300 328, ETS 300 826
	Low Voltage Directive IEC950
	UL, CSA, and CE Mark
Bluetooth Profiles Supported	BT4.1-ESR 5/6/7 Compliance



LE Link Layer Ping
LE Dual Mode
LE Link Layer
LE Low Duty Cycle Directed Advertising
LE L2CAP Connection Oriented Channels
Train Nudging & Interlaced Scan
BT4.2 ESR08 Compliance
LE Secure Connection- Basic/Full
LE Privacy 1.2 –Link Layer Privacy
LE Privacy 1.2 –Extended Scanner Filter Policies
LE Data Packet Length Extension
FAX Profile (FAX)
Basic Imaging Profile (BIP)2
Headset Profile (HSP)
Hands Free Profile (HFP)
Advanced Audio Distribution Profile (A2DP)

Realtek RTL8822BE 802.11ac	2x2 with Bluetooth® M.2 Combo Card
Wireless LAN Standards	IEEE 802.11a
	IEEE 802.11b
	IEEE 802.11g
	IEEE 802.11n
	IEEE 802.11ac
Interoperability	Wi-Fi certified
Frequency Band	802.11b/g/n
	• 2.402 – 2.482 GHz
	802.11a/n
	• 4.9 – 4.95 GHz (Japan)
	• 5.15 – 5.25 GHz
	• 5.25 – 5.35 GHz
	• 5.47 – 5.725 GHz
	• 5.825 – 5.850 GHz
Data Rates	• 802.11b: 1, 2, 5.5, 11 Mbps
	• 802.11g: 6, 9, 12, 18, 24, 36, 48, 54 Mbps
	• 802.11a: 6, 9, 12, 18, 24, 36, 48, 54 Mbps
	• 802.11n: MCS 0 ~ MCS 15, (20MHz, and 40MHz)
	• 802.11ac: MCS0 ~ MCS9, (1SS, and 2SS) (20MHz, 40MHz & 80MHz)
Modulation	Direct Sequence Spread Spectrum
	BPSK, QPSK, CCK, 16-QAM, 64-QAM, 256-QAM
Security ¹	• IEEE and WiFi compliant 64 / 128 bit WEP encryption for a/b/g mode only
	AES-CCMP: 128 bit in hardware
	• 802.1x authentication
	• WPA, WPA2: 802.1x. WPA-PSK, WPA2-PSK, TKIP, and AES.
	WPA2 certification
	• IEEE 802.11i
	Cisco Certified Extensions, all versions through CCX4 and CCX Lite
	• WAPI
Network Architecture	Ad-hoc (Peer to Peer)
Models	Infrastructure (Access Point Required)
Roaming	IEEE 802.11 compliant roaming between access points
Output Power ²	• 802.11b: +18.5dBm minimum
	• 802.11g: +17.5dBm minimum
	• 802.11a: +18.5dBm minimum
	• 802.11n HT20(2.4GHz): +15.5dBm minimum
	• 802.11n HT40(2.4GHz): +14.5dBm minimum



<u> </u>			
	-	Hz): +15.5dBm minimum	
	• 802.11n HT40(5G	Hz): +14.5dBm minimum	
	• 802.11ac VHT80(5GHz): +11.5dBm minimum	
)(5GHz): +11.5dBm minimum	
Power Consumption	 Transmit mode2.0 	0 W	
	Receive mode 1.6 W		
	• Idle mode (PSP) 180 mW (WLAN Associated)		
		(WLAN unassociated)	
	 Connected Standt 		
	• Radio disabled 8 r		
Power Management		ss compliant power management	
-	802.11 compliant p		
Receiver Sensitivity ³	802.11b, 1Mbps: -9		
	802.11b, 11Mbps: -		
	802.11a/g, 6Mbps:		
	-	s: -72dBm maximum	
	802.11n, MCS07: -6		
	802.11n, MCS15: -6		
	802.11ac, MCS0: -8		
	802.11ac, MCS9: -5		
Antenna type		enna with spatial diversity, mounted in the display enclosure Two	
	embedded dual band 2.4/5 GHz antennas are provided to the card to support WLAN MIMO		
	communications and Bluetooth communications		
Form Factor	PCI-Express M.2 MiniCard		
Dimensions	Type 2230: 2.3 x 22.0 x 30.0 mm		
Weight	Type 2230: 2.8g		
Operating Voltage	3.3v +/- 9%		
Temperature	Operating	14° to 158° F (–10° to 70° C)	
	Non-operating	-40° to 176° F (-40° to 80° C)	
Humidity	Operating	10% to 90% (non-condensing)	
	Non-operating	5% to 95% (non-condensing)	
Altitude	Operating	0 to 10,000 ft (3,048 m)	
	Non-operating	0 to 50,000 ft (15,240 m)	
LED Activity		OFF; LED White – Radio ON	
HP Integrated Module with Bluetoo	th 4.0/4.1/4.2 Wireles	ss Technology	
Bluetooth® Specification	4.0/4.1/4.2 Complia	nt	
Frequency Band	2402 to 2480 MHz		
Number of Available Channels	Legacy: 0~79 (1 MHz	z/CH)	
	BLE: 0~39 (2 MHz/CI	-	
Data Rates and Throughput	Legacy: 3 Mbps data rate; throughput up to 2.17 Mbps		
	BLE: 1 Mbps data rate; throughput up to 0.2 Mbps		
	Legacy: Synchronous Connection Oriented links up to 3, 64 kbps, voice channels		
	Legacy: Asynchronous Connection Less links 2178.1 kbps/177.1 kbps asymmetric (3-DH5) or 864 kbps symmetric (3-EV5)		
T			
Transmit Power	The Bluetooth component shall operate as a Class II Bluetooth device with a maximum		
	transmit power of + 4 dBm for BR and EDR.		
Power Consumption	Peak (Tx) 330 mW Peak (Rx) 230 mW Selective Suspend 17 mW		
Electrical Interface	USB 2.0 compliant		
Bluetooth® Software Supported	Microsoft Windows E	Bluetooth® Software	
Link Topology			
Power Management	Microsoft Windows	ACPI, and USB Bus Support	
Certifications			



	FCC (47 CFR) Part 15C, Section 15.247 & 15.249
	ETS 300 328, ETS 300 826
	Low Voltage Directive IEC950
	UL, CSA, and CE Mark
Bluetooth Profiles Supported	BT4.1-ESR 5/6/7 Compliance
	LE Link Layer Ping
	LE Dual Mode
	LE Link Layer
	LE Low Duty Cycle Directed Advertising
	LE L2CAP Connection Oriented Channels
	Train Nudging & Interlaced Scan
	BT4.2 ESR08 Compliance
	LE Secure Connection- Basic/Full
	LE Privacy 1.2 –Link Layer Privacy
	LE Privacy 1.2 –Extended Scanner Filter Policies
	LE Data Packet Length Extension
	FAX Profile (FAX)
	Basic Imaging Profile (BIP)2
	Headset Profile (HSP)
	Hands Free Profile (HFP)
	Advanced Audio Distribution Profile (A2DP)

Realtek RTL8821CE 802.11ac	1x1 with Bluetooth® M.2 Combo Card	
Wireless LAN Standards	IEEE 802.11a	
	IEEE 802.11b	
	IEEE 802.11g	
	IEEE 802.11n	
	IEEE 802.11ac	
Interoperability	Wi-Fi certified	
Frequency Band	802.11b/g/n	
	• 2.402 – 2.482 GHz	
	802.11a/n	
	• 4.9 – 4.95 GHz (Japan)	
	• 5.15 – 5.25 GHz	
	• 5.25 – 5.35 GHz	
	• 5.47 – 5.725 GHz	
	• 5.825 – 5.850 GHz	
Data Rates	• 802.11b: 1, 2, 5.5, 11 Mbps	
	• 802.11g: 6, 9, 12, 18, 24, 36, 48, 54 Mbps	
	• 802.11a: 6, 9, 12, 18, 24, 36, 48, 54 Mbps	
	• 802.11n: MCS 0 ~ MCS 15, (20MHz, and 40MHz)	
	• 802.11ac : MCS0 ~ MCS9, (1SS, and 2SS) (20MHz, 40MHz, and 80MHz)	
Modulation	Direct Sequence Spread Spectrum	
	BPSK, QPSK, CCK, 16-QAM, 64-QAM, 256-QAM	
Security	• IEEE and WiFi compliant 64 / 128 bit WEP encryption for a/b/g mode only	
	AES-CCMP: 128 bit in hardware	
	• 802.1x authentication	
	• WPA, WPA2: 802.1x. WPA-PSK, WPA2-PSK, TKIP, and AES.	
	WPA2 certification	
	• IEEE 802.11i	
	Cisco Certified Extensions, all versions through CCX4 and CCX Lite	
	• WAPI	
Network Architecture	Ad-hoc (Peer to Peer)	
Models	Infrastructure (Access Point Required)	
Roaming	IEEE 802.11 compliant roaming between access points	



Output Power ²	• 802.11b: +14dBr		
	• 802.11g: +12dBm minimum • 802.11a: +12dBm minimum		
		4GHz): +12dBm minimum	
		4GHz): +12dBm minimum	
		GHz): +10dBm minimum	
		GHz): +10dBm minimum	
Power Consumption	• Transmit mode2	(5GHz): +10dBm minimum	
Power Consumption	• Receive mode		
		1.6 W 180 mW (WLAN Associated)	
		/ (WLAN unassociated)	
	Connected Stand		
	Radio disabled 8		
Power Management		ess compliant power management	
rowei management		power saving mode	
Receiver Sensitivity ³		93.5dBm maximum	
Receiver Sensitivity		-84dBm maximum	
		: -86dBm maximum	
		s: -72dBm maximum	
	802.11n, MCS07: -		
	802.11n, MCS15: -		
	802.11ac, MCS0: -		
	802.11ac, MCS9: -59dBm maximum		
Antenna type	High efficiency antenna.		
	One embedded dual band 2.4/5 GHz antenna is provided to the card to support WLAN		
	communications and Bluetooth communications		
Form Factor	PCI-Express M.2 M	iniCard	
Dimensions	Type 2230: 2.3 x 2	2.0 x 30.0 mm	
Weight	Type 2230: 2.8g		
Operating Voltage	3.3v +/- 9%		
Temperature	Operating	14° to 158° F (–10° to 70° C)	
	Non-operating	-40° to 176° F (-40° to 80° C)	
Humidity	Operating	10% to 90% (non-condensing)	
	Non-operating	5% to 95% (non-condensing)	
Altitude	Operating	0 to 10,000 ft (3,048 m)	
	Non-operating	0 to 50,000 ft (15,240 m)	
LED Activity	LED Amber – Radio	OFF; LED White – Radio ON	
HP Integrated Module with Blueto	oth® 4.0/4.1/4.2 Wire	less Technology	
Bluetooth® Specification	4.0/4.1/4.2 Complia	ant	
Frequency Band	2402 to 2480 MHz		
Number of Available Channels	Legacy: 0~79 (1 MH	Iz/CH)	
rumber of Avaitable enamicis	BLE: 0~39 (2 MHz/0		
Data Rates and Throughput			
vata kates anu Tinougnput	Legacy: 3 Mbps data rate; throughput up to 2.17 Mbps BLE: 1 Mbps data rate; throughput up to 0.2 Mbps		
	1 31 1		
	Legacy: Synchronous Connection Oriented links up to 3, 64 kbps, voice channels		
	Legacy: Asynchronous Connection Less links 2178.1 kbps/177.1 kbps asymmetric (3-DH5) or 864 kbps symmetric (3-EV5)		
Turner and the Rev			
Transmit Power		mponent shall operate as a Class II Bluetooth® device with a maximum	
		+4 dBm for BR and EDR.	
Power Consumption	Peak (Tx) 330 mW		
	Peak (Rx) 230 mW		
	Selective Suspend	I / mw	



Electrical Interface	USB 2.0 compliant	
Bluetooth® Software Supported Link Topology	Microsoft Windows Bluetooth® Software	
Power Management	Microsoft Windows ACPI, and USB Bus Support	
Certifications	ETS 300 328, ETS 300 826 Low Voltage Directive IEC950 UL, CSA, and CE Mark	
Bluetooth Profiles Supported	BT4.1-ESR 5/6/7 Compliance LE Link Layer Ping LE Dual Mode LE Link Layer LE Low Duty Cycle Directed Advertising LE L2CAP Connection Oriented Channels Train Nudging & Interlaced Scan BT4.2 ESR08 Compliance LE Secure Connection- Basic/Full LE Privacy 1.2 –Link Layer Privacy LE Privacy 1.2 –Extended Scanner Filter Policies LE Data Packet Length Extension FAX Profile (FAX) Basic Imaging Profile (BIP)2 Headset Profile (HSP) Hands Free Profile (HFP) Advanced Audio Distribution Profile (A2DP)	

Realtek RTL8723DE 802.11b/g	g/n 1x1 with Bluetooth® M.2 Combo Card	
Wireless LAN Standards	IEEE 802.11b	
	IEEE 802.11g	
	IEEE 802.11n	
Interoperability	Wi-Fi certified	
Frequency Band	802.11b/g/n	
	• 2.402 – 2.482 GHz	
Data Rates	• 802.11b: 1, 2, 5.5, 11 Mbps	
	• 802.11g: 6, 9, 12, 18, 24, 36, 48, 54 Mbps	
	• 802.11n: MCS 0 ~ MCS 7, (20MHz, and 40MHz)	
Modulation	Direct Sequence Spread Spectrum	
	BPSK, QPSK, CCK, 16-QAM, 64-QAM	
Security ¹	• IEEE and WiFi compliant 64 / 128 bit WEP encryption for a/b/g mode only	
	AES-CCMP: 128 bit in hardware	
	• 802.1x authentication	
	• WPA, WPA2: 802.1x. WPA-PSK, WPA2-PSK, TKIP, and AES.	
	WPA2 certification	
	• IEEE 802.11i	
	 Cisco Certified Extensions, all versions through CCX4 and CCX Lite 	
	• WAPI	
Network Architecture	Ad-hoc (Peer to Peer)	
Models	Infrastructure (Access Point Required)	
Roaming	IEEE 802.11 compliant roaming between access points	
Output Power ²	• 802.11b: +14dBm minimum	
	• 802.11g: +12dBm minimum	
	• 802.11n HT20(2.4GHz): +12dBm minimum	
	• 802.11n HT40(2.4GHz): +12dBm minimum	
Power Consumption	Transmit mode2.0 W	



	1		
	• Receive mode 1		
		180 mW (WLAN Associated)	
	• Idle mode 50 mW	/ (WLAN unassociated)	
	Connected Standby 10mW		
	• Radio disabled 8	mW	
Power Management	ACPI and PCI Expre	ss compliant power management	
	802.11 compliant	power saving mode	
Receiver Sensitivity ³	802.11b, 1Mbps : -	93.5dBm maximum	
	802.11b, 11Mbps:	-84dBm maximum	
	802.11g, 6Mbps : -	·86dBm maximum	
	802.11g, 54Mbps:	-72dBm maximum	
	802.11n, MCS07 : -67dBm maximum		
Antenna type	High efficiency ant	enna.	
	One embedded dual band 2.4/5 GHz antenna is provided to the card to support WLAN		
	communications a	nd Bluetooth communications	
Form Factor	PCI-Express M.2 MiniCard		
Dimensions	Type 2230: 2.3 x 22.0 x 30.0 mm		
Weight	Type 2230: 2.8g		
Operating Voltage	3.3v +/- 9%		
Temperature	Operating	14° to 158° F (–10° to 70° C)	
	Non-operating	-40° to 176° F (-40° to 80° C)	
Humidity	Operating	10% to 90% (non-condensing)	
	Non-operating	5% to 95% (non-condensing)	
Altitude	Operating	0 to 10,000 ft (3,048 m)	
	Non-operating	0 to 50,000 ft (15,240 m)	
LED Activity		OFF; LED White – Radio ON	

HP Integrated Module with Bluetod	oth® 4.0/4.1/4.2 Wireless Technology	
Bluetooth® Specification	4.0/4.1/4.2 Compliant	
Frequency Band	2402 to 2480 MHz	
Number of Available Channels	Legacy: 0~79 (1 MHz/CH) BLE: 0~39 (2 MHz/CH)	
Data Rates and Throughput	Legacy: 3 Mbps data rate; throughput up to 2.17 Mbps	
	BLE: 1 Mbps data rate; throughput up to 0.2 Mbps	
	Legacy: Synchronous Connection Oriented links up to 3, 64 kbps, voice channels Legacy: Asynchronous Connection Less links 2178.1 kbps/177.1 kbps asymmetric (3-DH5) or 864 kbps symmetric (3-EV5)	
Transmit Power	The Bluetooth® component shall operate as a Class II Bluetooth® device with a maximum transmit power of +4 dBm for BR and EDR.	
Power Consumption	Peak (Tx) 330 mW Peak (Rx) 230 mW Selective Suspend 17 mW	
Electrical Interface	USB 2.0 compliant	
Bluetooth® Software Supported Link Topology	Microsoft Windows Bluetooth® Software	
Power Management	Microsoft Windows ACPI, and USB Bus Support	
Certifications	ETS 300 328, ETS 300 826 Low Voltage Directive IEC950 UL, CSA, and CE Mark	
Bluetooth Profiles Supported	BT4.1-ESR 5/6/7 Compliance LE Link Layer Ping LE Dual Mode	



LE Link Layer
LE Low Duty Cycle Directed Advertising
LE L2CAP Connection Oriented Channels
Train Nudging & Interlaced Scan
BT4.2 ESR08 Compliance
LE Secure Connection- Basic/Full
LE Privacy 1.2 –Link Layer Privacy
LE Privacy 1.2 –Extended Scanner Filter Policies
LE Data Packet Length Extension
FAX Profile (FAX)
Basic Imaging Profile (BIP)2
Headset Profile (HSP)
Hands Free Profile (HFP)
Advanced Audio Distribution Profile (A2DP)



Technical Specifications – Input/Output Devices

I/O DEVICES

HP Business Slim Standalone Wired Keyboard

Physical Characteristics Keys 104, 105, 106, 107, 109 layout (depending upon country)

Dimensions 171.97 x 68.35 x 8.27 in (436.8± 1.5 x 137.6± 1.0 x 21.0±

 $(L \times W \times H)$ 1.0 cm)

Weight 1.32 lb (0.6± 0.08 kg)

Electrical Operating voltage 4.4-5.25VDC

Power consumption 50-mA maximum (with 5 VDC power supplied and three

LEDs ON)

System interface USB or PS/2

ESD Contact Discharge: 2, 4,6,8KV

Air Discharge: 2, 4, 8,10,12.5KV

EMI - RFI Conforms to FCC rules for a Class B computing device

Mechanical Keycaps Low-profile design

Switch actuation 60±12.5g nominal peak force with tactile feedback

Switch life 10 million keystrokes (Life tester)

Switch type Contamination-resistant switch membrane

Key-leveling mechanisms For all double-wide and greater-length keys

Cable length 6 ft (1.8 m)

Environmental Acoustics 43-dBA maximum sound pressure level

Operating temperature 50° to 122° F (10° to 50° C)

Non-operating temperature Minus 30 degress to 60 degress Celsius

Operating humidity 10% to 90% (non-condensing at ambient)

Non-operating humidity 20% to 80% (non-condensing at ambient)

Operating shock 40 g, six surfaces

Non-operating shock 80 g, six surfaces

Operating vibration 2-g peak acceleration

Non-operating vibration 4-g peak acceleration

Drop (out of box) 26 in (66 cm) on carpet, six-drop sequence

Drop (in box) 30 in (76.2 cm) on concrete, 16-drop sequence

Approvals UL, FCC, CE Mark, TUV GS, VCCI, BSMI, C-Tick, KC

Ergonomic compliance ANSI HFS 100, ISO 9241-4, and TUVGS





HP USB Business Slim Wired SmartCard CCID Keyboard

Physical Characteristics Keys 104, 105, 109 layout (depending upon country)

Dimensions 17.34 x 5.68 x 0.78in (440.6 x 144.5 x 1.98 cm)

(L x W x H)

Weight 1.32 lb (598g)

Electrical Operating voltage 5 VDC, +/-5%

Power consumption 100mA (All LED on)

System interface USB Type A plug connector

ESD Contact Discharge: 8 KV Air Discharge: 12.5 KV

EMI - RFI Conforms to FCC rules for a Class B computing device

Mechanical Keycaps Low-profile design

Switch actuation 60±10g nominal peak force with tactile feedback

Switch life 10 million keystrokes (Life tester)

Switch type Contamination-resistant switch membrane

Key-leveling mechanisms For all double-wide and greater-length keys

Cable length 6 ft (1.8 m)

Environmental Acoustics 43-dBA maximum sound pressure level

Operating temperature 50° to 122° F (10° to 50° C) Non-operating temperature -22° to 140° F (-30° to 60° C)

Operating humidity 10% to 90% (non-condensing at ambient)
Non-operating humidity 20% to 80% (non-condensing at ambient)

Operating shock 40 g, six surfaces

Non-operating shock 80 g, six surfaces

Operating vibration 2-g peak acceleration

Non-operating vibration 4-g peak acceleration

Drop (out of box) 26 in (66 cm) on carpet, six-drop sequence

Drop (in box) 30 in (76.2 cm) on concrete, 16-drop sequence

Approvals CE Marking, TUV, EAC, FCC, cULus/CSAus, ICES, RCM, VCCI, KCC, BSMI, KCC, EAC, ICES, RCM

Ergonomic compliance ISO 9241-4, TUVGS



HP USB & PS/2 Washable Standalone Wired Keyboard

Physical Characteristics Keys 104, 105 layout (depending upon country)

Dimensions 17.68 x 6.68 x 1.22 in (449.18 x 169.66 x 31.2 mm)

(LxWxH)

Weight 1.57 lb (710g)

Electrical Operating voltage 5V +- 5%

Power consumption 50mA

System interface USB Type A plug connector

ESD Contact Discharge: 8 KV Air Discharge: 15 KV

EMI - RFI Conforms to FCC rules for a Class B computing device

Mechanical Keycaps Low-profile design

Switch actuation 55±10g nominal peak force with tactile feedback

Switch life 20 million keystrokes (Life tester)

Switch type Contamination-resistant switch membrane
Key-leveling mechanisms For all double-wide and greater-length keys

Cable length ft (2.2 m)

Environmental Acoustics 43-dBA maximum sound pressure level

Operating temperature 50° to 122° F (10° to 50° C) Non-operating temperature -4° to 149° F (-20° to 65° C)

Operating humidity 10% to 95% (non-condensing at ambient)
Non-operating humidity 0% to 95% (non-condensing at ambient)

Operating shock 40 g, six surfaces

Non-operating shock 80 g, six surfaces

Operating vibration 2-g peak acceleration

Non-operating vibration 4-g peak acceleration

Drop (out of box) 26 in (66 cm) on carpet, six-drop sequence

Drop (in box) 30 in (76.2 cm) on concrete, 16-drop sequence

ApprovalsUL, cUL, FCC, CE, TUV GS, VCCI, BSMI, C-Tick, KCC, USB-IF, WHQL, EN/IEC 60601-1, IP66/NEMA4X

Ergonomic compliance ANSI HFS 100, ISO 9241-4, and TUVGS



HP Premium Standalone Wireless Keyboard

Physical Characteristics Keys 104, 105 layout (depending upon country)

Dimensions

(L x W x H) 17.04 x 5.55 x 0.52 in (433 x 141 x13.2 mm)

Weight 1.54 lb (698g)

Electrical Operating voltage 5 VDC, +/-5%

Power consumption 35mA (All LED on)

System interface USB Type A plug connector

ESD Contact Discharge: 8 KV Air Discharge: 15 KV

EMI - RFI Conforms to FCC rules for a Class B computing device

Mechanical Keycaps Low-profile design

Switch actuation 60±10g nominal peak force with tactile feedback

Switch life 10 million keystrokes (Life tester)

Switch type Contamination-resistant switch membrane
Key-leveling mechanisms For all double-wide and greater-length keys

Cable length 6 ft (1.8 m)

Environmental Acoustics 43-dBA maximum sound pressure level

Operating temperature 50° to 122° F (10° to 50° C) Non-operating temperature -22° to 140° F (-30° to 60° C)

Operating humidity 10% to 90% (non-condensing at ambient)
Non-operating humidity 20% to 80% (non-condensing at ambient)

Operating shock 40 g, six surfaces

Non-operating shock 80 g, six surfaces

Operating vibration 2-g peak acceleration

Non-operating vibration 4-g peak acceleration

Drop (out of box) 26 in (66 cm) on carpet, six-drop sequence

Drop (in box) 30 in (76.2 cm) on concrete, 16-drop sequence

Approvals UL, FCC, CE Mark, TUV GS, VCCI, BSMI, C-Tick, KC



HP USB Premium Wired Keyboard

Physical Characteristics Keys 104, 105 layout (depending upon country)

Dimensions

(L x W x H) 17.04 x 5.55 x 0.52 in (433 x 141 x13.2 mm)

Weight 1.54 lb (698g)

Electrical Operating voltage 5 VDC, +/-5%

Power consumption 35mA (All LED on)

System interface USB Type A plug connector

ESD Contact Discharge: 8 KV Air Discharge: 15 KV

EMI - RFI Conforms to FCC rules for a Class B computing device

Mechanical Keycaps Low-profile design

Switch actuation 60±10g nominal peak force with tactile feedback

Switch life 10 million keystrokes (Life tester)

Switch type Contamination-resistant switch membrane
Key-leveling mechanisms For all double-wide and greater-length keys

Cable length 6 ft (1.8 m)

Environmental Acoustics 43-dBA maximum sound pressure level

Operating temperature 50° to 122° F (10° to 50° C) Non-operating temperature -22° to 140° F (-30° to 60° C)

Operating humidity 10% to 90% (non-condensing at ambient)
Non-operating humidity 20% to 80% (non-condensing at ambient)

Operating shock 40 g, six surfaces

Non-operating shock 80 g, six surfaces

Operating vibration 2-g peak acceleration

Non-operating vibration 4-g peak acceleration

Drop (out of box) 26 in (66 cm) on carpet, six-drop sequence

Drop (in box) 30 in (76.2 cm) on concrete, 16-drop sequence

Approvals UL, FCC, CE Mark, TUV GS, VCCI, BSMI, C-Tick, KC



HP Collaboration Wireless Keyboard

Physical Characteristics Keys 109,110 layout (depending upon country)

Dimensions

(L x W x H) 17.04 x 5.55 x 0.52 in (433 x 141 x13.2 mm)

Weight 1.54lb (700g)

Electrical Operating voltage 4.2VDC, +/-5%

Power consumption 70mA (All LED on)

System interface USB Type A plug connector

ESD Contact Discharge: 8 KV Air Discharge: 15 KV

EMI - RFI Conforms to FCC rules for a Class B computing device

Mechanical Keycaps Low-profile design

Switch actuation 60±10g nominal peak force with tactile feedback

Switch life 10 million keystrokes (Life tester)

Switch type Contamination-resistant switch membrane

Key-leveling mechanisms For all double-wide and greater-length keys

Cable length 6 ft (1.8 m)

Environmental Acoustics 43-dBA maximum sound pressure level

Operating temperature 50° to 122° F (10° to 50° C) Non-operating temperature -22° to 140° F (-30° to 60° C)

Operating humidity 10% to 85% (non-condensing at ambient)
Non-operating humidity 20% to 80% (non-condensing at ambient)

Operating shock 40 g, six surfaces

Non-operating shock 80 g, six surfaces

Operating vibration 2-g peak acceleration

Non-operating vibration 4-g peak acceleration

Drop (out of box) 26 in (66 cm) on carpet, six-drop sequence

Drop (in box) 30 in (76.2 cm) on concrete, 16-drop sequence

Approvals UL, FCC, CE Mark, VCCI, BSMI, KCC, EAC, ICES, RCM, EMC



HP USB Collaboration Wired Keyboard

Physical Characteristics Keys 109,110 layout (depending upon country)

Dimensions 17.04 x 5.55 x 0.52 in (433 x 141 x13.2 mm)

 $(L \times W \times H)$

Weight 1.48 lb (670g)

Electrical Operating voltage 5 VDC, +/-5%

Power consumption 70mA (All LED on)

System interface USB Type A plug connector

ESD Contact Discharge: 8 KV Air Discharge: 15 KV

EMI - RFI Conforms to FCC rules for a Class B computing device

Mechanical Keycaps Low-profile design

Switch actuation 60±10g nominal peak force with tactile feedback

Switch life 10 million keystrokes (Life tester)

Switch type Contamination-resistant switch membrane

Key-leveling mechanisms For all double-wide and greater-length keys

Cable length 6 ft (1.8 m)

Environmental Acoustics 43-dBA maximum sound pressure level

Operating temperature 50° to 122° F (10° to 50° C) Non-operating temperature -22° to 140° F (-30° to 60° C)

Operating humidity 10% to 85% (non-condensing at ambient)
Non-operating humidity 20% to 80% (non-condensing at ambient)

Operating shock 40 g, six surfaces

Non-operating shock 80 g, six surfaces

Operating vibration 2-g peak acceleration

Non-operating vibration 4-g peak acceleration

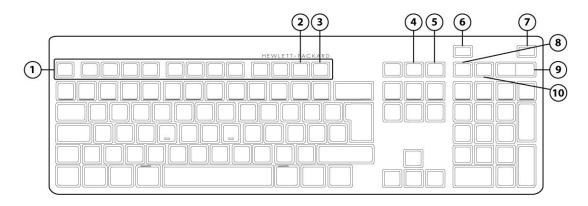
Drop (out of box) 26 in (66 cm) on carpet, six-drop sequence

Drop (in box) 30 in (76.2 cm) on concrete, 16-drop sequence

Approvals UL, FCC, CE Mark, VCCI, BSMI, KCC, EAC, ICES, RCM, EMC

Technical Specifications – Input/Output Devices

HP USB Conferencing Wired Keyboard



- Function Keys
 F11 Lync or Skype for Business Contact list¹
- 3. F12 Lync or Skype for Business Calendar²
- 4. Share Screen
- 5. Stop Webcam

- 6. End/Decline a Call
- 7. Answer a Call
- 8. Microphone Mute
- 9. Volume Up/Down
- 10. Audio Mute
- 1. Microsoft Lync 2013, or Skype for Business, or Microsoft Outlook 2013 Contact list
- 2. Microsoft Lync 2013, or Skype for Business, or Microsoft Outlook 2013 Calendar

HP USB Wired Keyboard

Physical Characteristics	Keys	104, 105, 106, 108, 109 layouts
	Dimensions (L x W x H)	18.12 x 6.47 x 1.10 in (460.28 x 164.31 x 27.88 mm)
	Weight	1.98 lb (900g) min
Electrical	Operating voltage	5 VDC, +/-5%
	Power consumption	50mA Max (All LED on)
	System interface	USB Type A plug connector
	ESD	Contact Discharge: 8 KV Air Discharge: 15 KV
	EMI - RFI	Conforms to FCC rules for a Class B computing device
Mechanical	Keycaps	Low-profile design
	Switch actuation	60±14g nominal peak force with tactile feedback
	Switch life	20 million keystrokes (Life tester)
	Switch type	Contamination-resistant switch membrane
	Key-leveling mechanisms	For all double-wide and greater-length keys
	Cable length	6 ft (1.8 m)
Environmental	Acoustics	43-dBA maximum sound pressure level
	Operating temperature	50° to 122° F (10° to 50° C)
	Non-operating temperature	-22° to 140° F (-30° to 60° C)
	Operating humidity	10% to 90% (non-condensing at ambient)

Technical Specifications – Input/Output Devices

Non-operating humidity 20% to 80% (non-condensing at ambient)

Operating shock 40 g, six surfaces
Non-operating shock 80 g, six surfaces
Operating vibration 2-g peak acceleration
Non-operating vibration 4-g peak acceleration

Drop (out of box) 26 in (66 cm) on carpet, six-drop sequence

Drop (in box) 30 in (76.2 cm) on concrete, 16-drop sequence

Approvals CUL, FCC, CE Mark, TUV GS, VCCI, BSMI, RCM, KCC, EAC

Ergonomic compliance TUVGS

Standalone Wired Keyboard Value

Physical Characteristics Keys 104, 105 layout (depending upon country)

Dimensions 18.15 x 6.02 x 1.08 in (461 x 153 x 27.4 mm) (L x W x H)

Weight 1.32 lb (600g) min

Electrical Operating voltage 5 VDC, +/-5%

Power consumption 50mA Max (All LED on)

System interface USB Type A plug connector

ESD Contact Discharge: 8 KV Air Discharge: 15 KV

EMI - RFI Conforms to FCC rules for a Class B computing device

Mechanical Keycaps Mid-profile design

Switch actuation 60±10g nominal peak force with tactile feedback

Switch life 10 million keystrokes (Life tester)

Switch type Contamination-resistant switch membrane
Key-leveling mechanisms For all double-wide and greater-length keys

Cable length 6 ft (1.8 m)

Microsoft PC 99 - 2001 Mid-profile design

Environmental Acoustics 43-dBA maximum sound pressure level

Operating temperature 50° to 122° F (10° to 50° C)

Non-operating temperature -22° to 140° F (-30° to 60° C)

Operating humidity 10% to 90% (non-condensing at ambient)
Non-operating humidity 20% to 80% (non-condensing at ambient)

Operating shock 40 g, six surfaces

Non-operating shock 80 g, six surfaces

Operating vibration 2-g peak acceleration

Non-operating vibration 4-g peak acceleration

Drop (out of box) 26 in (66 cm) on carpet, six-drop sequence

Technical Specifications – Input/Output Devices

Drop (in box) 30 in (76.2 cm) on concrete, 16-drop sequence

Approvals UL, FCC, CE Mark, TUV GS, VCCI, BSMI, RCM, KCC, EAC

Ergonomic compliance TUVGS

HP USB Keyboard Healthcare Edition

Physical Characteristics Keys 98 (US layout), 99(EU layout)

Dimensions (L x W x H)

s 13.6x4.5x1.0 in (345x115x25 mm) (L x W x H)

(L x W x H)

Weight 0.7 lbs (307 g)

Electrical Operating voltage 4.75 to 5.25VDC

Power consumption 100-mA maximum

System interface USB Type A plug connector

ESD Contact Discharge: ±4 KV Air Discharge: ±8KV

EMI - RFI Conforms to FCC rules for a Class B computing device

Mechanical Keycaps Low-profile design

Switch actuation 55±10g nominal peak force with tactile feedback

Switch life 8 million keystrokes (Life tester)

Switch type Membrane switch

Key-leveling mechanisms N/A

Cable length 1820+30/-20mm

6 ft (1.8 m)

Environmental Acoustics <40-dBA maximum sound pressure level

Operating temperature 32° to 122° F (0° to 50° C) Non-operating temperature 23° to 131° F (-5° to 55° C)

Operating humidity 10% to 90% (non-condensing at ambient)
Non-operating humidity 20% to 90% (non-condensing at ambient)

Operating shock NA
Non-operating shock NA
Operating vibration NA
Non-operating vibration NA

Drop (out of box) 30 in (76 cm) on carpet, six-drop sequence

Drop (in box) 30 in (76 cm) on steel, 10-drop sequence

Approvals FCC, CE Mark, C-Tick, ICES-003 and IP65.

Ergonomic compliance N/A

Technical Specifications – Input/Output Devices

HP USB Universal Wired Mouse

Dimensions (H x L x W) 4.53 x 2.50 x 1.40 in (115 x 63.46 x 35.48 mmm)

Weight 0.18lb (80g)

Environmental Operating temperature 50° to 122° F (10° to 50° C)

Non-operating temperature -22° to 140° F (-30° to 60° C)

Operating humidity 10% to 90% (non-condensing at ambient)
Non-operating humidity 20% to 80% (non-condensing at ambient)

Operating shock 40 g, six surfaces
Non-operating shock 80 g, six surfaces
Operating vibration 2-g peak acceleration
Non-operating vibration 4-g peak acceleration

Electrical Operating voltage 5 VDC, +/-5%

Power consumption (typical) 50mA Max Resolution 1,000 DPI

Sensor Pixart PAN3606DL

Tracking speed 30 inch/sec (max)

Tracking acceleration 9G(max), 1G=9.8m/s2

Mechanical Connector USB 2.0

Cable length 6 ft (1.8 m)
Color Jack Black

Regulatory approvals Compliant UL, FCC, CE Mark, TUV GS, VCCI, BSMI, RCM, KCC, EAC

HP Optical Mouse

Dimensions (H x L x W) 4.53 x 2.48 x1.46 in (115.2x 63 x37 mm)

Weight 0.22lb (101.6g)

Environmental Operating temperature 41° to 122° F (5° to 50° C)

Non-operating temperature (-4° to 140° F)(-20° to 60° C)

Operating humidity 10% to 85% (non-condensing at ambient)
Non-operating humidity 5% to 95% (non-condensing at ambient)

Operating shock40 g, six surfacesNon-operating shock80 g, six surfacesOperating vibration2-g peak accelerationNon-operating vibration4-g peak accelerationTracking speed30 inch/sec (max)

Tracking acceleration 8G(max), 1G=9.8m/s2

System interface USB or PS/2

Mechanical Switch actuation 60±15g nominal peak force with tactile feedback

Switch life 3 million keystrokes (Life tester)

Switch type Contamination-resistant switch membrane

Electrical

Technical Specifications – Input/Output Devices

Key-leveling mechanisms For all double-wide and greater-length keys

Cable length 6 ft (1.8 m)
Color Jack Black

Regulatory approvals Compliant UL, FCC, CE Mark, TUV GS, VCCI, BSMI, C-Tick, KC

HP USB 1000dpi Laser Mouse

Dimensions (H x L x W) 115 * 62.9 * 37 mm (L * W * H)

Weight 0.22lb (101.6g)

Environmental Operating temperature 50° to 122° F (10° to 50° C)

Non-operating temperature -22° to 140° F (-30° to 60° C)

Operating humidity 10% to 90% (non-condensing at ambient)
Non-operating humidity 20% to 80% (non-condensing at ambient)

Operating shock 40 g, six surfaces
Non-operating shock 80 g, six surfaces
Operating vibration 2-g peak acceleration
Non-operating vibration 4-g peak acceleration

Electrical Operating voltage 5 VDC, +/-5%

Power consumption (typical) 100mA Resolution 1,000 DPI

Sensor PixArt vendor Laser USB mouse sensor

Tracking speed 30 inch/sec (max)

Tracking acceleration 8G(max), 1G=9.8m/s2

MechanicalConnectorUSB 2.0

Cable length 6 ft (1.8 m)
Color Jack Black

Regulatory approvals Compliant UL, FCC, CE Mark, TUV GS, VCCI, BSMI, RCM, KCC, EAC

HP USB Premium Wired Mouse

Dimensions (H x L x W) 4.21 x 2.64 x 1.52 in (107 x 67 x 38.7 mmm)

Weight 0.19lb (90g)

Environmental Operating temperature 50° to 122°F (10° to 50° C)

Non-operating temperature -22° to 140°F (-30° to 60° C)

Operating humidity 10% to 90%

(non-condensing at ambient)

Non-operating humidity 20% to 80%

(non-condensing at ambient)

Operating shock 50 g, 6 surfaces
Non-operating shock 80 g, 6 surfaces
Operating vibration 2 g peak acceleration
Non-operating vibration 4 g peak acceleration

Operating voltage 5 VDC, +/-5%

Electrical

Technical Specifications – Input/Output Devices

Power consumption (typical) 12mA

Resolution 800, 1200, 1600 DPI
Sensor Pixart PAN3606DL
Tracking speed 30 inch/sec (max)

Tracking acceleration 8G(max), 1G=9.8m/s2

Mechanical Connector USB 2.0

Cable length 6 ft (1.8 m)
Color Jack Black

Regulatory approvals Compliant UL, FCC, CE Mark, TUV GS, VCCI, BSMI, C-Tick, KC

HP USB Finger Printer Mouse

Dimensions (H x L x W) 107 x 67 x 38.7 mm

Weight 85 g

Environmental Operating temperature 50° to 122° F (10° to 50° C)

Non-operating temperature -22° to 140° F (-30° to 60° C)

Operating humidity 10% to 90% (non-condensing at ambient) Non-operating humidity 20% to 80% (non-condensing at ambient)

Operating shock40 g, six surfacesNon-operating shock80 g, six surfacesOperating vibration2-g peak acceleration

Non-operating vibration 4-q peak acceleration

Electrical Operating voltage 5 VDC, +/-5%

Power consumption (typical) 130mA Resolution 1,200 DPI

Sensor PixArt vendor Laser USB mouse sensor

Tracking speed 30 inch/sec (max)

Tracking acceleration 8G(max), 1G=9.8m/s2

Mechanical Connector USB 2.0

Cable length 6 ft (1.8 m)
Color Jack Black

Regulatory approvals Compliant UL, FCC, CE Mark, TUV GS, VCCI, BSMI, RCM, KCC, EAC



Technical Specifications – Audio/Multimedia

AUDIO/MULTIMEDIA

HP ProDesk 400 G5 Desktop Mini Business PC

Type Integrated

HD Stereo Codec Conexant CX20632

Audio I/O Ports Front: 1 - Headset connector supports a CTIA style headset and is retaskable as a Line-in, Line-

out, Microphone-in or Headphone-out port

1 - Headphone port

All ports are 3.5mm and support stereo

Internal Speaker Amplifier 2W class D mono amplifier for the internal speaker only. External speakers must be powered Multi-streaming Capable Playback multi-streaming can be enabled in the audio control panel to allow independent audio

streams to be sent to/from the front and rear jacks or integrated speaker.

Sampling Independent sampling rates for DAC's and ADC's; supports resolutions from 16 to 24-bit; 44.1 kHz

to 192 kHz for DAC and 44.1 kHz to 96 kHz for ADC

Yes - Uses OS soft wavetable **Wavetable Syntheses**

Yes **Analog Audio**

of Channels on Line-Out Stereo (Left & Right channels)

Internal Speaker Yes

HP ProDesk 400 G6 Small Form Factor Business PC

Type Integrated

HD Stereo Codec Conexant CX20632

Audio I/O Ports Front: 1 - Headset connector supports a CTIA style headset and is retaskable as a Line-in, Line-

out. Microphone-in or Headphone-out port

1 - Headphone port Rear: Line-out

Line-in

All ports are 3.5mm and support stereo

Internal Speaker Amplifier Multi-streaming Capable

2W class D mono amplifier for the internal speaker only. External speakers must be powered Playback multi-streaming can be enabled in the audio control panel to allow independent audio

streams to be sent to/from the front and rear jacks or integrated speaker.

Independent sampling rates for DAC's and ADC's; supports resolutions from 16 to 24-bit; 44.1 kHz Sampling

to 192 kHz for DAC and 44.1 kHz to 96 kHz for ADC

Yes - Uses OS soft wavetable **Wavetable Syntheses**

Analog Audio

of Channels on Line-Out Stereo (Left & Right channels)

Internal Speaker Yes

Technical Specifications - Audio/Multimedia

HP ProDesk 400 G6 Microtower Business PC

Type Integrated

HD Stereo Codec Conexant CX20632

Audio I/O Ports Front: 1 - Headset connector supports a CTIA style headset and is retaskable as a Line-in, Line-out,

Microphone-in or Headphone-out port

Rear: Line-out

Line-in which is retaskable as a Microphone InputAll ports are 3.5mm and support stereo

Internal Speaker Amplifier 2W class D mono amplifier for the internal speaker only. External speakers must be powered

Multi-streaming Capable Playback multi-streaming can be enabled in the audio control panel to allow independent audio

streams to be sent to/from the front and rear jacks or integrated speaker.

Sampling Independent sampling rates for DAC's and ADC's; supports resolutions from 16 to 24-bit; 44.1 kHz to

192 kHz for DAC and 44.1 kHz to 96 kHz for ADC

Wavetable Syntheses Yes - Uses OS soft wavetable

Analog Audio Yes

of Channels on Line-Out Stereo (Left & Right channels)

Internal Speaker Yes

HP ProOne 400 G5 AIO PC

Type Integrated

HD Stereo Codec Conexant CX3601

Audio I/O Ports Side 3.5mm headset connector supports an OMTP or CTIA style headset and is re-taskable as a

Line-in, Line-out, Microphone-in or Headphone-out port

Internal Speaker Amplifier 2W per channel class D stereo amplifier for the internal speakers only

Multi-streaming Capable Playback multi-streaming allows independent audio streams to be sent to/from the side jack and

integrated speakers.

Sampling Independent sampling rates for DAC's and ADC's; supports resolutions from 16 to 24-bit; 44.1 kHz

to 192 kHz for DAC and 44.1 kHz to 96 kHz for ADC

Wavetable Syntheses Yes – Uses OS Soft Wavetable

Analog Audio Yes

of Channels on Line-Out Stereo (Left & Right channels)

Internal Speaker Yes - Stereo

INTEGRATED WEBCAM AND MICROPHONE

Optional integrated 1 MP HD RGB webcam & microphone; maximum resolution of 1280 x 720
Optional integrated 2 MP Full HD RGB webcam & microphone; maximum resolution of 1920 x 1080
Optional integrated 2 MP Full HD RGB webcam with IR sensor & microphone; maximum resolution of 1920 x 1080





Technical Specifications – Power

POWER

HP ProDesk 400 G5 Desktop Mini Business PC Unit Environment and Operating Conditions

Temperature Range Operating: 5°C ~35°C

Non-Operating: -40°C ~66°C

Relative Humidity Operating: 5% to 90% relative humidity at max inlet temperature

Non-Operating: 5% to 90% relative humidity at max inlet temperature

Maximum Altitude Operating: 5000m

(unpressurized) Non-operating: 50,000 ft (15240 m)

HP ProDesk 400 G6 Small Form Factor Business PC

Unit Environment and Operating Conditions

Temperature Range Operating: 5°C ~35°C

Non-Operating: -40°C ~66°C

Relative Humidity Operating: 5% to 90% relative humidity at max inlet temperature

Non-Operating: 5% to 90% relative humidity at max inlet temperature

Maximum Altitude Operating: 5000m

(unpressurized) Non-operating: 50,000 ft (15240 m)

HP ProDesk 400 G6 Microtower Business PC Unit Environment and Operating Conditions

Temperature Range Operating: 5°C ~35°C

Non-Operating: -40°C ~66°C

Relative Humidity Operating: 5% to 90% relative humidity at max inlet temperature

Non-Operating: 5% to 90% relative humidity at max inlet temperature

Maximum Altitude Operating: 5000m

(unpressurized) Non-operating: 50,000 ft (15240 m)

HP ProOne 400 G5 AIO PC

Unit Environment and Operating Conditions

Temperature Range Operating: 5°C ~35°C

Non-Operating: -40°C ~66°C

Relative Humidity Operating: 5% to 90% relative humidity at max inlet temperature

Non-Operating: 5% to 90% relative humidity at max inlet temperature

Maximum Altitude Operating: 5000m

(unpressurized) Non-operating: 50,000 ft (15240 m)

<u>DM</u>	<u>SFF</u>	<u>MT</u>	<u>AiO</u>
65W EPS, 88% average efficiency at 115V & 89% at 230Vac	N/A	N/A	90W EPS, active PFC, 88% efficiency in 115Vac / 89% efficiency in 230Vac 120W EPS, active PFC, 88% efficiency in 115Vac / 89% efficiency in 230Vac



Technical Specifications – Power

80 PLUS Gold	N/A	180W active PFC / 80 PLUS Gold 87/90/87% efficient at 20/50/100% load (115V)	180W active PFC / 80 PLUS Gold 87/90/87% efficient at 20/50/100% load (115V)	150W EPS, active PFC, 88% efficiency in 115Vac / 89% efficiency in 230Vac
			310W active PFC / 80 PLUS Gold 87/90/87% efficient at 20/50/100% load (115V)	
	N/A	180W active PFC / 80 PLUS Platinum 90/92/89% efficient at 20/50/100% load (115V) 91/93/90% efficient at 20/50/100% load (230V)	250W active PFC / 80 PLUS Platinum 90/92/89% efficient at 20/50/100% load (115V) 91/93/90% efficient at 20/50/100% load (230V)	N/A
Operating Voltage Range	90Vac~264Vac	90Vac~264Vac	90Vac~264Vac	90Vac~264Vac
Rated Voltage Range	100Vac~240Vac	100Vac~240Vac	100Vac~240Vac	100Vac~240Vac
Rated Line Frequency	50HZ~60HZ	50HZ~60HZ	50HZ~60HZ	50HZ~60HZ
Operating Line Frequency	47HZ~63HZ	47HZ~63HZ	47HZ~63HZ	47HZ~63HZ
Rated Input Current				
Rated Input Current with Energy Efficient* Power Supply	65W≦1.6A	180W Gold PSU \leq 3.6A 180W Platinum \leq 2.3A	250W≦3A 310W≦4A 180W≦2.3A	90W≦1.2A 120W≦2.2A 150W≦2.2A
DC Output	+19.5V	+12V	+12V	+19.5V
99: 2102)	the ground wire disconnected, as required for Non-patient Electrical Appliances and Equipment used in a patient care facility or that contact patients in normal use. Per section 10.3.5.1. Less than 100 microamps of leakage current at 264 Vac with the ground wire intact with normal polarity, as	Less than 500 microamps of leakage current at 264 Vac with the ground wire disconnected, as required for Non-patient Electrical Appliances and Equipment used in a patient care facility or that contact patients in normal use. Per section 10.3.5.1. Less than 100 microamps of leakage current at 264 Vac with the ground wire intact with normal polarity, as required for Non-patient	Less than 500 microamps of leakage current at 264 Vac with the ground wire disconnected, as required for Non-patient Electrical Appliances and Equipment used in a patient care facility or that contact patients in normal use. Per section 10.3.5.1. Less than 100 microamps of leakage current at 264 Vac with the ground wire intact with normal polarity, as required for Non-patient	Less than 500 microamps of leakage current at 264 Vac with the ground wire disconnected, as required for Non-patient Electrical Appliances and Equipment used in a patient care facility or that contact patients in normal use. Per section 10.3.5.1. Less than 100 microamps of leakage current at 264 Vac with the ground wire intact with normal polarity, as required for Non-patient
	Electrical Appliances and Equipment used in a	Electrical Appliances and Equipment used in a patient care facility or	Electrical Appliances and Equipment used in a patient care facility or	Electrical Appliances and Equipment used in a patient care facility or

Technical Specifications – Power

	that contact patients in normal use. Per section 10.3.5.1.	· ·	that contact patients in normal use. Per section 10.3.5.1.	that contact patients in normal use. Per section 10.3.5.1.
Power Supply Fan	N/A	50mm variable speed	70mm variable speed	N/A
Power cord length	6.0 ft. (1.83 m)	6.0 ft. (1.83 m)	6.0 ft. (1.83 m)	6.0 ft. (1.83 m)
Dimensions	65W: 102 x 55 x 30 mm	200 x 85 x 53 mm	165 x 95 x 73 mm	90W: 127 x 50 x 30 mm / 132 x 57 x 30 mm 120W: 148 x 75.5 x 25.4 mm 150W: 160 x 80 x 40 mm

The harmonic input current requirements must be met under the following operating conditions:

Load Requirements: 50% and 100%

Input Voltage: 230Vac/50Hz.

For active power factor correction the power factor at 50% &100% loads shall be greater than 0.9 over the entire nominal input voltage range (100-127VAC and 200-240VAC).

Condition	Standard Efficiency	82/85/82%	85/88/85%	87/90/87%	90/92/89%	Input Voltage
10% of Rated Load	-	75%	81%	84%	84%	115Vac/60HZ
20% of Rated Load	-	82%	85%	87%	90%	115Vac/60HZ
50% of Rated Load	-	85%	88%	90%	92%	115Vac/60HZ
50% of Rateu Load	PF>0.9	PF>0.9	PF>0.9	PF>0.9	PF>0.95	
1000/ of Dated Load	70%	82%	85%	87%	89%	115Vac/60HZ
100% of Rated Load	PF>0.9	PF>0.9	PF>0.9	PF>0.9	PF>0.9	230Vac/50HZ

Technical Specifications – Weights and Dimensions

WEIGHTS & DIMENSIONS¹

	<u>DM</u>	<u>SFF</u>	<u>MT</u>
Chassis (W x D x H)	6.97 x 6.89 x 1.35 in 177 x 175 x 34.2 mm	10.6 x 11.7 x 3.74 in 270 x 296 x 95 mm	6.69 x 10.79 x 13.3 in 170 x 274 x 338 mm
System Volume	64 cu in 1.05 L	463 cu in 7.6 L	960 cu in 15.74 L
System Weight ¹	2.74 lbs 1.25 kg	10.14 lbs 4.6 kg	12.06 lbs 5.47 kg
Max Supported Weight (desktop orientation)	N/A	77 lbs 35 kg	77 lbs 35 kg
Packaging Dimension (W x D x H)	19.57 x 5.04 x 8.78 in (497 x 128 x 223 mm)	15.71 x 9.06 x 19.65 in (399 x 230 x 499 mm)	15.35 x 11.73 x 19.65 in (390 x 298 x 499 mm)
	MPP : 19.61 x 9.25 x 5.20 in (498 x 235 x 132 mm)	MPP : 15.71 x 9.06 x 19.65 in (399 x 230 x 499 mm)	MPP : 15.35 x 11.73 x 19.65 in (390 x 298 x 499 mm)
Shipping Weight	6.52 lbs (2.97 kg)	15.59 lbs (7.08 kg)	20.26 lbs (9.2 kg)
	MPP : 7.50 lbs (3.40 kg)	MPP : 16.09 lbs (7.30 kg)	MPP : 20.77 lbs (9.42 kg)
Palletization Profile	18-units per layer 5 or 6 layers max depending on details of air freight 90 or 108 units per pallet depending on details of air freight 45.354 x 39.13 x 57.80 in, 1152 x 994 x 1468 mm (include pallet)	60 per pallet 47.24 x 39.37 x 94.49 in, 1200 x 1000 x 2400 mm (including pallet)	6-units per layer 7 layer max 42 per pallet 47.24 x 39.37 x 86.85 in, 1200 x 1000 x 2206 mm (including pallet)
Palletization Profile (Molded Pulp)	10-units per layer 10 to 19 layers max depending on details of freight 100 or 190 units per pallet depending on details of freight 46.26 x 39.21 x 103.74 in, 1175 x 996 x 2635 mm (including pallet)		
1. Packaging material used will vary 2. Configured with 1 HDD & 1 ODD; I			

Technical Specifications – Weights and Dimensions

All in One Dimensions

Weight

23.8 Non-Touch Product Weight

(Unboxed)

Without Stand: 9.92 ~ 11.68 lbs, 4.50 ~ 5.30 kg Cantilever Stand: 12.24 ~ 14.00 lbs, 5.55 ~ 6.35 kg

Height Adjustable Stand: 14.04 ~ 15.81 lbs, 6.37 ~7.17 kg

23.8 Shipping Weight (Boxed)

Without Stand: 17.49 ~ 21.50 lbs, 7.93 ~ 9.75 kg Cantilever Stand: 20.76 ~ 24.77 lbs, 9.42 ~ 11.24 kg

Height Adjustable Stand: 22.57 ~ 26.58 lbs, 10.24 ~ 12.06kg

23.8 Shipping Weight (Pallet) -

Air Ship Container

Without Stand: 541.72 ~ 662.09 lbs, 245.72 ~ 300.32 kg Cantilever Stand: 390.76 ~ 462.98 lbs, 177.25 ~ 210.01 kg Height Adjustable Stand: 423.3 ~495.52 lbs, 192.01 ~ 224.77 kg

20.0 Non-Touch Product Weight

(Unboxed)

Without Stand: 8.6 ~ 9.81 lbs, 3.9 ~ 4.45 kg Cantilever Stand: 10.91 ~ 12.13 lbs, 4.95 ~ 5.5 kg

Height Adjustable Stand: 12.72 ~ 13.93 lbs, 5.77 ~ 6.32 kg

20.0 Shipping Weight (Boxed) Without Stand: 16.15 ~ 19.63 lbs, 7.33 ~ 8.9 kg

> Cantilever Stand: 18.83 ~ 22.31 lbs, 8.54 ~ 10.12 kg Height Adjustable Stand: 20.64 ~ 24.12 lbs, 9.36 ~ 10.94 kg

20.0 Shipping Weight (Pallet) -

Air Ship Container

Without Stand: 501.86 ~ 606.22 lbs, 227.64 ~ 274.98 kg Cantilever Stand: 469.3 ~ 552.78 lbs, 212.87 ~ 250.74 kg

Height Adjustable Stand: 512.68 ~ 596.17 lbs, 232.55 ~ 270.42 kg

Dimensions (W x D x H)

Without Stand: 21.24 x 2.04 x 13.76 in, 539.6 x 51.9 x 349.6 mm Cantilever Stand: 21.24 x 5.9 x 15.47 in, 539.6 x 149.97 x 393 mm

23.8 System Dimensions

Height Adjustable Stand: 21.24 x 8.21 x 15.44 in, 539.6 x 208.47 x 392.29 mm

23.8 Shipping Dimensions

(Boxed)

Without Stand: 24.88 x 7.16 x 18.31 in, 632 x 182 x 465 mm Cantilever Stand: 25.67 x 10.55 x 18.31 in. 652 x 268 x 465 mm

Height Adjustable Stand: 25.67 x 10.55 x 18.31 in, 652 x 268 x 465 mm

Without Stand: 47.24 x 39.37 x 28.18 in. 1200 x 1000 x 1539 mm

- Air Ship Container

23.8 Shipping Dimensions (Pallet) Cantilever Stand: 47.24 x 39.37 x 28.18 in, 1200 x 1000 x 1539 mm

Height Adjustable Stand: 47.24 x 39.37 x 28.18 in, 1200 x 1000 x 1539 mm

Without Stand: 30 Cantilever Stand: 18

23.8 Pallet Quantity

Height Adjustable Stand: 18

Without Stand: 19.26 x 2.02 x 12.76 in, 489.1 x 51.3 x 324 mm Cantilever Stand: 19.26 x 5.91 x 14.46 in, 489.1 x 150 x 367.4 mm

20.0 System Dimensions

Height Adjustable Stand: 19.26 x 8.21 x 14.44 in, 489.1 x 208.5 x 366.7 mm

Without Stand: 24.88 x 7.17 x 18.31 in, 632 x 182 x 465 mm

20.0 Shipping Dimensions Cantilever Stand: 23.46 x 9.69 x 18.43 in, 596 x 246 x 468 mm (Boxed)

Height Adjustable Stand: 23.46 x 9.69 x 18.43 in, 596 x 246 x 468 mm

- Air Ship Container

20.0 Shipping Dimensions (Pallet) Without Stand: 47.24 x 39.37 x 60.59 in, 1200 x 1000 x 1539 mm Cantilever Stand: 47.24 x 39.37 x 60.94 in, 1200 x 1000 x 1548 mm

Height Adjustable Stand: 47.24 x 39.37 x 60.94 in, 1200 x 1000 x 1548 mm

Without Stand: 47.24 x 39.37 x 60.59 in, 1200 x 1000 x 1539 mm

20.0 Shipping Dimensions (Pallet) Cantilever Stand: 47.24 x 39.37 x 60.94 in, 1200 x 1000 x 1548 mm

- Air Ship Container Height Adjustable Stand: 47.24 x 39.37 x 60.94 in, 1200 x 1000 x 1548 mm Without Stand: 30

Cantilever Stand: 24

20.0 Pallet Quantity Height Adjustable Stand: 24



Miscellaneous Features

MISCELLANEOUS FEATURES

Management Features

- Advanced Configuration and Power Management Interface (ACPI). Allows the system to wake from a low power mode.
 Controls system power consumption, making it possible to place individual cards and peripherals in a low-power or powered-off state without affecting other elements of the system.
- Intel® Wired for Management support; industry wide initiative to make Intel® architecture based PCs, servers and mobile computers more inherently manageable out-of-the-box and over the network
- Dual State Power Button; acts as both an on/off button and a suspend-to-sleep button

Serviceability Features

- Dual colored power LED on front of computer to indicate either normal or fault condition
- Diagnostic LED Explanation Table:
 - Power LED will blink red 2 to 5 times, then blink white 2 or more times, then repeat (with beep tones for each blink initially):
 - 2 red + 2 white User must provide file for BIOS recovery (USB storage typically)
 - 2 red + 3 white User must enter a key sequence to proceed with recovery by policy
 - 2 red + 4 white BIOS recovery is in progress
 - 3 red + 2 white Memory could not be initialized
 - 3 red + 3 white Graphics adaptor could not be found
 - 3 red + 4 white Power supply failure / not connected
 - 3 red + 5 white Processor not installed
 - 3 red + 6 white Current processor does not support an enabled feature
 - 4 red + 2 white Processor has exceeded its temperature threshold / system thermal shutdown
 - 4 red + 3 white System internal temperature has exceeded its threshold
 - 5 red + 2 white System controller firmware is not valid
 - 5 red + 3 white System controller detected BIOS is not executing
 - 5 red + 4 white BIOS could not complete initialization / PCA failure
 - 5 red + 5 white System controller rebooted the system after a health or recovery timer triggered
- HP PC Hardware Diagnostics UEFI:
 - This utility enables hardware level testing outside the operating system on many components. The diagnostics can be invoked by pressing F2 at POST, and is available as a download from HP Support
- System/Emergency ROM
- Flash ROM
- CMOS Battery Holder for easy replacement
- Flash Recovery with Video Configuration Record Software5
- 5 Aux Power LED on System PCA
- Processor ZIF Socket for easy Upgrade
- Over-Temp Warning on Screen (Requires IM Agents)
- Clear Password Jumper
- DIMM Connectors for easy Upgrade
- Clear CMOS Button
- NIC LEDs (integrated) (Green & Amber)
- Dual Color Power and HD LED To Indicate Normal Operations and Fault Conditions
- Color coordinated cables and connectors
- Tool-less Hood Removal
- Front power switch
- System memory can be upgraded without removing the system board or any internal components
- Tool-less, CD & Diskette Removal (For MT, SFF, and DM only)
- Green Pull Tabs, and Quick Release Latches for easy Identification



Miscellaneous Features

Additional Features	Description
Tower Orientation	Product can be oriented as either a desktop (horizontal) or a tower (vertical) for MT, SFF, and DM only
Boot Sectors Protection	MBR and GPT sectors of the hard drive are critical to booting the operating system. By saving the MBR or GPT data (depending on the how the OS was installed), the BIOS will be able to monitor for changes and allow the user to override them with the backup copy at boot-up.
Drive Protection System	DPS Access through F10 Setup during Boot
	A diagnostic hard drive self- test. It scans critical physical components and every sector of the hard drive for physical faults and then reports any faults to the user
	Running independently of the operating system, it can be accessed through a Windows- based diagnostics utility or through the computer's setup procedure. It produces an evaluation on whether the hard drive is the source of the problem and needs to be replaced
	The system expands on the Self-Monitoring, Analysis, and Reporting Technology (SMART), a continuously running systems diagnostic that alerts the user to certain types of failures
SMART Technology (Self-Monitoring, Analysis and Reporting Technology)	Allows hard drives to monitor their own health and to raise flags if imminent failures were predicted
SMART I - Drive Failure Prediction	Predicts failures before they occur. Tracks fault prediction and failure indication parameters such as re-allocated sector count, spin retry count, calibration retry count
SMART II - Off-Line Data Collection	By avoiding actual hard drive failures, SMART hard drives act as "insurance" against unplanned user downtime and potential data loss from hard drive failure
SMART III - Off-Line Read Scanning with Defect Reallocation	IOEDC: I/O Error Detection Circuitry
SMART IV - End-to-End CRC for hard drives	Detects errors in Read/Write buffers on HDD cache RAM



After Market Options

AFTER MARKET OPTIONS

Graphics Solutions	<u>DM</u>	<u>SFF</u>	<u>MT</u>	<u>AiO</u>	<u>Part Number</u>
AMD Radeon RX 550X 4GB 4DP Display Card		X			5LH79AA
AMD Radeon R7 430 2GB 2DP Card		X	X		3MQ82AA
AMD Radeon R7 430 2GB DP+VGA Card		X	X		5JW81AA
NVIDIA® GeForce® GT 730 2GB DP DVI Card		X	X		Z9H51AA
HP DisplayPort™ To HDMI True 4k Adapter	Х	X	X	X	2JA63AA
HP DVI Cable Kit	Х	X	X	X	DC198A
HP HDMI Standard Cable Kit	Х	X	X	X	T6F94AA
HP DisplayPort™ Cable Kit	Х	X	X	X	VN567AA
HP DisplayPort™ To VGA Adapter	Х	X	X	X	AS615AA
HP DisplayPort™ To DVI-D Adapter	Х	X	X	X	FH973AA

Desktop Mini Accessories	<u>DM</u>	<u>SFF</u>	<u>MT</u>	<u>AiO</u>	<u>Part Number</u>
HP Desktop Mini G3 Port Cover Kit	Х				1ZE52AA
HP G4 Mini 2.5-inch SATA Drive Bay Kit	Х				3TK91AA
HP Desktop Mini LockBox V2	Х				3EJ57AA
HP Desktop Mini DVD-Writer ODD Expansion Module	V (Either one)				K9Q83AA
HP Desktop Mini I/O Expansion Module	X (Either one)				K9Q84AA
HP Desktop Mini Security/Dual VESA Sleeve v2	Х				2JA32AA
HP Desktop Mini Security/Dual VESA Sleeve v2 With Power Supply Holder	х				7DB36AA
HP B300 PC Mounting Bracket with Power Supply Holder	х				7DB37AA
HP Desktop Mini Vertical Chassis Stand	Х	-			G1K23AA
HP DM Power Supply Holder Kit v2	Х				7DB38AA

Data Storage Drives	<u>DM</u>	<u>SFF</u>	<u>MT</u>	<u>AiO</u>	<u>Part Number</u>
HP 256GB SATA TLC Non-SED Solid State Drive	Х	X	X	X	P1N68AA
HP PCIe NVME TLC 256GB SSD M.2 Drive	Х	X	Х	X	1CA51AA
HP PCIe NVME TLC 512GB SSD M.2 Drive	Х	X	X	X	X8U75AA
HP PCIe NVME TLC 512GB SSD PCIe Drive		X	X		Z4L70AA
HP 500GB 7200PRM SATA 6.0Gb/s 3.5" Hard Drive		X	Х		QK554AA
HP 1TB 7200rpm SATA 6Gb/s 3.5" Hard Drive		X	X		QK555AA
HP 9.5mm Slim Removable SATA 500GB		X	Х		T7G14AA
HP 9.5mm G3 8/6/4 SFF G4 400 SFF/MT DVD Writer		Х	Х		1CA53AA

After Market Options

Input Devices	<u>DM</u>	<u>SFF</u>	<u>MT</u>	<u>AiO</u>	<u>Part Number</u>
HP USB Grey SmartCard CCID Keyboard (EMEA Only)		X	Х		J7H70AA
HP USB Antimicrobial Business Slim Keyboard and Mouse (China Only)		Х	X	Х	Z9H50AA
HP USB Business Slim CCID SmartCard Keyboard	Х	X	Х	X	Z9H48AA
HP USB Business Slim (Grey) Keyboard (EMEA Only)	Х	X	Х	X	Z9H49AA
HP USB Business Slim Keyboard	Х	X	Х	X	N3R87AA
HP USB Business Slim Keyboard and Mouse and Mousepad		Х	х	х	T4E63AA
HP USB Collaboration Keyboard		X	Х		Z9N38AA
HP USB Conferencing Keyboard	X	Х	Х	X	K8P74AA
HP USB Keyboard		X	Х	X	QY776AA
HP USB Keyboard and Mouse Healthcare Edition	X	X	Х	X	1VD81AA
HP USB Premium Keyboard		Х	Х	X	Z9N40AA
HP USB PS/2 Washable Keyboard & Mouse	X	X	Х	X	BU207AA
HP Wireless Business Slim Keyboard and Mouse	Х	X	Х	X	N3R88AA
HP Wireless Collaboration Keyboard		X	Х		Z9N39AA
HP Wireless Premium Keyboard				X	Z9N41AA
HP PS/2 Business Slim Keyboard		X	Х		N3R86AA
HP USB Grey v2 Mouse (EMEA only)	X	X	Х	X	Z9H74AA
HP USB Premium Mouse				X	1JR32AA
HP PS/2 Mouse		X	Х		QY775AA
HP USB 1000dpi Laser Mouse	X	X	Х	X	QY778AA
HP USB Hardened Mouse	X	X	Х	X	P1N77AA
HP USB Mouse	X	X	X	X	QY777AA

Intel® Optane Memory	<u>DM</u>	<u>SFF</u>	<u>MT</u>	<u>AiO</u>	<u>Part Number</u>
Intel® Optane Memory 16GB (Cache)	Х	X	X	Х	1WV97AA

System Memory	<u>DM</u>	<u>SFF</u>	<u>MT</u>	<u>AiO</u>	<u>Part Number</u>
HP 4GB DDR4-2666 DIMM		Х	X		3TK85AA
HP 8GB DDR4-2666 DIMM		Х	X		3TK87AA
HP 16GB DDR4-2666 DIMM		Х	X		3TK83AA
HP 4GB DDR4-2666 SODIMM	X			X	3TK86AA
HP 8GB DDR4-2666 SODIMM	X			X	3TK88AA
HP 16GB DDR4-2666 SODIMM	X			X	3TK84AA

After Market Options

Multimedia Devices	<u>DM</u>	<u>SFF</u>	<u>MT</u>	<u>AiO</u>	<u>Part Number</u>
HP Business Headset v2	Х	X	X	Х	T4E61AA
HP USB Business Speakers v2	Х	X	X		N3R89AA
HP S101 Speaker Bar	Х	X	X		5UU40AA

Communication Devices	<u>DM</u>	<u>SFF</u>	<u>MT</u>	<u>AiO</u>	<u>Part Number</u>
Intel® Ethernet I210-T1 GbE NIC		X	X		E0X95AA
Realtek 8822BE 802.11ac PCIe x1 Card		Х	Х		3TK90AA

Security Devices	<u>DM</u>	<u>SFF</u>	<u>MT</u>	<u>AiO</u>	<u>Part Number</u>
HP Business PC Security Lock v3 Kit		Х	X		3XJ17AA
HP Dual Head Keyed Cable Lock	Х	Х	X		T1A64AA
HP Keyed Cable Lock 10mm	Х	Х	X	X	T1A62AA
HP Master Keyed Cable Lock 10mm	Х	X	X	Х	T1A63AA

Stands and Accessories	<u>DM</u>	<u>SFF</u>	<u>MT</u>	<u>AiO</u>	<u>Part Number</u>
HP B300 PC Mounting Bracket	X				2DW53AA
HP B500 PC Mounting Bracket	X				2DW52AA
HP Quick Release Bracket 2	X			Х	6KD15AA
HP Single Monitor Arm	Х			Х	BT861AA
HP ProOne 600/400 G4 VESA Plate				Х	4CX33AA
HP ProOne G4 Height Adjustable Stand				X	4CX34AA

I/O Devices	<u>DM</u>	<u>SFF</u>	<u>MT</u>	<u>AiO</u>	<u>Part Number</u>
HP DisplayPort™ Port Flex IO	Х	X	X		3TK72AA
HP HDMI Port Flex IO (400/600/800)	X	X	X		3TK74AA
HP Type-C USB 3.1 Gen2 Port Flex IO	X	X	X		3TK78AA
HP Type-C USB 3.1 Gen2 Port Flex IO with 100W PD	X				6VF54AA
HP VGA Port Flex IO	X	X	X		3TK80AA
HP Serial Port Flex IO	Х	X	X		3TK76AA
HP Internal Serial Port (400)			X		3TK81AA
HP PCIe x1 Parallel Port Card		X	X		N1M40AA
HP 800/600/400 G3 Serial/ PS/2 Adapter		Х	X		1VD82AA

NOTE: For more detail on HP I/O Devices please refer to the HP FLEX IO Option Cards QuickSpecs. URL is: http://h20195.www2.hp.com/v2/GetDocument.aspx?docname=c06042607

© Copyright 2020 HP Development Company, L.P. All rights reserved.

The information contained herein is subject to change without notice. The only warranties for HP products are set forth in the express limited warranty statements accompanying such products. Nothing herein should be construed as constituting an additional warranty. HP shall not be liable for technical or editorial errors or omissions contained herein. Microsoft and Windows are registered trademarks or trademarks of Microsoft Corporation in the U.S. and/or other countries. Intel, Celeron, Core, Pentium are registered trademarks or trademarks of Intel Corporation in the U.S. and/or other countries. Bluetooth® is a trademark of its proprietor, used by HP, Inc. under license. USB Type-C™ and USB-C™ are trademarks of USB Implementers Forum. NVIDIA, GeForce and NVS are trademarks and/or registered trademarks of NVIDIA Corporation in the U.S. and other countries. AMD and Radeon are trademarks of Advanced Micro Devices, Inc. ENERGY STAR is a registered trademark owned by the U.S. Environmental Protection Agency. DisplayPort™ and the DisplayPort™ logo are trademarks owned by the Video Electronics Standards Association (VESA®) in the United States and other countries.



Change Log

Date	Version History	Action	Description of Change
July 11, 2019	From v1 to v2	Update	Environmental tables for DM/SFF/AiO (20") updated
July 17, 2019	From v2 to v3	Update	Processors alignment corrected
July 30, 2019	From v3 to v4	Update	Trusted Platform Module reference updated @ security section
August 16, 2019	From v4 to v5	Update	Cable lock slot updated to Standard cable lock slot @call outs NOTE added to AMO @ I/O Devices section
August 19, 2019	From v5 to v6	Update	Bays specs, and references updated Disclaimer added to SFF call outs back image
August 27, 2019	From v6 to v7	Update	HP Internal Serial Port (400) removed from SFF @ AMO section
September 4, 2019	From v7 to v8	Update	Intel® Core™ i5-8500T added to DM
September 9, 2019	From v8 to v9	Update	Radeon 530 updated to Radeon 535 @ Graphics.
November 5, 2019	From v9 to v10	Update	EPEAT references updated / Power Factor table added to Power Supply / 256 GB M.2 2280 PCIe NVMe SSD added to Storage
November 20, 2019	From v10 to v11	Update	HP S101 speaker added to AMO and AMD Radeon 520 1GB DP/VGA added to Graphics
November 26, 2019	From v11 to v12	Update	AMD Radeon RX 550X 4GB 4DP Display Card set for SFF only in AMO section
November 27, 2019	From v12 to v13	Update	1TB M.2 2280 PCIe NVMe Three Layer Cell SSD set for SFF and MT
February 19, 2020	From v13 to v14	Update	DriveLock note and disclaimer added
March 3, 2020	From v14 to v15	Update	Core i5-9400, Core i5-9400T, Core i5-8400 and Core i5-8400T processors added.
March 5, 2020	From v15 to v16	Update	Hard drive removed. Tool-less do not included in this platform in Serviceability Features section
April 14, 2020	From v16 to v17	Update	Chassis dimensions format corrected
April 16, 2020	From v17 to v18	Update	Bullet added to At a glance section

